Breaking and Fixing Virtual Channels: Domino Attack and Donner

Lukas Aumayr TU Wien lukas.aumayr@tuwien.ac.at Pedro Moreno-Sanchez IMDEA Software Institute pedro.moreno@imdea.org Aniket Kate Purdue University / Supra aniket@purdue.edu Matteo Maffei Christian Doppler Laboratory Blockchain Technologies for the Internet of Things / TU Wien matteo.maffei@tuwien.ac.at

Abstract—Payment channel networks (PCNs) mitigate the scalability issues of current decentralized cryptocurrencies. They allow for arbitrarily many payments between users connected through a path of intermediate payment channels, while requiring interacting with the blockchain only to open and close the channels. Unfortunately, PCNs are (i) tailored to payments, excluding more complex smart contract functionalities, such as the oracleenabling Discreet Log Contracts and (ii) their need for active participation from intermediaries may make payments unreliable, slower, expensive, and privacy-invasive. Virtual channels are among the most promising techniques to mitigate these issues, allowing two endpoints of a path to create a direct channel over the intermediaries without any interaction with the blockchain. After such a virtual channel is constructed, (i) the endpoints can use this direct channel for applications other than payments and (ii) the intermediaries are no longer involved in updates.

In this work, we first introduce the Domino attack, a new DoS/griefing style attack that leverages virtual channels to destruct the PCN itself and is inherent to the design adopted by the existing Bitcoin-compatible virtual channels. We then demonstrate its severity by a quantitative analysis on a snapshot of the Lightning Network (LN), the most widely deployed PCN at present. We finally discuss other serious drawbacks of existing virtual channel designs, such as the support for only a single intermediary, a latency and blockchain overhead linear in the path length, or a non-constant storage overhead per user.

We then present Donner, the first virtual channel construction that overcomes the shortcomings above, by relying on a novel design paradigm. We formally define and prove security and privacy properties in the Universal Composability framework. Our evaluation shows that Donner is efficient, reduces the onchain number of transactions for disputes from linear in the path length to a single one, which is the key to prevent Domino attacks, and reduces the storage overhead from logarithmic in the path length to constant. Donner is Bitcoin-compatible and can be easily integrated in the LN.

I. INTRODUCTION

Payment channels (PCs) have emerged as one of the most promising solutions to the limited transaction throughput of permissionless blockchains, with the Lightning Network [34] being the most popular realization thereof in Bitcoin. A PC requiring to commit only two transactions to the ledger: one to open and another to close the channel. Aside from payments, several applications proposed so far benefit from the scalability gains of 2-party PCs [11], [12], [18]. Recent work [8] has further shown how to lift any operation supported by the underlying blockchain to the off-chain setting, thereby further expanding the class of supported off-chain applications.

Creating PCs between all pairs of users (i.e., a clique) is

enables arbitrarily many payments between two users while

Creating PCs between all pairs of users (i.e., a clique) is economically infeasible, as users must lock coins for each PC and funding occurs on-chain. On-demand creation of PCs with any potential partner is also infeasible due to the need for on-chain transactions for opening and closing each channel, which results in on-chain fees, long confirmation times (around 1h in Bitcoin) and again impacts the blockchain throughput. As a result, single PCs are instead linked together to form PCNs, using paths of PCs to connect two users instead of opening a PC between them. The interactions of PCN users can be classified into synchronization protocols and virtual channels.

Synchronization protocols. Synchronization protocols [9], [22], [30]-[32], [34] allow a sender to pay a receiver when they are connected by a path of PCs, atomically updating the balance of all PCs along the path. Although some of these synchronization protocols are deployed in practice (e.g., for multi-hop payments in the Lightning Network), there are several drawbacks: (i, online assumption) they require users in the path to be online; (ii, reliability) each intermediate user must participate, making the payment less reliable; (iii, cost) each intermediate charges a fee per synchronization round; (iv, latency) the latency of the application increases along with the number of intermediaries (e.g., in the Lightning Network up to one-day latency per channel); (v, privacy) intermediaries are aware of every single operation; and (vi, efficiency) they can handle only a limited number of simultaneous payments (e.g., 483 in the Lightning Network) [4]. Finally, and perhaps more importantly, current synchronization protocols are tailored to payments. Supporting 2-party applications (as the ones mentioned before) would require thus to come up with a synchronization protocol for each application. Apart from being a burden, it is not trivial to design such protocols tailored to applications beyond payments, as exemplified by the recent quest in the Bitcoin community about the realization of Discreet Log Contracts across multiple hops [17].

Virtual channels. Virtual channels (VC) [7], [19]–[21], [25], [28], [33] allow two users connected by a path of PCs to establish a direct connection, bypassing intermediaries. Intuitively, a

VC is akin to a PC, but instead of being opened by an on-chain transaction, it is opened off-chain using funds from the path of PCs. Therefore, the opening phase involves all intermediaries, besides the endpoints. Once established, however, updates can proceed without the involvement of any intermediaries. In this manner, VCs overcome the aforementioned drawbacks of synchronization protocols: (i) intermediaries are no longer required to be online; (ii) the reliability of the channel does not depend on intermediaries; (iii) intermediaries do not charge a fee for each usage of the channel (perhaps only once to create and close the VC); (iv) the latency does not depend on intermediaries; (v) intermediaries do not learn each single VC update; (vi) a PC can host several VCs, each of which can be used to dispense up to 483 payments or potentially more VCs, bypassing the limitation on the number of payments in PCNs.

Since VCs can be used just as PCs, they constitute the most promising solution to perform repeated transactions as well as applications different from payments (e.g., [11], [12], [18]) between any pair of users connected by a path of PCs. In fact, applications built on top of PCs can be smoothly lifted to VCs, which constitutes a crucial improvement over synchronization protocols. For instance, VCs support Discreet Log Contracts [18], an application that has received increased attention lately and that intuitively allows for bets based on attestations from an oracle on real-world events. As compared to PCs, VCs offer the same advantages while requiring no on-chain transaction for their setup, thereby dispensing from the associated blockchain delays, on-chain fees, and on-chain footprints. This makes it possible to keep VCs short-lived, to frequently close, open, or extend them based on current needs. For a more detailed discussion see Appendix A.

VC constructions are difficult to design, since the balance of honest parties needs to be ensured even in the presence of malicious, and possibly colluding intermediaries/endpoints. The first constructions have been proposed for blockchains supporting Turing-complete scripting languages based on the account model, like Ethereum [19]-[21]. In such blockchains, VC constructions are somewhat easier to design: For instance, stateful smart contracts can resolve conflicts on the current state of VCs by associating a different version number to each state update and, in case of conflict, by selecting the highest number as the valid state. Indeed, Ethereum-based constructions are based on this idea and do not suffer from the Domino attack presented in this paper. Unfortunately, this reliance on Turing-complete scripting languages makes these constructions incompatible with many of the cryptocurrencies available today, including Bitcoin itself.

It is not only of practically relevant, but also theoretically interesting to investigate what is the minimum scripting functionalities necessary to design secure VCs. Therefore, a bit later VC constructions have been proposed also for blockchains with a less expressive scripting language and based on the Unspent Transaction Output (UTXO) model (i.e., Bitcoincompatible) [7], [25], [28]. Throughout the rest of this paper, we investigate VCs built on these blockchains if not specified otherwise. All of these VC constructions share one common design pattern: The VC is funded from all underlying PCs. We refer to this design pattern as *rooted VCs* and illustrate

TABLE I: Comparison to other multi-hop VC protocols.

	LVPC [25]	Elmo [28]	Donner
Scripting requirements	Bitcoin	Bitcoin +	Bitcoin
		ANYPREVOUT	
Multi-hop	✓	✓	1
Secure against Domino attack	X	X	1
Path privacy	X	X	yes
Time-based fee model	✓	X	1
Unlimited lifetime	X	✓	1
Storage Overhead per party	$\Theta(n)^*$	$\Theta(n^3)$	$\Theta(1)$
Off-chain closing	✓	X	1
Offload: txs on-chain	$\Theta(n)$	$\Theta(n)$	1
Offload: time delay	$\Theta(n)^*$	$\Theta(n)^*$	1
		1 1 0/1	' / \\

* by synchronizing all channels, this time can be only $\Theta(\log(n))$.

it on a high level in Figure 1(a.1). Because VCs are, unlike PCs, not funded on-chain, they rely on an operation called *offloading*, which transforms a VC to a PC. This is important for honest users so they can enforce their balance in case the other user misbehaves: first transforming the VC to a PC by putting the VC funding on-chain, and second using the means provided by the PC to enforce their balance. Rooted designs enable both endpoints to offload the VC, but because they are funded by all underlying PCs, every underlying PC has to be closed on-chain (see Figure 1(a.2)).

Conceptual advancements in this work. We show that rooted VCs are by design prone to severe drawbacks including the Domino attack (see Section III), a new DoS/griefing style attack in which (i) a malicious intermediary of a VC or (ii) an attacker establishing a VC with itself over a number of honest PCs can close the whole path of underlying PCs and bring them on-chain. Not only are all existing Bitcoincompatible VC constructions affected by this attack, in fact the ideal functionalities against which they are proven secure do permit this attack, but also this attack is so severe that it can potentially shut down the underlying PCN, as we show in Section III-C. As a result, we argue that none of the existing Bitcoin-compatible VC constructions should be deployed in practice. Furthermore, the rooted design allows adversaries to learn the identity of participants other than their direct neighbors, thereby breaking what we call path privacy (see Section III-D). Given these security and privacy shortcomings, we introduce a paradigm shift towards the design of non-rooted VCs, based on two fundamental ingredients.

First, instead of being rooted, the VC is funded independently from the underlying PCs, by one of the VC endpoints. The underlying PCs are used to lock up some funds (or collateral) that are paid to the honest VC endpoint if the other VC endpoint misbehaves. We illustrate this concept on a high level in Figure 1(b.1). In contrast to rooted designs, VCs can be offloaded without having to close the underlying PCs, which is the key to prevent Domino attacks. Since the VC is only funded by one endpoint, only this funding endpoint has the means of transforming the VC to a PC (offload). Subsequently, the other one cannot get their money via offloading in case of misbehavior. This issue is solved by compensating the non-funding endpoint in case the funding endpoint has not transformed the VC to a PC within a channel lifetime T, see Figure 1(b.2) and (b.3).

This lifetime T is the second crucial aspect where we depart from the state of the art. Current solutions provide unlimited lifetime without guaranteeing however that the VC

¹VCs expose all the functionalities of a PC and can be used interchangeably as a building block for off-chain applications, see Section V.

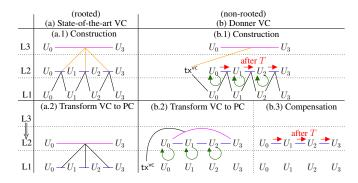


Fig. 1: Conceptual comparison of (a) state-of-the-art VCs (rooted) and (b) our protocol (non-rooted) on layers L1 (blockchain), L2 (PCs) and L3 (VCs). Note that the VC in (a.1) is funded by all the underlying channels In (b.1), the VC is funded only by U_0 , indirectly via a transaction $\mathsf{tx}^{\mathsf{vc}}$. Additionally, in (b.1), a payment is set up from U_0 to U_3 , whose outcome depends on whether the VC is offloaded. Offloading, i.e., the act of forcefully transforming a VC (L3) to a PC (L2) in (a.2), requires that all the underlying PCs (L2) are put on-chain (L1). In (b.2), offloading the VC keeps the PCs open, posting only $\mathsf{tx}^{\mathsf{vc}}$ on-chain (L1). Since offloading enables U_3 to receive their funds, the payment is refunded then. However, since in (b), only U_0 can offload, U_3 is compensated (b.3) after a timeout T via a payment that is executed iff U_0 has not offloaded the VC (i.e., (b.2) did not happen).

will remain open, as an intermediary node could initiate the offloading. Instead, our design ensures that the VC is open until time T, which can be repeatedly prolonged if all involved parties agree. This allows intermediaries to charge fees based on the lifetime of the VC, which corresponds to the time they have to lock up their funds, something that is not possible in current VC solutions with unlimited lifetime [28]. The improvements over existing Bitcoin-compatible multi-hop VC constructions are summarized in Table I. We compare with single-hop constructions and with those relying on Turing-complete smart contracts in Table V in Appendix B.

Our contributions can be summarized as follows:

- We introduce the Domino attack, which allows the adversary to close arbitrarily many PCs of honest users, thereby destructing the underlying PCN. We argue that any rooted construction, in particular, all existing Bitcoin-compatible VC constructions are prone to this attack. We show the severity of this attack in a quantitative analysis; given current BTC transaction fees, it suffices for an attacker to spend 1 BTC to close every channel in the current LN. Even though VC protocols are not yet used in practice, we find it crucial to show this attack before any construction gets implemented, offering instead a secure alternative.
- We present Donner, a new VC protocol that departs from the rooted paradigm by funding the VC from outside of the underlying PC path. In addition to being secure against the Domino attack, it significantly improves in terms of efficiency and interoperability over state-of-theart VC protocols (see Table I).
- We introduce the notion of *synchronized modification*, a novel subroutine allowing parties to atomically change the

- value or timeout of a synchronization protocol, a contribution of independent interest. Synchronized modification, non-rooted funding, and the *pay-or-revoke* paradigm [9] are the core building blocks of Donner.
- We conduct a formal security and privacy analysis of Donner in the Universal Composability framework.
- We conduct experimental evaluations to quantify the severity of the Domino attack and demonstrate that Donner requires significantly fewer transactions than stateof-the-art VCs; Donner decreases the on-chain costs for offloading VCs from linear in the path length to a single one and the storage overhead per PC from linear or logarithmic in LVPC [25] (depending on how the VC is constructed) or cubic in Elmo [28] to constant.

II. BACKGROUND AND NOTATION

A. UTXO based blockchains

We adopt the notation for UTXO-based blockchains from [8], which we shortly review next. In UTXO-based blockchains, the units of currency, i.e., the *coins*, exist in *outputs* of transactions. We define such an output as a tuple $\theta := (\cosh, \phi)$; θ .cash contains the amount of coins stored in this output and $\theta.\phi$ defines the condition under which the coins can be spent. The latter is done by encoding such a condition in the scripting language of the underlying blockchain. This can range from simple ownership, specifying which public key can spend the output, to more complex conditions (e.g., timelocks, multi-signatures, or logical boolean functions).

Coins can be spent with transactions, resulting in the change of ownership of the coins. A transaction maps a list of outputs to a list of new outputs. For better readability, we denote the former outputs as transaction inputs. Formally, we define a transaction body as a tuple tx := (id, input, output). The identifier $tx.id \in \{0,1\}^*$ is assigned as the hash of the other attributes, $tx.id := \mathcal{H}(tx.input, tx.output)$. We model ${\cal H}$ as a random oracle. The attribute tx.input is a nonempty list of the identifiers of the transaction's inputs and tx.output := $(\theta_1, ..., \theta_n)$ a non-empty list of new outputs. To prove that the spending conditions of the inputs are known, we introduce full transactions, which contain in addition to the transaction body also a witness list. We define a full transaction $\overline{\mathsf{tx}} := (\mathsf{id}, \mathsf{input}, \mathsf{output}, \mathsf{witness})$ or for convenience also $\overline{\mathsf{tx}} := (\mathsf{tx}, \mathsf{witness})$. Valid transactions can be recorded on the public ledger \mathcal{L} called blockchain, with a delay of Δ . A transaction is valid if and only if (i) all its inputs exist and are not spent by other transaction on \mathcal{L} ; (ii) it provides a valid witness for the spending condition ϕ of every input; and (iii) the sum of coins in the outputs is equal (or smaller) than the sum of coins in the inputs.

There are several conditions under which coins can be spent. Usually they consist of a signature that verifies w.r.t. one or more public keys, which we denote as OneSig(pk) or $MultiSig(pk_1, pk_2, ...)$. Additional conditions could be any script supported by the scripting language of the underlying blockchain, but in this paper we only use relative and absolute time-locks. For the former, we write RelTime(t) or simply +t, which signifies that the output can be spent only if at least t rounds have passed since the transaction holding this output was accepted on \mathcal{L} . Similarly, we write AbsTime(t)

or simply $\geq t$ for absolute time-locks, which means that the transaction can be spent only if the blockchain is at least t blocks long. A condition can be a disjunction of subconditions $\phi = \phi_1 \vee ... \vee \phi_n$. A conjunction of subconditions is simply written as $\phi = \phi_1 \wedge ... \wedge \phi_n$.

To visualize how transactions are used in a protocol, we use transaction charts. The charts are to be read from left to right. Rounded rectangles represent transactions, with incoming arrows being their inputs. The boxes within the transactions are the outputs and the value in them represents the amount of output coins. Outgoing arrows show how outputs can be spent. Transactions that are on-chain have a double border (see, e.g., Figure 12 in Appendix D.1).

B. Payment channels

Two users can utilize a payment channel (PC) in order to perform arbitrarily many payments, while putting only two transactions on the ledger. On a high level, there are three operations in a PC operation: *open*, *update* and *close*. First, to open a channel, both users have to lock up some money in a shared output (i.e., an output that is spendable if both users give their signature) in a transaction called the *funding transaction* or tx^f. From this output, they can create new transactions called *state* or tx^s which assign each of them a balance. Once the funding transaction is on the ledger, the users can exchange arbitrarily many new states (balance updates) in an off-chain manner, thereby realizing the update phase of the channel. Once they are done, they can close the channel by posting the final state to the ledger.

In this work, we use PCs in a black-box manner and refer the reader to [8], [30], [31] for more details. We abstract away from the implementation details and instead model the state of the channel as the outputs contained in a transaction tx^s, which is kept off-chain. For simplicity, we assume that this is the only state that the users can publish and abstract away from how the dishonest behavior is handled. In practice, it is possible that a dishonest user publishes a stale state of the channel and current constructions come with a way to handle this case (e.g., through a punishment mechanism that compensates the honest user [8]). We illustrate this abstraction in Figure 2.

C. Payment channel networks

A payment-channel network (PCN) [30] is a graph where the nodes represent the users and the edges represent the PCs. The Lightning Network [34] is the state of the art in both PCs and PCNs for Bitcoin, and the largest PCN in terms of coins locked within its channel fundings, currently having around 81k channels, 19k active nodes and a total capacity of 3k BTC (around 130M USD).

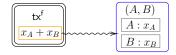


Fig. 2: We abstract PCs using a squiggly line to hide details that are not needed in this work. $P:x_P$ indicates that user P owns x_P coins in the state $\mathsf{tx^s}$, written as (A,B). The box containing $x_A + x_B$ indicates the shared output of A and B.

In a PCN, any two users connected by a path of channels can perform what is called a *multi-hop payment* (MHP). Assume that there is a sender U_0 who wants to pay α coins to a receiver U_n , but they do not have a direct channel. Instead, they are connected by a path of channels going through intermediaries $\{U_i\}_{i\in[1,n-1]}$, such that any pair of neighbors U_j and U_{j+1} have a channel $\overline{\gamma_j}$, for $j\in[0,n-1]$. A mechanism synchronizing all channels on the path is required for a payment, such that each channel is updated to represent the fact that α coins moved from left to right. We give an example in Figure 13 in Appendix D.2.

D. Blitz

There exist many different MHP protocols that synchronize the updates of channels. In particular, the *Blitz* [9] protocol is useful for this work. In Blitz, the PC updates are dependent on a transaction called tx^{er}, which acts as a global event. The PCs are synchronized in the following way: If tx^{er} is posted onchain, the updates are reverted, otherwise, they are successful. In other words, the sender sets up a MHP conditioned on a "refund enabling" transaction tx^{er} in a way that the refund can be triggered, if anything goes wrong. If all channels participated honestly, the sender does not post tx^{er} and the MHP goes through (see Figure 3). In a bit more detail, Blitz consists of four operations:

- 1) Setup. The sender U_0 creates a synchronization transaction $\operatorname{tx^{er}}$ as depicted in Figure 3b, which has an output θ_{ϵ_i} holding ϵ coins for each user except the receiver U_n . The value ϵ is set to the smallest possible value that the underlying blockchain allows (ideally zero); these outputs are merely to enable other transactions.
- 2) Open. Each channel sequentially, from sender to receiver, sets up a payment whose success or refund is conditioned on a time T or transaction tx^er , as conceptualized in Figure 3a and shown in detail in Figure 3c. In a nutshell, two users U_i, U_{i+1} update their channel γ_i to a state where the amount to be paid α (more precisely α_i which encodes a per-hop fee) coming from U_i can be spent as follows: Either by U_{i+1} using tx_i^p after time T or by U_i using tx_i^r if tx^er is posted on-chain. Since each tx_i^r uses the corresponding output θ_{ϵ_i} of tx^er , the UTXO model ensures that tx_i^r can only be posted if tx^er has been posted before.
- 3) *Finalize*. After the receiver has successfully set up the payment, she sends back a confirmation to the sender containing tx^{er}. If the sender receives a confirmation containing the tx^{er} she created in the *setup* phase within some time, she goes idle. Otherwise, she posts tx^{er}, initiating the refunds (see *respond*).
- 4) Respond. Every user U_i monitors the blockchain if tx^er appears. In case it appears before T, the user will publish the refund transaction tx_i^r for her channel γ_i . If the two users in γ_i collaborate, both updates and refunds can always be performed off-chain.

In this work, we utilize a slightly modified version of Blitz as a building block. We mark the modification in green in Figure 3b and describe it in Section V-C.

E. State-of-the-art virtual channels

A virtual channel (VC) allows two users to establish a direct channel, without putting any transaction on-chain.

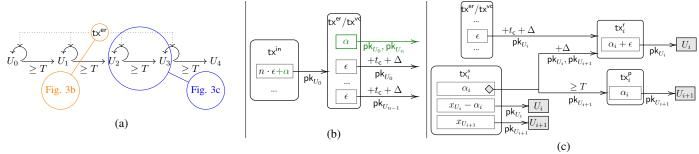


Fig. 3: (3a) Illustration of the Blitz synchronization protocol; (3b) Off-chain synchronization transaction spending from an output under U_0 's control and linking to the collateral in each channel. (i) Without the green part: tx^{er} in Blitz. (ii) With the green part: tx^{vc} used for funding the VC in this work; (3c) Two-party contract used within each channel

Indeed, the fundamental difference between a PC and a VC is that in a VC, the funding transaction tx^f does not go onchain in the honest case. To still ensure that users do not lose their funds in case of dispute, this requires a new operation: In addition to the three operations *open*, *update* and *close* of PCs, we need the operation *offload*, which allows a user of the VC to put the funding transaction tx^f on-chain, transforming the VC into a PC in case of a dispute.

To understand how VCs work, let us look at an example following a state-of-the-art VC construction [25]. This example is depicted in Figure 4. Assume U_0 and U_2 want to construct a VC via U_1 , i.e., there exist PCs (U_0,U_1) and (U_1,U_2) , and they wish to build a VC (U_0,U_2) . To open a VC, the main idea is to take the desired VC capacity α and lock it in both channels, such that α coins come from U_0 and α coins from the intermediary U_1 . These $2 \cdot \alpha$ coins are used both for funding the VC and as collateral; these coins can be spent in the following, mutually exclusive ways:

- (i) by putting the funding transaction tx^f on-chain, which simultaneously funds the VC and refunds the intermediary its collateral α , or
- (ii) if both α coins are not spent by a chosen punishment time t_{pun} , U_0 and U_2 can each claim α coins, which is the maximal amount they could hold in the VC

Clearly, U_1 , who is part of both channels, is incentivized to

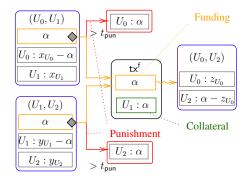


Fig. 4: Illustration of a VC construction over a single intermediary. The VC funding tx^f is rooted in the underlying channels is the only way for the intermediary to get its collateral back. tx^f and the the punishment are mutually exclusive.

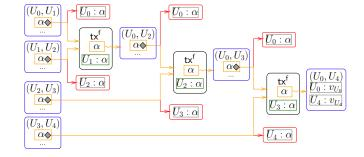


Fig. 5: Illustration of a rooted VC via multiple hops. The yellow lines indicate how the VC is rooted. All transactions connected to and to the left of tx^f need to be put on-chain in the case the rightmost VC is offloaded.

put tx^f on-chain, as this is the only way to get her collateral back. Simultaneously, the two end-users U_0 and U_2 , who are only part of one of the channels, are ensured that either tx^f goes on-chain, or else they receive the full α .

Putting tx^f on-chain is called *offloading* and is a safety mechanism to ensure that users can claim their rightful balance in case of a dispute. Offloading can be initiated by either U_0 or U_2 (by closing their respective channel and threatening to take the collateral if U_1 does not react), or by U_1 by simply closing both channels. We emphasize that the money of tx^f comes from both underlying channels, i.e., it can only exist on-chain, if both underlying channels have been put on-chain (closed). We call this design a *rooted* VC.

If there is no dispute, the transactions depicted in Figure 4 remain off-chain and the underlying channels (U_0,U_1) and (U_1,U_2) remain open. The *update* of the VC requires no interaction of the intermediaries, the end-users simply update the channel (U_0,U_2) as they would a PC. Finally, to *close* the VC, the final balance of the VC has to be mapped into the base channels so that in the end both VC endpoints receive the latest balance of the VC and the intermediaries do not lose coins. Note that with the exception of *offload*, which requires *at least* one on-chain transaction (i.e., the funding), all other operations require no on-chain transaction. This single-intermediary idea can be used to construct a tree-like structure over a path of arbitrary intermediaries to get VCs of arbitrary length. We show this concept in Figure 5.

III. THE DOMINO ATTACK

A. Reasons that lead to the attack

Observation 1: Balance security for VC endpoints. Independently of its inner workings, any VC construction must ensure that honest VC endpoints Alice and Bob can cash out the coins they hold in the VC (i.e., get their coins onchain). As discussed in Section II-E, VCs are akin to payment channels (PCs), with the difference of having their funding transaction off-chain. This means that both endpoints can no longer directly claim their latest balance as in a PC. Instead, the VC funding transaction first needs to be put on-chain through the operation offload, which can be initiated by the VC endpoints and in some existing VC protocols [28] even by the intermediaries.

Observation 2: VC funding transaction is rooted in all underlying base channels. We recall that to enable the offload operation, the VC funding takes as inputs (either directly or indirectly, via intermediate transactions) outputs of each of the underlying base channels. We denote such a VC as being rooted in the base channels.² At a first glance, this seems the most natural approach since it allows both endpoints to offload the VC and the intermediaries to unlock their collateral. However, a rooted funding implies that it can be posted onchain if and only if all underlying PCs are closed. This feature is the source of the Domino attack, as shown next.

B. Attack description

The *Domino attack* is essentially a DoS or griefing style attack. It follows directly from the two observations mentioned above and can proceed in the following phases: (i) an adversary controlling two nodes opens two PCs encasing a path of victim channels; (ii) the adversary opens a VC to herself via these victim paths; and (iii) she initiates the offloading of the VC.

The effect of this attack is to force the closure of every channel on this path, i.e., the two the attacker created and the channels on the victim path. Anyone not closing their channel risks losing their money. In stark contrast to payment protocols in PCNs such as Lightning or Blitz where closing one channel in the payment path still allows channels in the rest of the path to remain open, in current VC constructions there is no way that honest nodes can settle their channels honestly off-chain and keep them open. They are forced to close every channel, as the VC funding can only exist on-chain if all base channels are closed.

Example. Assume an attacker controlling nodes U_0 and U_4 who wants to perform a Domino attack on the victim path U_1 , U_2 and U_3 , see Figure 5. If not already opened, the attacker opens the channels (U_0, U_1) and (U_3, U_4) . Then, she constructs a VC between her own nodes U_0 and U_4 recursively, as, e.g., established in the LVPC protocol [25]. After the attacker is done with this step, the transaction structure among different users is as in Figure 5. The attacker can now unilaterally force the closure of all underlying channels, i.e., the PCs (U_0, U_1) , (U_1, U_2) , (U_2, U_3) and (U_3, U_4) as well as the intermediate VCs (U_0, U_2) , (U_0, U_3) and the offloading of (U_0, U_4) .

First, U_4 closes the PC (U_3,U_4) , which she can do on her own. In the rooted VC example of Figure 5 (e.g., this could be LVPC), the output in the state of (U_3,U_4) which is used to fund the VC (U_0,U_4) goes to U_4 , unless it is first consumed by the VC. This means that an honest U_3 will lose money in the channel (U_3,U_4) to U_4 by means of the punishment transaction on the bottom right in Figure 5 (dubbed Punish transaction in the LVPC protocol), unless she closes the channel (U_0,U_3) and claims its money by posting tx^f , i.e., the transaction funding the VC (i.e., offloading) (U_0,U_4) , dubbed Merge transaction in LVPC.

However, to post tx^f for (U_0, U_4) , U_3 first needs close (U_0, U_3) . U_3 initiates the offloading by first closing (U_2, U_3) . This triggers a similar response from U_2 , who is now at risk of losing the coins in (U_2, U_3) , unless she offloads (U_0, U_3) by putting the corresponding tx^f . But to do that, U_2 first needs to close (U_0, U_2) . This is done, finally, by closing (U_1, U_2) , which forces U_1 to close also (U_0, U_1) .

In the end, all channels are closed (as shown in Figure 9 in Appendix C). Let us clarify that by closing the underlying channels we mean that at least two transactions per channel have to be put on-chain, one for closing the channel and another one to spend the collateral locked for the VC. Due to the fact that LVPC first splits the channel into two subchannels before using one of them to fund the VC, closing the initial channel simultaneously spawns a new channel (i.e., the remaining subchannel) that has a capacity reduced by the amount put in the collateral funding the VC. The Domino attack works regardless of how the recursion was applied, as well as on Elmo [28]. In LVPC some (U_3 in the example above) and in Elmo all intermediaries can carry out this attack. The Domino attack can also be launched if the attacker controls only one of the endpoints, assuming the other one agrees to open a VC with her over the victim path. We remark that LVPC and Elmo are modelled in the UC framework, however, their ideal functionalities explicitly allow for the Domino attack.

C. Quantitative analysis of the Domino attack

To quantify the severity of the Domino attack, we perform the following simulation. We take a current (March 2022) snapshot of the Lightning Network (LN) [5]. In this snapshot, there are 83k channels, 20k nodes and 3284 BTC (around 150M USD) locked in channels (of the largest connected component). The nodes' connectivity varies in the LN. There are leaf nodes having only one open channel, and there are nodes with almost 3000 channels. Additionally, entities can control multiple nodes. The entities can be linked by their alias, as pointed out in [35], something we follow in this simulation as well.

Clearly, differently connected nodes can launch the Domino attack with more or less devastating effect. The better connected a node is, the more channels can be closed down. Note that for this attack, it does not matter how many coins are locked in the channels under control of the attacker and not even the number of nodes the attacker control, but instead the number of open channels and the kind of paths which exist to another node under the attacker's control; the source and destination may be the same node.

²By base channel we mean either a PC or a VC that was used for opening a VC, to capture the fact that VCs can be constructed recursively.

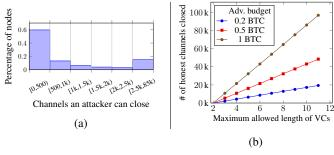


Fig. 6: Simulated effect of the Domino attack.

Analyzing existing nodes. To measure the damage that can be caused by existing nodes in the LN with two or more open channels, we do the following. Assuming each node, or more precisely, each alias, is performing the Domino attack. This means, using the open channels the attacker tries to close as many channels as possible. Computing the optimal set of VCs the attacker would need to open to maximize the channels is computationally expensive and out of the scope of this simulation. Instead, we settle for a simpler heuristic. The attacker computes the cycle basis for a root node controlled by the attacker, yielding paths starting and ending at one node under the attacker's control. The attacker chooses the longest one and proceeds to close the channels by performing the Domino attack. Now, on the new network with fewer channels, the attacker repeats these steps, until all of the attacker's channels are closed and they can do no further damage.

We count the channels an attacker can close with this approach for each alias. Each node can close 1284 channels on average, which amounts to around 1.5% of all channels in the LN. However, note that around 8% of all nodes can close no channels at all, while the most well-connected entity can close around 53k channels, which more than 60% of the LN. We visualize our results in Figure 6a, where for a given interval of how many channels an entity can close, we show the percentage of nodes that falls into this category. The source code and raw results of this simulation can be found at [6].

To make matters worse, an attacker can target specific channels with this. This allows the attacker to perform attacks similar to *Route Hijacking* [38], a DoS attack where an attacker strategically places a channel in a topologically important location and announces low fees. Subsequently, users will route their payments through the attacker's channel who can then drop the requests. In the worst case this can (temporarily) disconnect parts of the network from one another. In the Domino attack, an attacker can disconnect parts of the network directly, by closing all edges that connect the two subgraphs.

Analyzing newly placed nodes. In this second analysis, we let the attacker create new channels instead of assuming an existing node is corrupted. Clearly, without any restrictions, an attacker can do more damage than in the previous simulation, i.e., by opening the same (and more) channels as the the best performing node which had a bit less than 3000 channels. Taking a current average fee of 0.000031 BTC (1.27 USD) per transaction [2], this would cost an adversary around 0.186 BTC. In more detail, 0.093 BTC are needed for opening these channels and again 0.093 BTC for closing them after

establishing the according VC, triggering the Domino attack. Note that the latter amount is also needed if the channels are already there (in the previous simulation).

We therefore put some restrictions on the attacker. We assume that an adversary has a certain budget to spend on fees for establishing channels over the network. Further, the adversary constructs VCs of a length of up to $n \in [2,11]$ to herself, i.e., the adversary is the first and last node. We set the maximum VC length n to 11, the diameter of the LN snapshot, i.e., at this length every nodes can reach every other node.

The adversary needs to post 3 on-chain transactions per VC with the associated fees, two for establishing the two PCs encasing the victim path and one to close one of these channels. Further, for the VC itself, a certain minimum amount is needed to open it, similar to LN payments. However, since this amount is presumably not only very small, but also the adversary gets it back, we omit it in our simulation and say instead that the adversary performs this attack in sequence. Finally, we note that the effect of this attack is likely to be even more severe in reality, since in existing VC constructions, not only does the channel need to be closed, but subsequent transactions making up the rooted funding of the VC need to be posted as well.

We present our results in Figure 6b. Using only 1 BTC for fees, the adversary can close up to 97k honest channels, which is more than all channels in our LN snapshot (83k), and cause a cost of at least 6 BTC to the involved nodes. Budgets in the order of 0.2, 0.5, and 1 BTC are not unrealistic, as there are 1501, 799, and 453 nodes, respectively, holding this money within the LN, assuming equal balance distribution in the channels, i.e., 0.5% of nodes in the LN have enough balance to shut down the whole network. If we consider all Bitcoin addresses (even outside the LN), there exist 815k addresses owning 1 BTC or more [3].

We remark that since VCs are not used in practice, we cannot evaluate this in the real world. However, previous work has already shown the feasibility of similar DoS or griefing attacks and how they transfer to the real world [24]. For a discussion on why it is infeasible to deter this attack with fees, we refer to Appendix B. From our simulation it follows that this attack is too severe for the adaption of current VC solutions in PCNs such as the LN. In order to make VCs usable in practice, it is essential to prevent the Domino attack.

D. More drawbacks of current VC constructions

Unlimited lifetime. Existing VC constructions such as Elmo [28] offer VCs with an a priori unlimited lifetime. On a high level, unlimited lifetime of a VC means that if every party agrees (including endpoints and intermediaries), the VC can remain open potentially forever. While existing work highlights unlimited lifetime as a desirable feature for both PCs and VCs, we view it as a drawback in the context of VCs. Indeed, there is an important difference between VCs and PCs: in a VC funds are locked up not only by the endpoints, but also by the intermediaries of the underlying path. Without a lifetime, intermediaries could have their collateral locked up forever, unless they decide to go on-chain, which however forces them to close their PCs. Related to that, intermediaries should charge a fee proportional to the collateral and the time this collateral is

locked (analogously to the LN): without a lifetime, the second parameter cannot be estimated nor enforced without closing the base PCs.

We therefore propose a new approach: instead of having an a priori unlimited lifetime, we fix a certain lifetime at the point of creation. When this lifetime expires, users have the option to prolong it for another fixed lifetime if everyone agrees or to close it. Prolonging it means that the VC remains active and any applications hosted on top of can be kept on being used smoothly. In addition, every intermediary can charge a lifetime-based fee every time they prolong the VC. While all agree, they can repeat this process indefinitely. If one party wants to stop it, the party can unlock their funds without having to close any channel on-chain. We explain this concept in more detail in Section IV.

Recursiveness. The last issue we point out comes from how the VC funding is rooted in the underlying channels. In current VC constructions, the VC funding is built by recursively combining two channels at a time, forming a tree with the VC funding transaction being the root of the tree and the underlling channels being the leaves. This has two negative implications. First, in addition to closing all PCs (which requires at least one on-chain transaction per channel), i.e., the leaves of the tree, a linear number of transactions needs to go on-chain in order to offload a channel, i.e., the non-leaf nodes of the tree. Second, depending on how the recursiveness has been applied, the time it takes to offload a VC is also either linear (in case of an unbalanced tree, cf. Figure 14 in Appendix E.1) or logarithmic (in case of a balanced tree, cf. Figure 15 in Appendix E.1) in the number of underlying channels. In our construction, offloading involves only a constant number of on-chain transaction as elaborated in the next section.

Lack of path privacy. State-of-the-art VC constructions create the rooted funding by connecting outputs of pairs of channels in a recursive way. However, this requires interaction of some intermediaries with more than their direct neighbors on the path. In our construction, intermediaries on the path only learn about their direct neighbors in the honest case, exactly as in the Lightning Network.

IV. DONNER: KEY IDEAS

We describe the core ideas of Donner by assuming that a slight variant of the previously described Blitz construction is used as underlying MHP protocol. As detailed below, our construction is parameterized over it, so that other functionality-equivalent MHP protocols could be deployed instead.

High level architecture. Let us assume U_0 and U_n , connected via U_i for $i \in [1, n-1]$, wish to open a bidirectional VC with capacity α and time T fully funded by U_0 . First, U_0 starts with a slightly modified version of the Setup phase of a Blitz payment of α coins, as explained in Section II-D, let us call it Setup*. In this modified phase, U_0 proceeds to create a transaction tx^vc as depicted in Figure 3b (this time, including the green part) instead of tx^er . tx^vc takes an input from U_0 and creates an output holding α coins and like in the Setup phase, an output holding ϵ coins for each user except the receiver U_n . This transaction will serve two purposes: (i) it will be the

funding of the VC and (ii) it will be used to synchronize a Blitz payment.

Next, U_0 and U_n proceed to create the initial state (see Section II-B) tx^s of the VC using tx^vc as a funding. We emphasize that this process is exactly the same as for a PC, the only difference being that the funding transaction tx^vc has these additional outputs holding ϵ and we do not intend to publish tx^vc on-chain. After this step is successful, U_0 initiates the remaining phases of Blitz (Open, Finalize and Respond) using tx^vc . After completion, a Blitz payment of value α is open between U_0 and U_n conditioned on tx^vc , i.e., it is refunded if tx^vc is posted and otherwise successful after time T.

Intuition security. At this point, the VC is considered open and can be used exactly like a PC. The careful readers might be wondering why this VC is safe to use. After all, we detached the funding from the underlying PCs and removed the receiver U_n 's ability to offload the VC. However, the sender U_0 did set up a Blitz payment to U_n of α coins, which is the full capacity of the VC. By putting the VC funding inside the synchronization transaction of Blitz, we make the two actions offload the VC and refund the Blitz payment atomic. In other words, if U_0 does not offload, U_n will automatically receive the full VC capacity via the payment after T.

Getting rid of the Domino attack. We recall the causes for the Domino attack: (i) the VC funding has to be enforceable on-chain by offloading and (ii) the VC funding is rooted in all underlying PCs. To prevent the attack, we got rid of (ii): The funding tx^{vc} comes solely from U_0 , i.e., it is independent (or detached) from the PCs underlying the VC. The VC can be offloaded without closing the underlying PCs, simply by U_0 posting tx^{vc} . Once posted, all PCs can be honestly settled, updating the PC to reflect the refund or the success of the Blitz payment, as in Blitz itself or other synchronization protocols.

Closing the VC. One of the most essential operations of the VC operation is closing the VC honestly, i.e., off-chain. This is challenging, because closing needs to proceed in a way, such that no one is at risk of losing funds. To solve this challenge, we first observe that if the receiver U_n already owns all α coins in the VC, the VC endpoints need merely wait until the Blitz timeout T runs out. At this point, the Blitz payment will be successful automatically. But what about when U_n owns $0 \le \alpha' < \alpha$ coins in the VC? We need a protocol that atomically changes the value of the Blitz transaction from α to α' . To solve this issue, we introduce a new protocol, called synchronized modification, which given a payment of value α tied to transaction tx^{vc} and a timeout T, allows for updating the payment to a value α' such that $0 \le \alpha' < \alpha$. This is illustrated in Figure 7.

Synchronized modification works as follows. We can update individual 2-party Blitz contracts to the new value α' from right to left. An intermediary U_i is sure to not lose money, because the atomicity of Blitz ensures that in both the left (U_{i-1}, U_i) , having locked α , and the right channel (U_i, U_{i+1}) , having locked α' , the payment is either refunded or succeeds. In the former case, U_i does not lose money, as both payments are reverted. In the latter case, U_i gains α while paying α' , so U_i gets some money. We can incentivize the participation of intermediary users with fees. Alice is incentivized to publish tx^vc if the correct updates do not reach her (paying more money

than she owes otherwise), thereby ensuring the atomicity of the synchronized modification. If all the channels are updated, they can simply go idle waiting for the payment to be successful after T, or they can finalize this payment instantly by using the fast track functionality [9].

Fair unlimited lifetime. The timeout parameter T serves an additional purpose here: It is the lifetime of the VC. VC endpoints need to close the VC before T expires. Interestingly, we can use the aforementioned synchronized modification operation also for extending this lifetime. In particular, besides updating the contracts in each channel to a smaller amount, as shown in Figure 7, we can in fact update the timeout T in each channel. Before the initial timeout T expires, the VC endpoints can run a synchronized modification update from receiver to sender. If everyone agrees, they can update to the time T' > T, and intermediaries would charge a fee for this. Intuitively, users are incentivized to agree as they are fine to to pay their money later (at T') to their right while receiving it earlier (at T) on their left. This solves the problem of the a priori unlimited lifetime of prior VC constructions. The endpoints have the guarantee that the VC remains virtual until a pre-defined timeout, while the intermediaries have a guarantee that they can unlock their collateral after at most a pre-defined timeout without going on-chain and they can prolong it if everyone agrees for as long as they wish. Since the time for which the VC is prolonged is known, intermediaries can adopt a fee model that is based on time, which is not possible in existing solutions.

V. DONNER: PROTOCOL DESCRIPTION

A. Security and privacy goals

We informally define three security and three privacy goals for our VC construction. For a formal definition of these properties as cryptographic games (Definitions 3 to 8) and proofs (Theorems 2 to 7), we defer the reader to Appendix F.6. We mark security goals with an S and privacy goals with a P. Side channel attacks (e.g., probing and balance discovery) constitute a significant privacy threat for PCNs [26]. Here, we

$$\mathsf{tx^{vc}} \colon U_4 \text{ owns } \underbrace{\alpha}_{Q_0} \xrightarrow{\alpha} \underbrace{U_1 \xrightarrow{\alpha}_{Q_1} \underbrace{\alpha}_{Q_2} \underbrace{U_2 \xrightarrow{\alpha}_{Q_3} \underbrace{\alpha}_{Q_3} \underbrace{U_3 \xrightarrow{\alpha}_{Q_3} \underbrace{\alpha}_{Q_3} \underbrace{U_4}_{Q_3} \underbrace{U_4}$$

Case (ii): Discrepancy between
$$U_4$$
's balance and payment.
$$t\mathbf{x}^{\mathsf{vc}} \colon U_4 \text{ owns } \alpha' \xrightarrow{\qquad \qquad } \underbrace{U_0 \xrightarrow{\qquad } \alpha}_{\geq T} \underbrace{U_1 \xrightarrow{\qquad } \alpha}_{\geq T} \underbrace{U_2 \xrightarrow{\qquad } \alpha}_{\geq T} \underbrace{U_3 \xrightarrow{\qquad } \alpha}_{\geq T} \underbrace{U_4}$$

Case (iii): Synchronized modification to reflect U_4 's balance in payment $\mathsf{tx^{vc}} \colon U_4 \text{ owns } \alpha'$

$$\underbrace{U_0} \xrightarrow[]{\alpha'} \underbrace{U_1} \xrightarrow[]{\alpha'} \underbrace{U_2} \xrightarrow[]{\alpha'} \underbrace{U_2} \xrightarrow[]{\alpha'} \underbrace{U_3} \xrightarrow[]{\alpha'} \underbrace{U_3} \xrightarrow[]{\alpha'} \underbrace{U_4} \xrightarrow[]{\alpha'} \underbrace{U_4} \xrightarrow[]{\alpha'} \underbrace{U_1} \xrightarrow[]{\alpha'} \underbrace{U_2} \xrightarrow[]{\alpha'} \underbrace{U_3} \xrightarrow[]{\alpha'} \underbrace{U_3} \xrightarrow[]{\alpha'} \underbrace{U_4} \underbrace$$

Fig. 7: Synchronized modification: Safely modify the contract tied to a transaction txvc in each channel atomically. Note that txvc is the same transaction in all three cases.

rule out side channels from the attacker model to reason about the leakage induced by the design of the VC construction itself.

- (S1) Balance security. Honest intermediaries do not lose any coins when participating in the VC construction.
- (S2) Endpoint security. No user can steal the sender's balance of the VC. Additionally, the receiver is always guaranteed to get at least its VC balance.
- (S3) Reliability. No (possibly colluding) intermediaries can force two honest endpoints of a VC to close or offload the VC before the lifespan T of the VC expires.
- (P1) Endpoint anonymity. In an optimistic VC execution, intermediaries cannot distinguish if their left (right) user is the sending (receiving) endpoint or merely an honest intermediary connected to the sending (receiving) endpoint via other, noncompromised users.
- (P2) Path privacy. In an optimistic VC execution, intermediaries do not learn any identifiable information about the other intermediaries, except for their direct neighbors.
- (P3) Value privacy. The users on the path learn only about the initial and the final balance of the VC, not the value of the individual payments.

The careful readers may have noticed that P1 and P2 hold only for the optimistic case. Indeed, like in any other off-chain protocol (e.g., the Lightning Network), the channels have to go on-chain in order to resolve disputes in the worst case. This means that anyone observing the blockchain can reconstruct the path. Note, however, that this happens rarely, as the optimistic case is less costly for the participants. Designing offchain protocols that achieve privacy even in case of disputes is an interesting open question.

B. Assumptions and prerequisites

Digital signatures. A digital signature scheme is a tuple of algorithms $\Sigma := (KeyGen, Sign, Vrfy)$. On a high level, $(pk, sk) \leftarrow KeyGen(\lambda)$ is a PPT algorithm that on input a security parameter λ generates a keypair (pk, sk). The public key pk is publicly known, while the secret key sk is only known to the user who generated that keypair. $\sigma \leftarrow \mathsf{Sign}(\mathsf{sk}, m)$ is a PPT algorithm that on input a secret key sk and a message $m \in \{0,1\}^*$ generates a signature σ of m. Finally, $\{0,1\} \leftarrow \mathsf{Vrfy}(\mathsf{pk},\sigma,m)$ is a DPT algorithm that on input a public key pk, a message m and a signature σ outputs 1 iff the signature is a valid authentication tag for m w.r.t. pk. We use a EUF-CMA secure [23] signature scheme Σ as a black-box throughout this work.

Payment channel notation. We model each payment channels as a tuple: $\overline{\gamma} := (id, users, cash, st)$. The attribute $\overline{\gamma}.id \in$ $\{0,1\}^*$ uniquely identifies a channel; $\bar{\gamma}$ users $\in \mathcal{P}^2$ identifies the two parties involved in the channel out of the set of all parties \mathcal{P} . Moreover, $\overline{\gamma}$.cash $\in \mathbb{R}_{\leq 0}$ denotes the total monetary capacity (i.e., the coins) of the channel and the current state is stored as a vector of outputs of $\mathsf{tx}^{\mathsf{state}}$: $\overline{\gamma}.\mathsf{st} := (\theta_1, ... \theta_n)$. In this work, we use channels in paths from a sender to a receiver. For simplicity, we say that $\overline{\gamma}$.left $\in \overline{\gamma}$.users refers to the user closer to the sender, while $\overline{\gamma}$.right $\in \overline{\gamma}$.users refers to the user closer to the receiver. The balance of both users can always be inferred from the current state $\overline{\gamma}$.st. For convenience, we say

that $\overline{\gamma}$.balance(U) gives the coins owned by $U \in \overline{\gamma}$.users in this channel's latest state $\overline{\gamma}$.st. Finally, we define a channel skeleton γ for a channel $\overline{\gamma}$, as $\gamma := (\overline{\gamma}.\mathrm{id}, \overline{\gamma}.\mathrm{users})$.

Ledger and channels. We use the ledger (or blockchain) and a PCN (both introduced in Section II) as black-boxes in our construction. The ledger keeps a record of all transactions and balances and is append-only. The PCN supports opening, updating and closing of PCs. We assume the PCs involved in VCs to be already open. We interact with ledger and PCN through the following procedures.

publishTx(\overline{tx}): The transaction \overline{tx} is posted on-chain after at most Δ time (the blockchain delay), if it is valid.

updateChannel($\overline{\gamma_i}$, tx_i^{state}): This procedure initiates an update in the channel $\overline{\gamma_i}$ to the state tx_i^{state}, when called by a user $\in \overline{\gamma_i}$.users. The procedure terminates after at most t_u time and returns (update—ok) in case of success and (update—fail) in case of failure to both users. We call this function also to update our VC hosted on tx^{vc}.

closeChannel($\overline{\gamma_i}$): This procedure closes the channel $\overline{\gamma_i}$, when called by a user $\in \overline{\gamma_i}$.users. The latest state transaction $\mathsf{tx}_i^\mathsf{state}$ appears on the ledger after at most t_c time.

preCreate(tx^{vc}, index, U_0, U_n): Pre-creates the VC $\overline{\gamma_{\rm vc}}$, exchanging the initial state transactions with the other user in $\overline{\gamma_{\rm vc}}$.users := (U_0, U_n) based on the output identified by index of the funding transaction tx^{vc} that remains off-chain for now. It finally returns $\overline{\gamma_{\rm vc}}$.

Assumptions and remarks. In our construction, we assume that every user U has a public key pk_U to receive transactions. Additionally, we assume that honest parties stay online for the duration of the protocol, like in the Lightning Network. A path finding algorithm to identify a payment path can be called by $\mathsf{pathList} \leftarrow \mathsf{GenPath}(U_0,U_n)$. This will return a path in the PCN from U_0 to U_n . Path finding algorithms are orthogonal to the problem tackled in this paper and we refer the reader to [36], [37] for more details. Finally, we assume fee to be a publicly known value charged by every user. Note that in practice, every user can charge an individual fee. We reuse the pseudo-code definitions of Setup, Open, Finalize and Respond from [9] in Figure 8.

C. Detailed construction and pseudocode

Recall the setting, where U_0 and U_n , connected via U_i for $i \in [1, n-1]$, wish to open a bidirectional VC with capacity α fully funded by U_0 . We consider the different phases of Donner: OpenVC, UpdateVC, CloseVC, ProlongVC and Respond. We show the used macros in Figure 8(a), the procedure for updating individual PCs for the close or prolong VC phase in Figure 8(b), and the whole protocol in Figure 8(c). For completeness, we explain the protocol including the operations of Blitz [9] below in prose, while in Figure 8(c) we show a modularized protocol based on the operations setup, open, finalize and respond. We remark that in this work, we could use any other construction providing the same functionality, e.g., this can be achieved by smart contract enabling UTXO-based chains such as the EUTXO model used in Cardano [15]. For better readability we simplify the protocol, e.g., we omit ids

required for routing VCs concurrently. For the formal protocol description in the UC framework, we defer to Appendix F.4.

OpenVC. This phase makes use of a modified Blitz Setup phase (Setup*) and Open/Finalize of Blitz. Setup*: The sender U_0 starts by creating a transaction $\mathsf{tx^{vc}}$ that contains an output θ_{vc} holding α coins spendable under the condition MultiSig (U_0,U_n) and n outputs θ_{ϵ_i} holding ϵ coins each spendable under the condition $\mathsf{OneSig}(U_i) + \mathsf{RelTime}(t_\mathsf{c} + \Delta)$, one for every user U_i for $i \in [0,n-1]$. Spending from θ_{vc} , U_0 and U_n create commitment transactions for the VC with $\overline{\gamma_{\mathsf{vc}}}$:= $\mathsf{preCreate}(\mathsf{tx^{\mathsf{vc}}}, 0, U_0, U_n)$. This function $\mathsf{pre-creates}$ the VC $\overline{\gamma_{\mathsf{vc}}}$, exchanging the initial state transactions with the other user in $\overline{\gamma_{\mathsf{vc}}}$.users := (U_0, U_n) based on the output with index 0 of the funding transaction $\mathsf{tx^{\mathsf{vc}}}$ that remains off-chain for now. It finally returns $\overline{\gamma_{\mathsf{vc}}}$.

Open (Blitz): Then, each pair of users from U_0 to U_n performs 2pSetup of [9], which we briefly summarize as follows. Sender U_0 presents its neighbor U_1 with tx^vc and an update of their channel to a state, where α coins of U_0 are spendable under the condition $\phi = (\mathsf{OneSig}(U_1) \land \mathsf{AbsTime}(T)) \lor (\mathsf{MultiSig}(U_0, U_1) \land \mathsf{RelTime}(\Delta))$. Passing along tx^vc does not violate privacy, due to the usage of stealth addresses, see Appendix E.2.

Before actually updating the channel, U_1 gives U_0 its signature for tx_0^r . tx_0^r takes as inputs the output holding α of the aforementioned proposed state update and the output θ_{ϵ_0} of tx^vc holding ϵ under U_0 's control. After receiving the signature, they perform this update and revoke their previous state. In the same fashion, U_1 continues this procedure with its neighbor U_2 and this continues with its neighbor until the receiver U_n has successfully updated its channel with its left neighbor U_{n-1} . Then, U_n sends a confirmation to U_0 (Finalize).

UpdateVC. At this point the VC $\overline{\gamma_{vc}}$ is considered to be open and ready to be used. An update can be performed by creating a new state $\mathsf{tx}_i^{\mathsf{state}}$ and calling updateChannel $(\overline{\gamma_{vc}}, \mathsf{tx}_i^{\mathsf{state}})$. This function updates the VC $\overline{\gamma_{vc}}$, changing the latest state transaction to $\mathsf{tx}_i^{\mathsf{state}}$ and revoking the previous one. In case of a dispute, the users wait until the VC is offloaded. At this time, the VC is closed.

In the beginning, the whole balance lies with U_0 , but once the balance is redistributed, the channel is usable in both directions. Should they wish to construct a channel where they both hold some balance initially, they can start the construction in the other direction for a second time, as we discuss in Appendix B. When they have rebalanced the money inside the VC and definitely before time T, they proceed to the next phase, the closing phase.

CloseVC/ProlongVC (Synchronized modification). For closing the VC, assume its final balance is $\alpha-\alpha'$ belonging to U_0 and α' to U_n (and T'=T). For prolonging the lifetime, assume the new time is T'>T (and $\alpha':=\alpha$). In either case, pairs of users from perform the new functionality 2pModify from right to left, which we outline as follows. U_n starts the following update process with its left neighbor U_{n-1} . U_n presents a state, where (instead of α) only α' coins from U_{i-1} are spendable under the condition $\phi=(\mathrm{OneSig}(U_n)\wedge\mathrm{AbsTime}(T))\vee(\mathrm{MultiSig}(U_{n-1},U_n)\wedge\mathrm{RelTime}(\Delta))$ (closing) or the time in this condition is changed to T' (prolong). For this new state, U_n creates a transaction $\mathsf{tx}_{n-1}^\mathsf{r}$ spending this

output and the output of tx^{vc} belonging to U_{n-1} and gives its signature for this new tx_{n-1}^r to U_{n-1} . After U_{n-1} checks that the new state and new tx_{n-1}^{r} are correct, they update their channel to this new state and revoke the previous one (cf. Figure 8(b)).

User U_{n-1} continues this process with its left neighbor U_{n-2} and so on, until the sender U_0 is reached. U_0 checks that the balance in the state update is actually the balance that U_0 owes U_n in the VC, α' . If it is not the same, or no such request reaches the sender, U_0 simply publishes tx^{vc} on-chain and claims tx_0^r before the currently active timeout T expires. In the case where the correct request reaches the sender, they can either continue using the VC until T' (prolong) or in the case of closing, they wait until T expires, at which the money α' automatically moves from left to right to the receiver, or they perform the fast-track mechanism of [9] to immediately unlock their funds (cf. Appendix B). VC endpoints do not need to wait until T, but can close the VC well before if they wish to do so.

Respond. This phase corresponds to the phase with the same name of Blitz, which proceeds thus. Participants have to monitor the ledger if txvc is published. In case it is published and its outputs are spendable before T, each user U_i for $i \in [0, n-1]$ needs to refund the money they staked in their right channel. They can either do this off-chain if their right neighbor is cooperating or in the worst case, forcefully onchain via tx_i^r . Similarly, after time T has expired without tx^{vc} being published on-chain, each user U_i for $i \in [1, n]$ can claim the money from their left channel. Again, this can happen honestly off-chain or forcefully via tx_i^p .

Remarks. Because we detached the funding transaction from the underlying channels, we additionally get rid of the other issues presented in Section III-D. Since the funding can be published independently from the channels and the collateral outcome depends on the funding, we give back the possibility to intermediaries to resolve their channels honestly. Additionally, as the funding is not constructed by combining the outputs of the underlying channels in sequence, we eliminate the additional linear on-chain transactions (needing only one) and reduce the linear (or logarithmic) time delay for publishing the funding transaction to a constant. Further, as we discuss in Section VI, Donner achieves a better level of privacy. We include an illustration of the full construction and the offload operation Figures 10 and 11 in Appendix C.

VI. SECURITY ANALYSIS

A. Informal security analysis

Balance security. When the VC is opened, a Blitz [9] collateral payment is simultaneously opened from sender to receiver. A Blitz payment provides balance security to the intermediaries. An intermediary is merely involved in a payment, the outcome of which is atomically determined by whether or not txvc is posted. For both of these outcomes, the intermediary does not lose money. As already argued in Section IV the synchronized modification operation does not put an intermediary at risk.

Endpoint security. An honest sender can always enforce the VC that holds its correct balance by posting tx^{vc} and thereby

(a) Macros: **genState**($\alpha_i, T, \overline{\gamma_i}$):. Generates and returns a new channel state carrying transaction $\mathsf{tx}_i^{\mathsf{state}}$ from the given parameters. $\mathsf{genPay}(\mathsf{tx}_i^{\mathsf{state}})$. Returns $\mathsf{tx}_i^{\mathsf{p}}$, which takes $\mathsf{tx}_i^{\mathsf{state}}$.output[0] as input and creates a single output := $(\alpha_i, \mathsf{OneSig}(U_{i+1}))$. Return $\mathsf{tx}_i^\mathsf{state}$, $\mathsf{tx}^\mathsf{vc}, \theta_{\epsilon_i}$). Return tx_i^v , which takes as input $\mathsf{tx}_i^\mathsf{state}$.output[0] and $\theta_{\epsilon_i} \in \mathsf{tx}^\mathsf{vc}$.output. The calling user U_i makes sure that this output belongs to an address under U_i 's control. It creates a single output tx_i^r .output $:= (\alpha_i + \epsilon, \mathsf{OneSig}(U_i))$, where α_i, U_i, U_{i+1} are taken from $\mathsf{tx}_i^\mathsf{state}$.

(b) 2-party operation: 2pModify $(\overline{\gamma_i}, \mathsf{tx}^{\mathsf{vc}}, \alpha_i', T')$

Let T be the timeout, α_i the amount and $\theta_{\epsilon_{i-1}}$ be the output used for the two party contract set up between U_{i-1} and U_i , known from 2pSetup executed in the Open [9] phase.

 U_i : $\mathsf{tx}_{i-1}^{\mathsf{state}'}$:= genState $(\alpha_i', T', \overline{\gamma_{i-1}}),$ $\mathsf{tx}_{i-1}^{\mathsf{r}}$ genRef $(\mathsf{tx}_{i-1}^{\mathsf{state}'}, \theta_{\epsilon_{i-1}})$, then send $(\mathsf{tx}_{i-1}^{\mathsf{state}'}, \mathsf{tx}_{i-1}^{\mathsf{r}'}, \sigma_{U_i}(\mathsf{tx}_{i-1}^{\mathsf{r}'}))$ to U_{i-1} // $\theta_{\epsilon_{i-1}}$, known as θ_{ϵ_x} from 2pSetup U_{i-1} upon $(\mathsf{tx}_{i-1}^{\mathsf{tate}'}, \mathsf{tx}_{i-1}^{\mathsf{r}'}, \sigma_{U_i}(\mathsf{tx}_{i-1}^{\mathsf{r}'}))$:

- 1) Extract α_i' and T' from $\operatorname{tx}_{i-1}^{\operatorname{state}'}$. Check that $\alpha_i' \leq \alpha_i, \, T' \geq T$ and $\operatorname{tx}_{i-1}^{\operatorname{state}'} = \operatorname{genState}(\alpha_i', T', \overline{\gamma_{i-1}}).$ If $U_{i-1} = U_0$, ensure that $\alpha_i' \leq x + n$ fee where x is the final balance of U_n in the virtual channel. Check that $\sigma_{U_i}(\mathsf{tx}_{i-1}^{\mathsf{r'}})$ is a correct signature of U_i for $\mathsf{tx}_{i-1}^{\mathsf{r}'}$. Check that $\mathsf{tx}_{i-1}^{\mathsf{r}'} = \mathsf{genRef}(\mathsf{tx}_{i-1}^{\mathsf{state}'}, \theta_{\epsilon_{i-1}}) //\alpha_i$, T and $\theta_{\epsilon_{i-1}}$ from 2pSetup
- 2) updateChannel $(\overline{\gamma_{i-1}},\mathsf{tx}_{i-1}^{\mathsf{state}'})$
- 3) If, after t_u time has expired, the message (update-ok) is returned, replace variables $\mathsf{tx}_{i-1}^{\mathsf{state}}$ and $\mathsf{tx}_{i-1}^{\mathsf{r}}$ with $\mathsf{tx}_{i-1}^{\mathsf{state}'}$ and $\mathsf{tx}_{i-1}^{\mathsf{r'}}$, respectively. Return (\top, α_i', T') . Else, return \bot .

 $\underline{U_{i:}}$ Upon (update-ok), replace variables $\mathsf{tx}_{i-1}^{\mathsf{state}},\,\mathsf{tx}_{i-1}^{\mathsf{r}}$ and $\mathsf{tx}_{i-1}^{\mathsf{p}}$ with $\mathsf{tx}_{i-1}^{\mathsf{state}'}$, $\mathsf{tx}_{i-1}^{\mathsf{r}'}$ and $\mathsf{tx}_{i-1}^{\mathsf{p}'} := \mathsf{genPay}(\mathsf{tx}_{i-1}^{\mathsf{state}'})$, respectively.

(c) Protocol:

OpenVC

(i) Setup* (see also Appendix E, Figure 16), as in [9], except:

- Create tx^{vc} instead of tx^{er} as shown in Figure 3b
 √y_{vc} := preCreate(tx^{vc}, 0, U₀, U_n) together with U_n after creating tx^{vc}, to create the VC commitment transactions.
- (ii) Open and Finalize (see also Appendix E, Figure 16) as in [9]

UpdateVC

Either user $U_i \in \overline{\gamma_{\text{vc}}}$.users can update the VC $\overline{\gamma_{\text{vc}}}$ by creating a new state $\mathsf{tx}_i^{\text{state}}$ and calling $\mathsf{updateChannel}(\overline{\gamma_{\text{vc}}}, \mathsf{tx}_i^{\text{state}})$.

CloseVC/ProlongVC (synchronized modification)

(i) InitClose/InitProlong

 $\underline{U_n}$: Let α_i' be the final balance of U_n in the virtual channel and $\overline{T'}=T$ (Close) or let T'>T be the new lifetime of the VC and leave $\alpha_i'=\alpha_i$ (Prolong). Execute $2p \operatorname{Modify}(\overline{\gamma_i},\operatorname{tx^{vc}},\alpha',T')$ $\underline{U_{i-1}}$ upon (\top,α_i',T') : If $\underline{U_{i-1}}\neq \underline{U_0}$, let $\alpha_{i-1}':=\alpha_i'+\operatorname{fee}$. Execute 2pModify($\overline{\gamma_{i-2}}$, tx^{vc}, α'_{i-1} , T')

(ii) Emergency-Offload

 U_0 : If U_0 has not successfully performed 2pModify with the correct value α' (plus fee for each hop) until $T-t_{\rm c}-3\Delta$, publish $Tx(tx^{\rm vc},\sigma_{U_0'}(tx^{\rm vc}))$. Else, update T:=T'

Respond (see also Appendix E, Figure 16) as in [9]

Fig. 8: (a) macros, (b) 2-party operation, (c) protocol

offloading the VC. By doing so, the refunding of the collateral along the path is triggered, including the one of the sender itself. This means that in case of a dispute or someone not cooperating, the sender can always use the offloading before T to ensure its balance. An honest receiver will get its rightful balance either when the channel is offloaded or, if it is not, after time T through the collateral, which is moved from left to right along the path.

Reliability. Only the sender is able to offload the VC. This means that if sender and receiver are honest, no one can force them to offload the VC before T.

Endpoint anonymity and path privacy. tx^{vc} is constructed, as in Blitz, based on fresh and stealth addresses and the endpoints of the VC rely on fresh addresses too. Hence, an intermediary observing tx^{vc} learns no meaningful information about the sender, the receiver, and the path. This holds only in the optimistic case. In the pessimistic case, it might be possible to link (parts of) the path to tx^{vc} and also link the VC to sender/receiver, like in any other off-chain protocol, including the Lightning Network.

Value privacy. Similarly to how payments between users of a payment channel (PC) are known only to those users, also VC updates are only known to the endpoints. There occur no on-chain transactions in the optimistic case throughout the protocol. Any two users connected in the PC network can open a VC, and apart from their open and close balance, the amount and nature of the individual updates remains known only to them, even in the pessimistic case.

B. Security model

We rely on the synchronous, global universal composability (GUC) framework [14] to model the Donner protocol. We make use of some preliminary functionalities commonly used in the literature [7]–[9], [19], [20]. The global ledger $\mathcal L$ is maintained by the functionality $\mathcal G_{Ledger}$, which is parameterized by a signature scheme Σ and a blockchain delay Δ , i.e., an upper bound on number of rounds it takes for a valid transaction to appear on $\mathcal L$, after it is posted. The notion of time (or computational rounds) is modelled by $\mathcal G_{clock}$ and the communication by $\mathcal F_{GDC}$. Finally, a functionality $\mathcal F_{Channel}$ handles the creation, update and closure of PCs as well as the preparation and update of the VCs.

We define an ideal functionality \mathcal{F}_{VC} that models the idealized behavior of our VC protocol, stipulating input/output behavior, impact on the ledger as well as possible attacks by adversaries. In the ideal world, \mathcal{F}_{VC} is a trusted third party. Additionally, we formally define the real world hybrid protocol Π and show that Π *emulates* (or realizes) \mathcal{F}_{VC} . For this, we describe a simulator \mathcal{S} that translates any attack of any adversary on Π into an attack on \mathcal{F}_{VC} .

To show that the protocol Π realizes \mathcal{F}_{VC} , we need to show that no PPT *environment* \mathcal{E} can distinguish between interacting with the real world and interacting with the ideal world with non-negligible probability. This implies, that any attack that is possible on the protocol is also possible on the ideal functionality. Intuitively, it suffices to output the same messages and add the same transaction to the ledger in both the real and the ideal world in the same rounds. We refer to Appendix F for the preliminaries, the ideal functionality, the formal protocol, the simulator, the formal proof of Theorem 1 and the formalization of the security and privacy goals (Definitions 3 to 8) as well as the proof that \mathcal{F}_{VC} has these properties (Theorems 2 to 7).

Theorem 1. For functionalities \mathcal{G}_{Ledger} , \mathcal{G}_{clock} , \mathcal{F}_{GDC} , $\mathcal{F}_{Channel}$ and for any ledger delay $\Delta \in \mathbb{N}$, the protocol Π UC-realizes the ideal functionality \mathcal{F}_{VC} .

VII. EVALUATION AND COMPARISON

Communication overhead. We implemented a small proof-of-concept that creates the raw Bitcoin transactions necessary for Donner [1]. We use the library python-bitcoin-utils and Bitcoin Script to build the transactions and tested their compatibility with Bitcoin by deploying them on the testnet. We show the results for the operations *Open*, *Update*, *Close*, *Offload* in Table II. For transactions that go on-chain, we provide additionally the expected cost in USD at the time of writing. For this evaluation we assume generalized channels [8] as the underlying payment channel (PC) protocol, but note that Donner is also compatible with Lightning channels (as we discuss at the end of this section).

For opening a virtual channel (VC), each of the n underlying PCs needs to exchange 4 transactions: tx^vc , tx_i^r and two transactions for updating the state. Since tx^vc has an output for every intermediary and the sender, its size increases with the number of channels on the path n and is $192 + 34 \cdot n$ bytes. tx_i^r has a size of 306 bytes, and a channel update to a state holding this contract is 742 bytes. tx_i^p does not need to be exchanged, since the left user of a channel can generate it independently. This totals to $1240 + 34 \cdot n$ bytes of off-chain communication per channel for the open phase. Then, we require to exchange the initial state of the VC, which is 2 transactions or 695 bytes. This totals $4 \cdot n + 2$ transactions or $34 \cdot n^2 + 1240 \cdot n + 695$ bytes for the path.

For honestly closing a VC, the payment needs to be updated from right to left. However, tx^{vc} does not need to be exchanged anymore, so we only need to exchange 3 transactions or 1048 bytes for each of the n underlying channels. To update a VC, the two endpoints need to exchange 2 transactions with 695 bytes, the same as a PC update.

Finally, for offloading, only the transaction $\operatorname{tx^{vc}}$ needs to be posted on-chain and nothing per channel. This means $192+34 \cdot n$ bytes and costs $0.25+0.04 \cdot n$ USD. Note that if individual users on the path do not collaborate, regardless if the VC is offloaded or successfully closed, these channels may need to be closed as well. We argue that this is also the case during the normal PC execution, e.g., when routing multi-hop payments. However, for every channel that does need to be closed, the three transactions exchanged in the close phase need to be posted additionally. If there are k channels with such a dispute, this results in a total of 3k+1 transactions or $1048 \cdot k + 192 + 34 \cdot n$ bytes, which costs $1.36 \cdot k + 0.25 + 0.04 \cdot n$ USD for the whole path. We mark this as the *pessimistic* case in Table II.

Efficiency comparison. We compare our construction to LVPC [25] and Elmo [28] (cf. Table III), the only current Bitcoin-compatible VC solutions over multiple hops. As already mentioned, LVPC and Elmo have rooted VC funding transactions. We evaluate, in particular, the off-chain and on-chain costs of the core VC operations (open, update, close, and offload), concluding that Donner is better in each case.

LVPC is constructed recursively; there are different ways of doing the recursion. Each combination leads to the same

TABLE II: Communication overhead of Donner for the whole path (not per party) for the different operations, assuming a VC across n channels. In the pessimistic offload, $k \in [0, n]$ is the number of channels where there is a dispute. Only in the Offload case transactions are posted on-chain.

	# txs	size (bytes)	on-chain cost (USD)
Open	$4 \cdot n + 2$	$34 \cdot n^2 + 1240 \cdot n + 695$	0
Update	2	695	0
Close	$3 \cdot n$	$1048 \cdot n$	0
Offload (Optimistic)	1	192 + 34	$0.25 + 0.04 \cdot n$
Offload (Pessimistic)	3k + 1	$1048 \cdot k + 192 + 34 \cdot n$	$1.36 \cdot k + 0.25 + 0.04 \cdot n$

TABLE III: Comparison of LVPC, Elmo and Donner for a VC over from U_0 to U_n . In the pessimistic offload in Donner, $k \in [0, n]$ is the number of channels where there is a dispute.

		# txs	off-chain
Open	LVPC [25]	$7 \cdot (n-1)$	1
	Elmo [28]	$\Theta(n^3)$	1
	Donner	$4 \cdot n + 2$	1
Update	LVPC [25]	2	√
	Elmo [28]	2	1
	Donner	2	1
Close	LVPC [25]	$4 \cdot (n-1)$	1
	Elmo [28]	$3 \cdot n + 3$	X
	Donner	$3 \cdot n$	1
Offload	LVPC [25]	$5 \cdot (n-1)$	Х
(Optimistic)	Elmo [28]	$3 \cdot n + 1$	X
	Donner	1	X
Offload	LVPC [25]	$5 \cdot (n-1)$	Х
(Pessimistic)	Elmo [28]	$3 \cdot n + 1$	X
	\mathbf{Donner}^1	$3 \cdot k + 1$	X

minimum number of VCs required for a path of n base channels: One for each of the $n\!-\!1$ intermediaries. The storage overhead per intermediary is linear in the number of layers on top of a user, which in turn is in the worst case linear (Figure 14 in Appendix E.1) and in the best case logarithmic (Figure 15 in Appendix E.1) in the path length.

In the open phase across the whole path, Donner requires $4\cdot n+2$ off-chain transactions for the whole path. In LVPC, 7 off-chain transactions per VC are needed, so $7\cdot (n-1)$. Similar, for closing, we need to store 4 transactions per VC in LVPC, so $4\cdot (n-1)$. Elmo requires to store $n-2+\chi_{i=2}+\chi_{i=n-1}+(i-2+\chi_{i=2})(n-i-1+\chi_{i=n-1})\in\Theta(n^2)$ (where χ_P is 1 if P is true and 0 otherwise) for the i^{th} intermediary (and 1 for the endpoints), resulting in a storage overhead of $\Theta(n^3)$ for the whole path. Closing honestly (i.e., off-chain) is not defined for Elmo, so it needs to be closed on-chain, resulting in 2 transactions per channel (n) for closing plus 1 transaction per user (n+1) plus 2 transactions to close the VC or $3\cdot n+3$ on-chain transactions. Donner requires the close operation per underlying channel, so $3\cdot n$ transactions. The update phase is the same in all constructions.

The interesting case again is the offload case. As we already pointed out, a fully rooted, recursive VC construction requires to close all underlying channels. This means in LVPC, we require 2 transactions per underlying channel, of which we have n PCs and n-2 VCs (all but the topmost one). Additionally, we need to publish n-1 funding transactions of the VCs including the topmost one. This results in $2 \cdot (2n-2) + n - 1 = 5 \cdot n - 5$ transactions that have to be

posted on-chain along with the fact that all involved channels have to be closed in the case of a dispute. In Elmo, we need $3 \cdot n + 1$, i.e., the number of transactions to close minus the 2 transactions required to put the VC state on-chain. In Donner, only 1 transaction has to be posted on-chain. For the pessimistic offload, there need to be $3 \cdot k + 1$ transactions posted in Donner, where k is the number of channels where there is a dispute. We show an application example in Appendix A.1, where we analyze how Donner can be used to connect a node better to a network via VCs, compared to no VCs and LVPC.

Compatibility with LN channels. To simplify the formalization of this work, we built our VC construction on top of generalized payment channels (GC) [8], which have one symmetric channel state. However, it is also possible to construct Donner on top of LN channels, which have two asymmetric channel states. The (one-hop) BCVC [7] constructions rely on GCs as well, while the recursive LVPC [25] relies on simple channels that have only one state, but each update reduces the limited lifetime of the channel. (Elmo [28] needs the opcode ANYPREVOUT that is not supported in Bitcoin or in the LN.)

As LN channels are the only ones deployed in practice so far, it is interesting to investigate the effect of building VCs on top of LN channels. We point out that building Donner on top of LN channel is not difficult, as the collateralization in the underlying base channels is similar to a MHP. In fact, the only two differences for implementing Donner on top of LN channels instead of GCs is that (i) for each of the two asymmetric states per channel we now need to create a tx_i^r transaction, so two instead of one, and (ii) a punishment mechanism has to be introduced per output instead of per state (e.g., similar to how HTLCs are handled in LN).

The LVPC construction is not as straightforward to implement on top of LN channels. Similarly to Donner, we need to introduce a punishment mechanism (ii). However, the more difficult part is handling the two asymmetric states (i). Since the VC needs to be able to be posted regardless of which of the two states are posted, there needs to be a unique funding transaction (called Merge in [25]) for each possible combination of states in the underlying channels. This implies that in a LVPC like construction which is built on top of LN channels, the storage overhead per party is exponential in the layers of VCs that are constructed over this party. In fact, using channels with duplicated states this exponential growth is present in every rooted, recursive VC construction. This follows from the evaluation in [8]. For each of these exponentially many copies of the VC, commitment transactions need to be exchanged for an update, so there is an exponential communication overhead too. Note that the storage overhead for Donner on top of LN channels is constant as is the communication overhead for updates.

VIII. CONCLUSION

Payment channel networks (PCNs) have emerged as successful scaling solutions for cryptocurrencies. However, path-based protocols are tailored to payments, excluding novel and interesting non-payment applications such as Discreet Log Contracts, while creating direct PCs on-demand is expensive, slow, and infeasible on a large scale. VCs are among the most promising solutions. We show that all existing UTXO-

based constructions are vulnerable to the Domino attack, which fundamentally undermines the underlying PCN itself.

Hence we introduce a new VC design, the first one to be secure against the Domino attack, besides the only one achieving path privacy and a time-based fee model. Our performance analysis demonstrates that Donner is more efficient: It only requires a single on-chain transaction to solve disputes, as opposed to a number that is linear in the path length, and the storage overhead is constant too, as opposed to linear.

Overall, Donner offers an easy-to-adopt, LN-compatible VC construction enabling new applications such as Discreet Log Contracts or fast and direct micropayments, without the need to create a direct PC. Unlike the underlying PCNs, the VCs are not susceptible to liveness and privacy attacks by the intermediaries and do not require fees per payment.

Acknowledgements. This work has been supported by the European Research Council (ERC) under the Horizon 2020 research (grant 771527-BROWSEC); by the Austrian Science Fund (FWF) through the projects PROFET (grant P31621) and the project W1255-N23; by the Austrian Research Promotion Agency (FFG) through the Bridge-1 project PR4DLT (grant 13808694) and the COMET K1 SBA and COMET K1 ABC; by the Vienna Business Agency through the project Vienna Cybersecurity and Privacy Research Center (VISP); by CoBloX Labs; by the Austrian Federal Ministry for Digital and Economic Affairs, the National Foundation for Research, Technology and Development and the Christian Doppler Research Association through the Christian Doppler Laboratory Blockchain Technologies for the Internet of Things (CDL-BOT); by the National Science Foundation (NSF) under grant CNS-1846316; by Madrid regional government as part of the program S2018/TCS-4339 (BLOQUES-CM) co-funded by EIE Funds of the European Union; by the project HACRYPT (N00014-19-1-2292); by grant IJC2020-043391-I/MCIN/AEI/10.13039/501100011033 European Union NextGenerationEU/PRTR; PRODIGY Project (TED2021-132464B-I00) funded MCIN/AEI/10.13039/501100011033/ and the European Union NextGenerationEU/PRTR; by SCUM Project (RTI2018-102043-B-I00) MCIN/AEI/10.13039/501100011033/ERDF A way of making Europe.

REFERENCES

- [1] "Donner vc evaluation of the communication overhead," 2021, https://github.com/donner-vc/overhead.
- [2] "Bitcoin avg. transaction fee historical chart," Jan. 2022, https://bitinfocharts.com/comparison/bitcoin-transactionfees.html.
- [3] "Bitcoin rich list," Jan. 2022, https://bitinfocharts.com/top-100-richest-bitcoin-addresses.html.
- [4] "Bolt #2: Peer protocol for channel management," Mar. 2022, https://github.com/lightning/bolts/blob/master/02-peer-protocol.md# rationale-7.
- [5] "Ln snapshot," Jan. 2022, https://ln.fiatjaf.com/.
- [6] "Simulation of domino attack," 2022, https://github.com/donner-vc/ simulation.
- [7] L. Aumayr, O. Ersoy, A. Erwig, S. Faust, K. Hostáková, M. Maffei, P. Moreno-Sanchez, and S. Riahi, "Bitcoin-Compatible Virtual Channels," in *IEEE Security and Privacy*, 2021.
- [8] —, "Generalized channels from limited blockchain scripts and adaptor signatures," in *Asiacrypt*, 2021.

- [9] L. Aumayr, P. Moreno-Sanchez, A. Kate, and M. Maffei, "Blitz: Secure Multi-Hop Payments Without Two-Phase Commits," in *USENIX Security*, 2021.
- [10] C. Badertscher, U. Maurer, D. Tschudi, and V. Zikas, "Bitcoin as a transaction ledger: A composable treatment," in *Advances in Cryptology CRYPTO*, vol. 10401, 2017, pp. 324–356.
- [11] I. Bentov and R. Kumaresan, "How to use bitcoin to design fair protocols," in CRYPTO, 2014.
- [12] C. Burchert, C. Decker, and R. Wattenhofer, "Scalable funding of bitcoin micropayment channel networks," in *Stabilization, Safety, and Security of Distributed Systems*, 2017, pp. 361–377.
- [13] J. Camenisch and A. Lysyanskaya, "A formal treatment of onion routing," in Advances in Cryptology CRYPTO, 2005, pp. 169–187.
- [14] R. Canetti, Y. Dodis, R. Pass, and S. Walfish, "Universally composable security with global setup," in *TCC*, vol. 4392, 2007, pp. 61–85.
- [15] M. M. Chakravarty, J. Chapman, K. MacKenzie, O. Melkonian, M. Peyton Jones, and P. Wadler, "The extended utxo model," in FC. Springer, 2020, pp. 525–539.
- [16] G. Danezis and I. Goldberg, "Sphinx: A compact and provably secure mix format," in *IEEE Security and Privacy*, 2009.
- [17] "DLC over Lightning," [dlc-dev] Mailing List, 2021, available at https://mailmanlists.org/pipermail/dlc-dev/2021-November/000091.html.
- [18] T. Dryja, "Discreet Log Contracts," 2017, available at https://adiabat.github.io/dlc.pdf.
- [19] S. Dziembowski, L. Eckey, S. Faust, J. Hesse, and K. Hostáková, "Multi-party Virtual State Channels," in *Eurocrypt*, 2019, pp. 625–656.
- [20] S. Dziembowski, L. Eckey, S. Faust, and D. Malinowski, "Perun: Virtual payment hubs over cryptocurrencies," in 2019 IEEE Symposium on Security and Privacy (SP). IEEE, 2019, pp. 106–123.
- [21] S. Dziembowski, S. Faust, and K. Hostáková, "General State Channel Networks," in *Computer and Communications Security, CCS*, 2018.
- [22] C. Egger, P. Moreno-Sanchez, and M. Maffei, "Atomic multi-channel updates with constant collateral in bitcoin-compatible payment-channel networks," in ACM CCS, 2019, p. 801–815.
- [23] S. Goldwasser, S. Micali, and R. L. Rivest, "A digital signature scheme secure against adaptive chosen-message attacks," *SIAM Journal on computing*, vol. 17, no. 2, pp. 281–308, 1988.
- [24] J. Harris and A. Zohar, "Flood & loot: A systemic attack on the lightning network," in *Proceedings of the 2nd ACM Conference on Advances in Financial Technologies*, ser. AFT '20, 2020.
- [25] M. Jourenko, M. Larangeira, and K. Tanaka, "Lightweight Virtual Payment Channels," in 19th International Conference on Cryptology and Network Security (CANS), 2020.
- [26] G. Kappos, H. Yousaf, A. Piotrowska, S. Kanjalkar, S. Delgado-Segura, A. Miller, and S. Meiklejohn, "An empirical analysis of privacy in the lightning network," in FC, 2021, pp. 167–186.
- [27] J. Katz, U. Maurer, B. Tackmann, and V. Zikas, "Universally composable synchronous computation," in *Theory of Cryptography TCC*, A. Sahai, Ed., vol. 7785, 2013, pp. 477–498.
- [28] A. Kiayias and O. S. T. Litos, "Elmo: Recursive virtual payment channels for bitcoin," https://eprint.iacr.org/2021/747.
- [29] C. Kuhn, M. Beck, and T. Strufe, "Breaking and (partially) fixing provably secure onion routing," in 2020 IEEE Symposium on Security and Privacy (SP). IEEE, 2020, pp. 168–185.
- [30] G. Malavolta, P. Moreno-Sanchez, A. Kate, M. Maffei, and S. Ravi, "Concurrency and privacy with payment-channel networks," in ACM CCS, 2017.
- [31] G. Malavolta, P. Moreno-Sanchez, C. Schneidewind, A. Kate, and M. Maffei, "Anonymous multi-hop locks for blockchain scalability and interoperability," in NDSS Symposium, 2019.
- [32] A. Miller, I. Bentov, R. Kumaresan, and P. McCorry, "Sprites: Payment channels that go faster than lightning," *CoRR*, vol. abs/1702.05812, 2017. [Online]. Available: http://arxiv.org/abs/1702.05812
- [33] "Perun network," 2020, https://perun.network/.
- [34] J. Poon and T. Dryja, "The Bitcoin Lightning Network: Scalable Off-Chain Instant Payments," Jan. 2016, draft version 0.5.9.2, available at https://lightning.network/lightning-network-paper.pdf.

- [35] M. Romiti, F. Victor, P. Moreno-Sanchez, P. S. Nordholt, B. Haslhofer, and M. Maffei, "Cross-layer deanonymization methods in the lightning protocol," in FC. Springer, 2021, pp. 187–204.
- [36] S. Roos, P. Moreno-Sanchez, A. Kate, and I. Goldberg, "Settling payments fast and private: Efficient decentralized routing for path-based transactions," in NDSS Symposium, 2018.
- [37] V. Sivaraman, S. B. Venkatakrishnan, K. Ruan, P. Negi, L. Yang, R. Mittal, G. C. Fanti, and M. Alizadeh, "High throughput cryptocurrency routing in payment channel networks," in NSDI, 2020, pp. 777–796.
- [38] S. Tochner, A. Zohar, and S. Schmid, "Route hijacking and dos in offchain networks," ser. AFT, 2020.
- [39] N. Van Saberhagen, "Cryptonote v 2.0 (2013)," URL: https://web.archive.org/web/20201028121818/https://cryptonote. org/whitepaper.pdf. White Paper.

APPENDIX A WHEN TO USE VIRTUAL CHANNELS

In the state of the art on off-chain protocols, we can distinguish between generic 2-party applications and simple payments. The former require a direct channel between the parties and therefore it is interesting to compare VCs and direct PCs in this setting. In the latter, PCNs have already been shown to offer improvements over constructing a direct channel and therefore it is worth to compare VC against PCN payments. Next, we highlight use cases of VCs in these two settings.

VCs vs PCs for 2-party applications. Imagine that two arbitrary users that do not share a PC or a VC decide to execute a 2-party application between them. The first disadvantage of using a PC over a VC is that over their lifespan they would pay twice as many fees per on-chain transaction (i.e., to open and close the channel). At the current average Bitcoin transaction cost of 4100 satoshi (or 0.000041 BTC or 1.73 USD), the overall cost would be 8200 satoshi (3.46 USD).

Since VCs are currently not being used in practice, there is no fee model for them. To put the cost of opening a VC into perspective, we can compare it to payments over the PCN. Say Alice and Bob are connected by a path of payment channels that has 3 hops (we take the average shortest distance of a current LN snapshot). Taking the current average fees of the LN, and, say, an average transaction amount of 50,000 satoshi (21.10 USD), Alice and Bob could perform 1115 payments in the LN for the same fee of 8200 satoshi (3.46 USD). This means that in this example, the fees paid to intermediaries for operating a VC, i.e., opening and closing, is cheaper in terms of fees, if these VC operating fees are less than the fees of 1115 LN payments.

More generally, we can compare the cost of VC versus PC as follows. We introduce x as a factor by which VCs are more expensive than PCN payments. A VC channel is cheaper if $l \cdot (\mathsf{BF} + \mathsf{RF} \cdot a) \cdot x < 2 \cdot \mathsf{TF}$ holds, where l is the number of hops in the path between the two VC endpoints. Further BF and RF are the two types of fees charged in PCN implementation such as the LN, where BF is a base fee charged by intermediaries for forwarding payments and RF a relative fee based on the payment amount. We compare this to the transactions fee on-chain TF, paid twice in the lifespan of a PC. For instance, taking the concrete values from the example above we can write the following: $3 \cdot (1 + 0.000029 \cdot a) \cdot x < 8200$.

Secondly, creating direct PCs on-demand for applications such as Discreet Log Contracts instead of VCs is again

not scalable. Doing so would incur a continuous on-chain transaction load for opening and closing channels. This is against the purpose of PCs and PCNs, which aim at reducing the on-chain load.

Finally, and perhaps still more importantly, it is not possible to open a short-lived PC, since it requires to wait for the confirmation of the funding transaction on the blockchain, which is around 1 hour in Bitcoin. So for applications that are time-critical, direct PCs are not an option. Applications such as betting on a sports event, say, half an hour before they end are simply impossible with direct PCs.

VCs vs PCN payments. Due to the limited transaction size in Bitcoin, current Lightning channels are limited to hold 483 concurrent payments, which becomes especially critical in a micropayment setting. VCs can be used to overcome this issue. Simply, instead of a payment, an output can be used to collateralize a VC, which in turn can be used to again hold 483 payments or further VCs, effectively helping to mitigate this limitation.

In terms of fees, VCs are more desirable than payments over a PCN in the context of micropayments. This is due to the fact that in a PCN, the intermediaries charge a fee for every payment, while for a VC, the fee is charged only once. We can therefore say that a VC is cheaper, if the (simplified) inequality $l \cdot (\mathsf{BF} + \mathsf{RF} \cdot a) \cdot x < l \cdot (n \cdot \mathsf{BF} + \mathsf{RF} \cdot a)$ holds, where similar to above we use the base fee BF and relative fee RF of the LN. a is the sum of the amounts of all micropayments, n the number of micropayments and x again the factor by which a VC is more expensive than a payment. We stress that for any given x there is a number of payments n, such that the use of VC becomes cheaper than payments over the PCN, because the base fee BF is paid for each of the n micropayments in the PCN setting and only once in the VC setting.

Offline users. Routing multi-hop payments (MHPs) through the network requires active participation from the intermediaries. However, users may want to go offline and then cannot route MHPs. To still lend their capacity in a productive way and generate some fees, they can allow other nodes to build a VC over them, using watchtowers to ensure their balance.

1. Application scenario: Bootstrapping

According to a recent Lightning Network (LN) snapshot, the average number of channels per node is 7.8. This means that, on average, the bootstrapping of a newly created node in the LN costs (rounding up) 8 transactions posted on-chain, i.e., one funding transaction per channel. Additional 8 transactions need to be posted on-chain when such channels are closed. VCs can reduce the on-chain bootstrapping cost of a new node in the LN. In particular, given that the LN is a connected component and assuming that each channel has enough capacity in both directions, one can open only one payment channel holding all the funds of the user and leverage it then to open a virtual channel to the other 7 nodes, thereby minimizing the overhead on-chain.

The results of our back-of-the-envelop calculations are shown in Table IV. We exclude Elmo here, as it does not provide functionality to close virtual channels off-chain. Here we assume that there exists 4 intermediate channels to create

each VC since the average shortest path length in our snapshot of the LN is 3.4, and take the results from Table III to count the number of transactions. These results show that VCs effectively move the on-chain overhead to the off-chain setting for bootstrapping, making the PCNs an attractive and cheap layer-2 solution: A user can use a single but expensive on-chain operation to put all its funds over a single channel to a well-connected node and then create many and cheap virtual channels to any frequent counterparties over the PCN topology. By doing that, the user additionally gains in liveness and privacy guarantees as VCs in Donner are not susceptible to the corresponding attacks by the intermediaries.

APPENDIX B EXTENDED COMPARISON AND DISCUSSION

1. Extended comparison to the state of the art in VCs

Dziembowski et al. [20] proposed the first construction of VCs over a single intermediary. Recursive constructions [21] followed up allowing for creating VCs on top of other VCs (or a pair composed of a VC and a PC), thereby supporting arbitrarily many intermediaries. Dziembowski et al. [19], [33] further extended the expressiveness of VCs proposing the notion of multi-party VCs, where a set of n participants build an nparty channel recursively from their pair-wise payment/virtual channels. Unfortunately, all the aforementioned constructions rely on the expressiveness of Turing-complete scripting languages such as that of Ethereum and are based on the account model instead of Unspent Transaction Output (UTXO) model; thus, they are incompatible with many of the cryptocurrencies available today, including Bitcoin itself. Aumayr et al. [7] have later shown how to design a Bitcoin-compatible VC through a carefully crafted cryptographic protocol in the UTXO model, supporting however only one intermediary.

Jourenko et al. [25] have recently introduced the first Bitcoin-compatible construction over multiple intermediaries, called Lightweight Virtual Payment Channels (LVPC), where a VC over one hop is applied recursively to achieve a VC between two users separated by a path of any length. More recently, Kiayias and Litos have introduced Elmo [28], a VC construction that does not rely on creating intermediate VCs, by instead relying on scripting functionalty not present in Bitcoin, i.e., the opcode ANYPREVOUT. In Table V we compare Donner to existing VC protocols, including those that rely on a Turing-complete scripting language or are limited to a single intermediary.

2. Extended discussion

Deterring the Domino attack with fees. One might think that the Domino attack could deterred by fees. I.e., intermediaries charge fees high enough to be compensated for having to close and reopen their channel, as well as having to claim the

TABLE IV: Bootstrapping cost comparison

	no VCs		LVPC [25]		Donner	
on-/off-chain	on	off	on	off	on	off
connecting to the network	8	16	1	147	1	126
disconnecting honestly	8	0	1	84	1	84
disconnecting forcefully	8	0	120	0	8	0

collateral put into the VC, in total at least three transaction per intermediary, in addition to the fees charged for the VC usage. It becomes clear, that this is an infeasible deterrence strategy and is in opposition to the aim of VCs to provide scalable and cheap payments: No user would pay three times an on-chain fee per intermediary for a VC. They would simply post an on-chain transaction or open a new direct PC.

Unidirectionally funded. Similar to current PCs in the Lightning Network, our VCs are only funded by U_0 , whom we call the sending endpoint or sender. User U_n is the receiving endpoint or receiver and the intermediaries are $\{U_i\}_{i\in[1,n-1]}$. Even though the VC is only funded by U_0 , once some money has been moved, they can use the channel also in the other direction. Moreover, if they want to have a channel funded from both endpoints, they can simply construct another channel from U_n to U_0 .

Choosing the lifetime. The lifetime T is chosen by the two endpoints of the VC, depending on how long they plan to use the VC. They propose this to the intermediaries who can, based on this time and the amount they need to lock as a collateral, charge a fee. Note that this T has to be larger than the time it takes to settle the Blitz contracts, $T \geq 3\Delta + t_c$, where Δ is an upper bound on the time it takes for a valid transaction to appear on the ledger (i.e., modelling the block delay as mentioned in Section II) and t_c is the time it takes to close a channel. Intermediaries can prolong the lifetime if they agree and they can charge a fee based on time and amount.

Properties inherited from Blitz. The fee mechanism of Blitz can be reused here as well, i.e., the intermediary nodes forward fewer coins than they receive. Additionally, the outputs ϵ of tx^{vc} represent a small number. Since they cannot be 0, they are the smallest possible value, one dust (546 satoshi), i.e., something that is insignificant in value to the sender. If a VC is closed (honestly) before the lifetime expires, parties do not need to wait until the lifetime expires to unlock their money. They can unlock it right away by using the *fast track* mechanism of Blitz. We refer the reader for these details to [9]. Finally, reusing the stealth address and onion routing mechanism as in [9] we achieve our desired privacy properties.

APPENDIX C OPERATION EXAMPLES

To illustrate the different operations for different VC protocols as examples, we provide the following figures. For rooted VCs, we show the construction in Figure 5 in Section II. We further show the offload operation in Figure 9, which coincides with the outcome of the Domino attack example in Section III. For Donner, we show the full construction in Figure 10 and the offload operation in Figure 11

APPENDIX D EXTENDED BACKGROUND

1. Transaction graphs

In this section we give a more in-depth explanation and example (Figure 12) of our transaction graph notation. Rounded rectangles represent transactions, if they have a single border it means they are off-chain, with a double border on-chain. Incoming arrows to a transaction represent its inputs. The

TABLE V: Comparison to other virtual channel protocols. We denote *dispute* as the case where a party needs to enforce their VC funds or be compensated. In the UTXO case, this means offloading. * by synchronizing all channels, this time can be reduced to $\Theta(log(n))$. † for single-hop constructions n is constant, however, since the action/storage overhead/time delay is per user, we write $\Theta(n)$. † This depends on using indirect/direct dispute.

.... |

	Perun [20]	GSCN [21]	MPVC [19]	BCVC-V/BCVC-NV [7]	LVPC [25]	Elmo [28]	Donner
Scripting req.	Ethereum	Ethereum	Ethereum	Bitcoin	Bitcoin	Bitcoin + ANYPREVOUT	Bitcoin
Multi-hop	no	yes	yes	no	yes	yes	yes
Domino attack	no	no	no	yes	yes	yes	no
Path privacy	no	no	no	no	no	no	yes
Storage Overhead per party	$\Theta(n)^{\dagger}$	$\Theta(n)^*$	$\Theta(n)^*/\Theta(1)^{\ddagger}$	$\Theta(n)^{\dagger}$	$\Theta(n)^*$	$\Theta(n^3)$	$\Theta(1)$
Time-based fee model	yes	yes	yes	no/yes	no	no	yes
Unlimited lifetime	no	no	no	yes/no	no	yes	yes
Off-chain closing	yes	yes	yes	yes	yes	no	yes
Dispute: txs on-chain	1	1	1	$\Theta(n)^{\dagger}$	$\Theta(n)$	$\Theta(n)$	1
Dispute: time delay	$\Theta(n)^\dagger$	$\Theta(n)^*$	$\Theta(n)/1^{\ddagger}$	$\Theta(n)^{\dagger}$	$\Theta(n)^*$	$\Theta(n)^*$	1

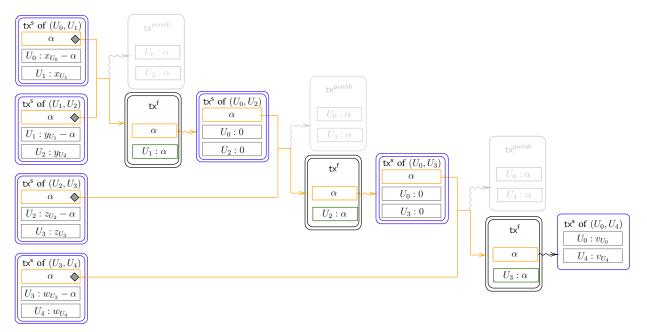


Fig. 9: Illustration showing the transactions that go on-chain in case of offloading, an operation that can be forced by a malicious enduser in the Domino attack, forcing all underlying channels to be closed.

boxes within transactions denote outputs, the outgoing arrows define how an output can be spent.

More specifically, below an arrow we write who can spend the coins. This is usually a signature that verifies w.r.t. one or more public keys, which we denote as OneSig(pk) or MultiSig($pk_1, pk_2, ...$). Above the arrow, we write additional conditions for how an output can be spent. This could be any script supported by the scripting language of the underlying blockchain, but in this paper we only use relative and absolute time-locks. For the former, we write RelTime(t) or simply +t, which signifies that the output can be spent only if at least t rounds have passed since the transaction holding this output was accepted on the blockchain. Similarly, we write AbsTime(t) or simply > t for absolute time-locks, which means that the transaction can be spent only if the blockchain is at least t blocks long. A condition can be a disjunction of subconditions $\phi = \phi_1 \vee ... \vee \phi_n$, which we denote as a diamond shape in the output box, with an outgoing arrow for each subcondition. A conjunction of subconditions is simply

written as $\phi = \phi_1 \wedge ... \wedge \phi_n$.

2. Synchronization example

A multi-hop payment (MHP) allows to transfer coins from U_0 to U_n through $\{U_i\}_{i\in[1,n-1]}$ in a secure way, that is, ensuring that no intermediary is at risk of losing money. A mechanism synchronizing all channels on the path is required for a payment, such that each channel is updated to represent the fact that α coins moved from left to right. We give an example of what we mean in Figure 13.

APPENDIX E EXTENDED MACROS, PREREQUISITES AND PROTOCOL

In this section, discuss the prerequisites *stealth addresses* and *onion routing*. We give extended pseudo-code for the used subprocedures used in our protocol, both in the pseudocode definition given in Section V and in the formal model in Appendix F.3, Appendix F.4 and Appendix F.5. To be transparent

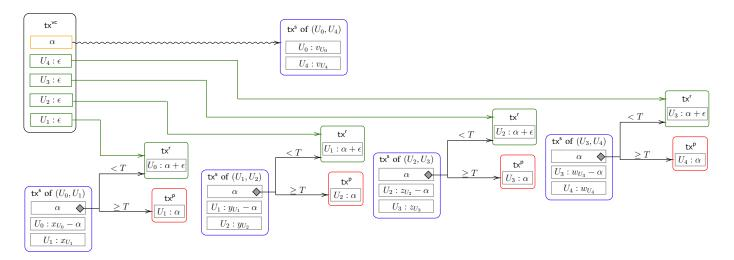


Fig. 10: Illustration of a Donner VC of U_0 and U_4 via U_1 , U_2 and U_3 .

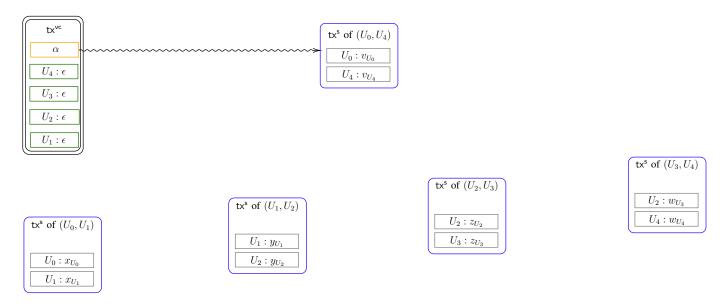


Fig. 11: Illustration of the offload operation for a Donner VC. Note that the underlying PCs remain open and only one transaction goes on-chain: tx^{vc} .

about the similarities to [9] and highlight the novelties of this work, we mark the latter in green . Further, we spell out the full protocol pseudocode, including the parts taken from. For the protocol see Figure 16, for the two party protocols used therein see Figure 17. To be transparent about the similarities to [9] and highlight the novelties of this work, we mark the latter in green color.

```
\frac{\text{Subprocedures}}{\text{checkTxIn}(\mathsf{tx}^{\mathsf{in}}, n, U_0, \alpha):}
1) Check that \mathsf{tx}^{\mathsf{in}} is a transaction on the ledger \mathcal{L}.
2) If \mathsf{tx}^{\mathsf{in}}.\mathsf{output}[0].\mathsf{cash} \geq n \cdot \epsilon + \alpha and \mathsf{tx}^{\mathsf{in}}.\mathsf{output}[0].\phi = \mathsf{OneSig}(U_0'), that is spendable by an unused address of U_0, return \top. Otherwise, return \bot. When using this transaction (to
```

fund tx^{vc}), the sender will pay any superfluous coins back to a

 $\underline{\text{genTxVc}(U_0, \text{channelList}, \text{tx}^{\text{in}})}:$

1) Let outputList $:= \emptyset$ and rList $:= \emptyset$

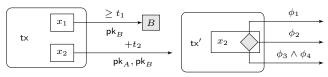


Fig. 12: (Left) Transaction tx has two outputs, one of value x_1 that can be spent by B (indicated by the gray box) with a transaction signed w.r.t. pk_B at (or after) round t_1 , and one of value x_2 that can be spent by a transaction signed w.r.t. pk_A and pk_B but only if at least t_2 rounds passed since tx was accepted on the blockchain. (Right) Transaction tx' has one input, which is the second output of tx containing x_2 coins and has only one output, which is of value x_2 and can be spent by a transaction whose witness satisfies the output condition $\phi_1 \vee \phi_2 \vee (\phi_3 \wedge \phi_4)$. The input of tx is not shown.

$$U_0 = \frac{7,12}{3,16} U_1 = \frac{8,2}{4,6} U_2 = \frac{11,7}{7,11} U_3 = \frac{9,0}{5,4} U_4$$

Fig. 13: Example of a MHP in a PCN. Here, U_0 pays 4 coins (disregarding any fees) to U_4 , via U_1 , U_2 and U_3 . The lines represent payment channels. We write balances as (x, y), where x is the balance of the user on the right, and y the balance of the user on the left. Above we write the channel balances before and below after the payment. In an MHP, this change of balance should happen atomically in every channel (or not at all).

- 2) For every channel γ_i in channelList:
 - $(\mathsf{pk}_{\widetilde{U_i}}, R_i) \leftarrow \mathsf{GenPk}(\gamma_i.\mathsf{left}.A, \gamma_i.\mathsf{left}.B)$
 - outputList outputList \cup $(\epsilon, \mathsf{OneSig}(\mathsf{pk}_{\widetilde{tL}}) \land$ $RelTime(t_c + \Delta))$
 - rList := $\stackrel{.}{\mathsf{rList}} \cup \stackrel{.}{R_i}$
- 3) Let $\mathcal{P}:=\{\gamma_i.\mathsf{left},\gamma_i.\mathsf{right}\}_{\gamma_i\in\mathsf{channelList}}$ and let nodeList be a list, where \mathcal{P} is sorted from sender to receiver. Let $n:=|\mathcal{P}|$.
- 4) Shuffle outputList and rList.
- 5) Let $tx^{vc} := (tx^{in}.output[0], outputList)$
- 6) Create a list $[\mathsf{msg}_i]_{i \in [0,n]}$, where $\mathsf{msg}_i := \mathcal{H}(\mathsf{tx}^\mathsf{vc})$
- 7) onion \leftarrow CreateRoutingInfo(nodeList, [msg_i]_{i∈[0,n]}) 8) Return (tx^{vc}, rList, onion)

genState $(\alpha_i, T, \overline{\gamma_i})$:

- 1) For the users $U_i := \overline{\gamma_i}$.left = and $U_{i+1} := \overline{\gamma_i}$.right, create the output vector $\theta_i := (\theta_0, \theta_1, \theta_2)$, where
 - $\begin{array}{lll} \bullet \ \theta_0 & := & (\alpha_i, (\mathsf{MultiSig}(U_i, U_{i+1}) & \wedge & \mathsf{RelTime}(T)) \\ & (\mathsf{OneSig}(U_{i+1}) \wedge \mathsf{AbsTime}(T))) \\ \bullet \ \theta_1 & := & (x_{U_i} \alpha_i, \mathsf{OneSig}(U_i)) \\ \bullet \ \theta_2 & := & (x_{U_{i+1}}, \mathsf{OneSig}(U_{i+1})) \end{array}$

where x_{U_i} and $x_{U_{i+1}}$ is the amount held by U_i and U_{i+1} in

the channel, respectively.

2) Let tx_i^{state} be a channel transaction carrying the state with $\mathsf{tx}^{\mathsf{state}}.\mathsf{output} = \vec{\theta_i}. \text{ Return } \mathsf{tx}_i^{\mathsf{state}}.$

checkTxVc($U_i, a, b, \mathsf{tx}^{\mathsf{vc}}, \mathsf{rList}, \mathsf{onion}_i$):

- 1) $x := \mathsf{GetRoutingInfo}(\mathsf{onion}_i, U_i)$. If $x = \bot$, return \bot . If U_i is the receiver and $x = \mathcal{H}(\mathsf{tx}^{\mathsf{vc}})$, return $(\top, \top, \top, \top, \top)$. Else, if $x \neq (U_{i+1}, \mathcal{H}(\mathsf{tx}^{\mathsf{vc}}), \mathsf{onion}_{i+1})$, return \bot .

 2) For all outputs $(\mathsf{cash}, \phi) \in \mathsf{tx}^{\mathsf{vc}}$ output except output with index
- 0 it must hold that:

- $\begin{array}{l} \bullet \ \ \, {\rm cash} = \epsilon \\ \bullet \ \ \, \phi = {\rm OneSig}({\rm pk}_x) \wedge {\rm RelTime}(t_{\rm c} + \Delta) \ \, {\rm for \ some \ \, identity \ \, pk}_x \\ \end{array}$
- 3) For exactly one output $\theta_{\epsilon_i} := (\epsilon, \mathsf{OneSig}(U_i) \land$ $RelTime(t_c + \Delta)) \in tx^{\hat{vc}}$.output and one element $R_i \in rList$
 - \bullet Let $\mathsf{pk}_{\widetilde{U_i}}$ be the corresponding public key of $\mathsf{OneSig}(\widetilde{U_i})$
 - $\mathsf{sk}_{\widetilde{U_i}} := \mathsf{GenSk}(a,b,\mathsf{pk}_{\widetilde{U_i}},R_i)$ must be the corresponding secret key of $\mathsf{pk}_{\widetilde{U_i}}$
- 4) If the checks in 2 or 3 do not hold, return \bot 5) Return $(\operatorname{sk}_{\widetilde{U_i}}, \theta_{\epsilon_i}, R_i, U_{i+1}, \operatorname{onion}_{i+1})$

Subprocedures used exclusively in UC model

$createMaps(U_0, nodeList, tx^{in}, \alpha)$:

- 1) For every $U_i \in \mathsf{nodeList} \setminus U_n$ do:
 - $(\mathsf{pk}_{\widetilde{U_i}}, R_i) \leftarrow \mathsf{GenPk}(U_i.A, U_i.B)$
 - $\mathsf{outputMap}(U_i) := (\epsilon, \mathsf{OneSig}(\mathsf{pk}_{\widetilde{U_i}}) \land \mathsf{RelTime}(t_\mathsf{c} + \Delta))$
 - $\mathsf{rMap}(U_i) := R_i$
- 2) rList = rMap.values().shuffle()
- 3) Let $\theta_{vc} := (\alpha, \mathsf{MultiSig}(U_0, U_n))$
- $(tx^{in}.output[0], [\theta_{vc}, outputMap.values()$.shuffle()])
- 5) Create a map stealthMap that stores for every user U_i that is a key in outputMap the corresponding output of txvc corresponding to output $Map(U_i)$
- Create two empty lists ∅ named msgList, userList
- 7) For every $U_i \in \text{nodeList from } U_n \text{ to } U_0 \text{ (in descending order):}$
 - Append $[\mathcal{H}(\mathsf{tx}^{\mathsf{vc}})]$ to msgList

 - Prepend $[U_i]$ to userList. onion_i := CreateRoutingInfo(userList, msg)
 - onions $(U_i) := onion_i$
- 8) Return (tx^{vc}, onions, rMap, rList, stealthMap) genStateOutputs $(\overline{\gamma_i}, \alpha_i, T)$:

- 1) Let $\vec{\theta_i'} := \overline{\gamma_i}$ st be the current state of the channel $\overline{\gamma_i}$. 2) Let $U_i := \overline{\gamma_i}$ left = and $U_{i+1} := \overline{\gamma_i}$ right. 3) $\vec{\theta_i'}$ consists of the outputs $\theta_{U_i}' := (x_{U_i}, \mathsf{OneSig}(U_i))$ and $\theta'_{U_{i+1}} := (x_{U_{i+1}}, \mathsf{OneSig}(U_{i+1}))$ holding the balances of the two users^a. If $x_{U_i} < \alpha_i$, return \perp
- 4) Create the output vector $\vec{\theta}_i := (\theta_0, \theta_1, \theta_2)$, where
 - $:= (\alpha_i, (\mathsf{MultiSig}(U_i, U_{i+1}) \land \mathsf{RelTime}(T)) \lor$ $\begin{array}{l} \text{OneSig}(U_{i+1}) \wedge \mathsf{AbsTime}(T))) \\ \bullet \ \theta_1 := (x_{U_i} - \alpha_i, \mathsf{OneSig}(U_i)) \\ \bullet \ \theta_2 := (x_{U_{i+1}}, \mathsf{OneSig}(U_{i+1})) \end{array}$
- 5) Return θ_i .

genNewState $(\overline{\gamma_i}, \alpha_i', T)$:

- 1) Let $\vec{\theta_i} := \overline{\gamma_i}$.st.
- 2) Let $\alpha_i := \theta_i[0]$.cash
- 3) Set $\theta_0 := (\alpha_i', \vec{\theta_i}[0].\phi)$
- 4) Set $\theta_1 := (\vec{\theta}[1]. \mathsf{cash} + \alpha_i \alpha_i', \vec{\theta_i}[1]. \phi)$
- 5) Set $\theta_2 := \vec{\theta_i}[2]$
- 6) Return vector $\vec{\theta}_i' := (\theta_0, \theta_1, \theta_2)$

genRefTx $(\theta, \theta_{\epsilon_i}, U_i)$:

- 1) Create a transaction tx_i^r with $\mathsf{tx}_i^\mathsf{r}.\mathsf{input} := [\theta, \theta_{\epsilon_i}]$ and $\mathsf{tx}_i^\mathsf{r}.\mathsf{output} := (\theta.\mathsf{cash} + \theta_{\epsilon_i}.\mathsf{cash}, \mathsf{OneSig}(U_i)).$
- 2) Return tx

$genPayTx(\theta, U_{i+1})$:

- 1) Create a transaction tx_i^p with tx_i^p .input := $[\theta]$ and $\mathsf{tx}_{i}^{\mathsf{p}}.\mathsf{output} := (\theta.\mathsf{cash}, \mathsf{OneSig}(U_{i+1})).$
- 2) Return tx_i^p

^aPossibly other outputs $\{\theta_j'\}_{j\geq 0}$ could also be present in this state. They, along with the off-chain objects there (e.g., other payments) would have to be recreated in the new state while adapting the index of the output these objects are referring to. For simplicity, we say this here in prose and omit it in the protocol, only handling the two outputs mentioned.

1. Example graphs for recursive VC

In this section, we show in Figure 14 and Figure 15 two example graphs that illustrate the different ways that one could recursively create a multi-hop VC using VC with a single intermediary as a building block.

2. Prerequisities

Stealth addresses. In order to hide the underlying path, we use stealth addresses [39] for the outputs in the transaction tx^vc . On a high level, every user U controls two private keys a and b. The respective public keys A and B are publicly known. A sender can use these public keys controlled by U to create a new public key P and a value R. The user U and only the user U knowing a and b can use R, P together with a and b to construct the private key p. In particular, also the sender is unaware of p. This new one-time public key is unlinkable to U by anyone observing only R and P [39].

Onion routing. Like in the Lightning Network, we rely on onion routing [29] techniques like Sphinx [16] to allow users communicate anonymously with each other. This allows users to route the VC correctly through the desired path, while ensuring that intermediaries remain oblivious to the path except for their direct neighbors. On a high level, an onion is a layered encryption of routing information and a payload. Each user in turn can peel off one layer, revealing the next user on the path, the payload meant for the current user and another onion, which is designated for the next user. For simplicity, we use onion routing by calling the following two functions: $\texttt{onion} \; \leftarrow \; \mathsf{CreateRoutingInfo}(\{U_i\}_{i \in [1,n]}, \{\mathsf{msg}_i\}_{i \in [1,n]}) \; \; \mathsf{gen-}$ erates an onion using the public keys of users $\{U_i\}_{i\in[1,n]}$ on the path, while the procedure $\mathsf{GetRoutingInfo}(\mathsf{onion}_i, U_i)$ returns the tuple $(U_{i+1}, \mathsf{msg}_i, \mathsf{onion}_{i+1})$ when called by the correct user U_i , or \perp otherwise.

APPENDIX F UC MODELING

For our formal security analysis, we utilize the global UC framework (GUC) [14]. In contrast to the standard Universal Composability (UC) framework, the GUC allows for a global setup, which in turn we use for modelling the blockchain as a global ledger. In this section, we go over some preliminaries and notation before presenting the ideal functionality. Note that our formal model follows closely [7]–[9], [19]–[21].

1. Preliminaries, communication model and threat model

A protocol Π is executed between a set of parties $\mathcal P$ and runs in the presence of an adversary $\mathcal A$, who receives as input a security parameter $\lambda \in \mathbb N$ along with an auxiliary input $z \in \{0,1\}^*$. $\mathcal A$ can corrupt any party $P_i \in \mathcal P$ at the beginning of the protocol execution, i.e., a static corruption model. Corrupting a party P_i means that $\mathcal A$ takes control over P_i and learns its internal state. The parties and the adversary $\mathcal A$ take their input from the *environment* $\mathcal E$, a special entity which represents everything external to the protocol execution. Additionally, $\mathcal E$ observes the messages that are output by the parties of the protocol.

In our model, we assume a synchronous communication network with computation happening in rounds, which allows for a more natural arguing about time. This abstraction of computational rounds is formalized in the ideal functionality \mathcal{G}_{clock} [27], which represents a global clock, that proceeds to the next round if all honest parties indicate that they are ready to do so. This means that every entity always knows the given round.

Further, we assume that parties communicate via authenticated channels with guaranteed delivery after precisely one round. This is modeled by the ideal functionality \mathcal{F}_{GDC} : If a party P sends a message to party Q in round t, then Q receives that message in the beginning of round t+1 and knows that the message was sent by P. Note that the adversary \mathcal{A} is capable of reading the content of every message that is sent and can reorder messages that are sent in the same round, but cannot drop, modify or delay messages. For a formal definition of \mathcal{F}_{GDC} we refer to [19].

In contrast to this communication between parties of \mathcal{P} which takes one round, all other communication, that involves for instance the adversary \mathcal{A} or the environment \mathcal{E} , takes zero rounds. Further, every computation that a party executes locally takes zero rounds as well.

2. Ledger and channels

We use the global ideal functionality \mathcal{G}_{Ledger} to model a UTXO based blockchain, parameterized by Δ , an upper bound on the number of rounds it takes for a valid transaction to be accepted (the blockchain delay) and a signature scheme Σ . \mathcal{G}_{Ledger} communicates with a fixed set of parties \mathcal{P} . The environment \mathcal{E} first initializes \mathcal{G}_{Ledger} by setting up a key pair $(\mathsf{sk}_P,\mathsf{pk}_P)$ for every party $P\in\mathcal{P}$ and registers it to the ledger by sending $(\mathtt{sid},\mathtt{REGISTER},\mathsf{pk}_p)$ to \mathcal{G}_{Ledger} . Then, \mathcal{E} sets the initial state of \mathcal{L} , a publicly accessible set of all published transactions. Any party $P\in\mathcal{P}$ can always post a transaction on \mathcal{L} via $(\mathtt{sid},\mathtt{POST},\overline{\mathsf{tx}})$. If a transaction is valid, it will be appear on \mathcal{L} after at most Δ round, the exact number is chosen by the adversary. Recall that a transaction is valid, if all its inputs exist and are unspent, there is a correct witness for each input and a unique id.

We point out that this model is simplified: We fix the set of users instead of allowing them to join or leave dynamically. Further, transactions are in reality bundled in blocks, which are submitted by parties and \mathcal{A} . For a more accurate formalization, we refer to works such as [10]. To increase readability, we opted for these simplifications.

Channels are handles by the functionality $\mathcal{F}_{Channel}$ [7], which is an extension of [8] and builds on top of \mathcal{G}_{Ledger} . $\mathcal{F}_{Channel}$ allows to to create, update and close a payment channel between two users, as well as handling channels (precreate and pre-update) that are funded off-chain, i.e., a virtual channel. We define t_u as an upper bound on rounds it takes to update and t_c as an upper bound on rounds it takes to close a channel (regardless of whether or not there is cooperation). We say that updating a channel takes at most t_u rounds and closing a channel, regardless if the parties are cooperating or not, takes at most t_c rounds. Finally, t_o is an upper bound it takes to pre-create a channel.

We assume that for our constructions, all parties in the protocol have been registered with \mathcal{L} , and all relevant channels

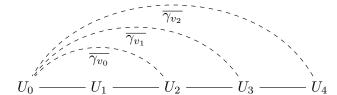


Fig. 14: Recursive virtual channel: Example A

between them are already open. We present an API along with an explanation of $\mathcal{F}_{Channel}$ in Figure 18 and of \mathcal{G}_{Ledger} below. For increased readability, we hide the calls to \mathcal{G}_{clock} and \mathcal{F}_{GDC} in our notation. Instead of explicitly calling these functionalities, we write (msg) $\overset{t}{\hookrightarrow} X$ to denote sending message (msg) to X in round t and (msg) $\overset{t}{\hookleftarrow} X$ to denote receiving message (msg) from X at time t. The sending/receiving entity as well as X are either a party $P \in \mathcal{P}$, the environment \mathcal{E} , the simulator \mathcal{S} or another ideal functionality.

Interface of $\mathcal{G}_{Ledger}(\Delta, \Sigma)$ [8]

This functionality keeps a record of the public keys of parties. Also, all transactions that are posted (and accepted, see below) are stored in the publicly accessible set $\mathcal L$ containing tuples of all accepted transactions .

Parameters:

- Δ : upper bound on the number of rounds it takes a valid transaction to be published on \mathcal{L}
- Σ : a digital signature scheme

API:

Messages from \mathcal{E} via a dummy user $P \in \mathcal{P}$:

- (sid, REGISTER, pk_P) $\overset{\tau}{\hookleftarrow} P$:
 This function adds an entry (pk_P, P) to PKI consisting of the public key pk_P and the user P, if it does not already exist.
- (sid, POST, x̄) ← P:
 This function checks if tx̄ is a valid transaction and if yes, accepts it on L after at most Δ rounds.

I) The UC-security definition: Closely following [9], we define Π as a hybrid protocol that accesses the ideal functionalities $\mathcal{F}_{\text{prelim}}$ consisting of $\mathcal{F}_{Channel}$, \mathcal{G}_{Ledger} , \mathcal{F}_{GDC} and \mathcal{G}_{clock} . An environment \mathcal{E} that interacts with Π and an adversary \mathcal{A} will on input a security parameter λ and an auxiliary input z output $\text{EXEC}_{\Pi,\mathcal{A},\mathcal{E}}^{\mathcal{F}_{\text{prelim}}}(\lambda,z)$. Moreover, $\phi_{\mathcal{F}_{VC}}$ denotes the ideal protocol of ideal functionality \mathcal{F}_{VC} , where the dummy users simply forward their input to \mathcal{F}_{VC} . It has access to the same functionalities $\mathcal{F}_{\text{prelim}}$. The output of $\phi_{\mathcal{F}_{VC}}$ on input λ and z when interacting with \mathcal{E} and a simulator \mathcal{S} is denoted as $\text{EXEC}_{\phi_{\mathcal{F}_{VC}},\mathcal{S},\mathcal{E}}^{\mathcal{F}_{\text{prelim}}}(\lambda,z)$.

If a protocol Π GUC-realizes an ideal functionality \mathcal{F}_{VC} , then any attack that is possible on the real world protocol Π can be carried out against the ideal protocol $\phi_{\mathcal{F}_{VC}}$ and vice versa. Our security definition is as follows.

Definition 1. A protocol Π GUC-realizes an ideal functionality \mathcal{F}_{VC} , w.r.t. $\mathcal{F}_{\text{prelim}}$, if for every adversary \mathcal{A} there exists a

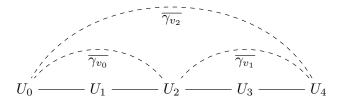


Fig. 15: Recursive virtual channel: Example B

simulator \mathcal{S} such that we have

$$\left\{ \mathtt{EXEC}^{\mathcal{F}_{\mathsf{prelim}}}_{\Pi,\mathcal{A},\mathcal{E}}(\lambda,z) \right\}_{\substack{\lambda \in \mathbb{N}, \\ z \in \{0,1\}^*}} \overset{c}{\approx} \left\{ \mathtt{EXEC}^{\mathcal{F}_{\mathsf{prelim}}}_{\phi_{\mathcal{F}_{VC}},\mathcal{S},\mathcal{E}}(\lambda,z) \right\}_{\substack{\lambda \in \mathbb{N}, \\ z \in \{0,1\}^*}}$$

where \approx^c denotes computational indistinguishability.

3. Ideal functionality

In this section we explain our ideal functionality (IF) \mathcal{F}_{VC} in prose. Note that the IF is capable of outputting an ERROR message, e.g., when a transaction does not appear on the ledger after instructing the simulator. We remark that the only protocols that realize this IF that are of interest to us are the ones that *never* output ERROR. The cases where ERROR is output are not meaningful to us and any guarantees are lost. We use the extended macros defined in Appendix E. The IF is split into different parts: (i) Open-VC, (ii) Finalize-Open, (iii) Update-VC, (iv) Close-VC, (v) Emergency-Offload and (vi) Respond. We remark the similarity of (i), (ii) and (vi) to the IF in [9]. To be transparent about the similarities to [9] and highlight the novelties of this work, we mark the latter in green in the ideal functionality, formal UC protocol and simulator.

Open-VC. This part starts with the setup phase, in which the sender U_0 invokes the IF to open a VC. In it, \mathcal{F}_{VC} takes care of creating all necessary object, such as txvc, the onions, the stealth addresses, etc. and calls PRE-CREATE of $\mathcal{F}_{Channel}$ to set up the VC with U_n . Afterwards, \mathcal{F}_{VC} continues to do the following. If the next neighbor on the path is honest, it takes care of creating the objects and updating the channel with that neighbor, which is captured in the subprocedure Open. If the next neighbor is instead dishonest, \mathcal{F}_{VC} instructs the simulator S to simulate the view of the attacker. Additionally, \mathcal{F}_{VC} exposes the functionality to the simulator, which was asked to continue the open phase with a legitimate request, the simulator can perform Check to see if an id is already in use and Register to register the channel that was updated with the adversary. If the subsequent neighbor is again honest, the IF will continue handling the opening, else the simulator will do it. This continues until the receiver U_n is reached and all channels along with their created objects are stored in the IF for each channel that contains at least one honest user. If U_n is honest, but not U_0 , the last step of the Open-VC phase is actually to instruct S to send a confirmation to U_0 . At this point, the Finalize-Open starts.

Finalize-Open. If U_0 is honest, the IF will either know that U_n completed the opening within a certain round if U_n is also honest. Or, if U_n is dishonest, \mathcal{F}_{VC} expects a confirmation from U_n via \mathcal{S} . If an incorrect or no confirmation was received

OpenVC

Setup

 U_0 upon receiving (setup, channelList, tx^{in}, α, T)

- 1) Let $n:=|\mathsf{channelList}|.$ If $\mathsf{checkTxIn}(\mathsf{tx^{in}}, n, U_0) = \bot$ or $\mathsf{checkChannels}(\mathsf{channelList}, U_0) = \bot$ or $\mathsf{checkT}(n,T) = \bot$, abort. Else, let $\alpha_0 := \alpha + \mathsf{fee} \cdot (n-1)$
- 2) $(tx^{vc}, rList, onion) := genTxVc(U_0, channelList, tx^{in})$ 3) $\overline{\gamma_{vc}} := preCreate(tx^{vc}, 0, U_0, U_n)$ together with U_n
- 4) $(\operatorname{sk}_{\widetilde{U_0}}, \theta_{\epsilon_0}, R_0, U_1, \operatorname{onion}_1) :=$
- checkTxVc $(U_0,U_0.a,U_0.b,\mathsf{tx^{vc}},\mathsf{rList},\mathsf{onion})$ 5) 2pSetup $(\overline{\gamma_0},\mathsf{tx^{vc}},\mathsf{rList},\mathsf{onion}_1,U_1,\theta_{\epsilon_0},\alpha_0,T)$

Open

 U_{i+1} upon receiving $(\mathsf{tx}^{\mathsf{vc}}, \mathsf{rList}, \mathsf{onion}_{i+2}, U_{i+2}, \theta_{\epsilon_{i+1}}, \alpha_i, T)$

- 6) If U_{i+1} is the receiver U_n , send (confirm, $\sigma_{U_n}(\mathsf{tx}^{\mathsf{vc}})) \hookrightarrow U_0$ and go idle.
- 7) $2pSetup(\overline{\gamma_{i+1}}, tx^{vc}, rList, onion_{i+2}, U_{i+2}, \theta_{\epsilon_{i+1}}, \alpha_i fee, T)$

Finalize

 U_0 : Upon (confirm, $\sigma_{U_n}(\mathsf{tx}^{\mathsf{vc}})) \leftarrow U_n$, check that $\sigma_{U_n}(\mathsf{tx}^{\mathsf{vc}})$ is $\overline{U_n}$'s valid signature for the transaction tx^{vc} created in the Setup phase. If not, or if tx^{vc} was changed, or no such confirmation was received until $T - t_c - 3\Delta$, publish $Tx(tx^{vc}, \sigma_{U_0'}(tx^{vc}))$.

UpdateVC

Either user $U_i \in \overline{\gamma_{\rm vc}}$ users can update the virtual channel $\overline{\gamma_{\rm vc}}$ by creating a new state ${\sf tx}_i^{\rm state}$ and calling ${\sf preUpdate}(\overline{\gamma_{\rm vc}}, {\sf tx}_i^{\rm state})$.

CloseVC/ProlongVC (synchronized modification)

InitClose/InitProlong

 U_n : Let α'_i be the final balance of U_n in the virtual channel and $\frac{U_{i-1}}{T'}$ be α_i be the initial statistics of U_i . It is in the T' by the new lifetime of the T' by the new lifetime of the T' and leave $\alpha_i' = \alpha_i$ (Prolong). Execute 2pModify($\overline{\gamma}_i$, tx^{vc} , α_i' , T') U_{i-1} upon (T, α_i', T') : If $U_{i-1} \neq U_0$, let $\alpha_{i-1}' := \alpha_i'$ + fee and 2pModify($\overline{\gamma_{i-2}}$, tx^{vc} , α'_{i-1} , T')

Emergency-Offload

 U_0 : If U_0 has not successfully performed 2pModify with the correct value α' (plus fee for each hop) until $T - t_c - 3\Delta$, publishTx(tx^{vc}, $\sigma_{U_0'}(tx^{vc})$). Else, update $\hat{T} := T$

Respond (executed by U_i for $i \in [0, n]$ in every round)

- 1) If $\tau_x < T t_{\rm c} 2\Delta$ and ${\sf tx}^{\sf vc}$ on the blockchain, closeChannel $(\overline{\gamma_i})$ and, after ${\sf tx}_i^{\sf state}$ is accepted on the blockchain within at most $t_{\rm c}$ rounds, wait Δ rounds. Let $\sigma_{\widetilde{U_i}}({\sf tx}_i^{\sf r})$ be a signature using the secret key ${\sf sk}_{\widetilde{U_i}}$. $\mathsf{publish} \mathsf{Tx}(\mathsf{tx}_i^\mathsf{r}, (\sigma_{\widetilde{U_i}}(\mathsf{tx}_i^\mathsf{r}), \sigma_{U_i}(\mathsf{tx}_i^\mathsf{r}), \sigma_{U_{i+1}}(\mathsf{tx}_i^\mathsf{r}))).$
- 2) If $\tau_x > T$, $\overline{\gamma_{i-1}}$ is closed and tx^{vc} and tx_{i-1}^{state} is on the blockchain, but not $\mathsf{tx}_{i-1}^\mathsf{r}$, $\mathsf{publishTx}(\mathsf{tx}_{i-1}^\mathsf{p}, (\sigma_{U_i}(\mathsf{tx}_{i-1}^\mathsf{p})))$.

Fig. 16: Pseudocode of the protocol.

in the correct round, the IF instructs the simulator to publish tx^{vc}, offloading the VC.

Update-VC. While the VC is open, the two endpoints can use PRE-UPDATE of $\mathcal{F}_{Channel}$ to update the VC. The IF simply forwards these messages.

Close-VC. This phase is similar to the Open-VC phase, but it is initiated by U_n , conducted from right to left and the requires fewer objects to be created. Similar to the Open-VC phase, the IF distinguishes if the left neighbor is honest or not. If it is,

2pSetup($\overline{\gamma_i}$, tx^{vc}, rList, onion_{i+1}, θ_{ϵ_i} , α_i , T): (see [9])

 U_i

- 1) $\mathsf{tx}_i^{\mathsf{state}} := \mathsf{genState}(\alpha_i, T, \overline{\gamma_i})$ 2) $\mathsf{tx}_i^r := \mathsf{genRef}(\mathsf{tx}_i^{\mathsf{state}}, \theta_{\epsilon_i})$
- 3) Send $(\mathsf{tx}^{\mathsf{vc}}, \mathsf{rList}, \mathsf{onion}_{i+1}, \mathsf{tx}^{\mathsf{state}}, \mathsf{tx}_i^{\mathsf{r}})$ to $U_{i+1} (= \overline{\gamma_i}.\mathsf{right})$

 U_{i+1} upon $(\mathsf{tx}^{\mathsf{vc}}, \mathsf{rList}, \mathsf{onion}_{i+1}, \mathsf{tx}^{\mathsf{state}}, \mathsf{tx}^{\mathsf{r}}_i)$ from U_i

- 4) Check that checkTxVc $(U_{i+1},U_{i+1}.a,U_{i+1}.b,\mathsf{tx^{vc}},\mathsf{rList}, onion_{i+1}) \neq \bot$, but returns some values $(\mathsf{sk}_{\widetilde{U_{i+1}}},\theta_{\epsilon_{i+1}},R_{i+1},U_{i+2}, onion_{i+2})$
- 5) Extract α_i and T from $\mathsf{tx}^{\mathsf{state}}$ and check $\mathsf{tx}_i^{\mathsf{state}}$ generate $(\alpha_i, T, \overline{\gamma_i})$
- 6) Check that for one output $\theta_{\epsilon_x} \in \mathsf{tx^{vc}}$ output it holds that $\mathsf{tx}_i^\mathsf{r} :=$ genRef($\mathsf{tx}_i^{\mathsf{state}}, \theta_{\epsilon_x}$). If one of these previous checks failed,
- return \perp .
 7) $tx_i^p := genPay(tx_i^{state})$
- 8) Send $(\sigma_{U_{i+1}}(tx_i^r))$ to U_{i+1}

 U_i upon $(\sigma_{U_{i+1}}(\mathsf{tx}_i^\mathsf{r}))$

- 9) If $\sigma_{U_{i+1}}(\mathsf{tx}_i^r)$ is not a correct signature of U_{i+1} for the tx_i^r created in step 2, return \bot .

 10) updateChannel $(\overline{\gamma_i},\mathsf{tx}_i^{\mathsf{state}})$
- 11) If, after t_u time has expired, the message (update-ok) is returned, return \top . Else return \bot .

Upon (update-ok), return $\overline{(\mathsf{tx}^{\mathsf{vc}},\mathsf{rList},\mathsf{onion}_{i+2},U_{i+2},\theta_{\epsilon_{i+1}},\alpha_i,T)}.$ Else, upon (update-fail), return ⊥

2pModify
$$(\overline{\gamma_i},\mathsf{tx^{vc}},\alpha_i',T')$$

Let T be the timeout, α_i the amount and $\theta_{\epsilon_{i-1}}$ be the output used for the two party contract set up between U_{i-1} and U_i , known from 2pSetup executed in the Open [9] phase.

 U_i

- 1) $\begin{aligned} &\text{tx}_{i-1}^{\mathsf{state}'} := \mathsf{genState}(\alpha_i', T', \overline{\gamma_{i-1}}) \\ &\text{2)} \ \mathsf{tx}_{i-1}^{\mathsf{r}'} := \mathsf{genRef}(\mathsf{tx}_{i-1}^{\mathsf{state}'}, \theta_{\epsilon_{i-1}}) \ \textit{"}(\theta_{\epsilon_{i-1}} \ \text{known as} \ \theta_{\epsilon_x} \ \text{from} \end{aligned}$
- 3) Send $(\mathsf{tx}_{i-1}^{\mathsf{state}'}, \mathsf{tx}_{i-1}^{\mathsf{r}'}, \sigma_{U_i}(\mathsf{tx}_{i-1}^{\mathsf{r}'}))$ to U_{i-1}

 U_{i-1} upon $(\mathsf{tx}_{i-1}^{\mathsf{state}'}, \mathsf{tx}_{i-1}^{\mathsf{r}'}, \sigma_{U_i}(\mathsf{tx}_{i-1}^{\mathsf{r}'}))$

- 1) Extract α_i' and T' from $\mathsf{tx}_{i-1}^{\mathsf{state}'}$ and check that $\alpha_i' \leq \alpha_i, \, T' \geq$ T and $\mathsf{tx}_{i-1}^{\mathsf{state}'} = \mathsf{genState}(\alpha_i', T', \overline{\gamma_{i-1}}) //\alpha_i$ and T from
- 2pSetup

 2) If $U_{i-1} = U_0$, ensure that $\alpha_i' \le x + n$ fee where x is the final balance of U_n in the virtual channel.
- 3) Check that $\mathsf{tx}_{i-1}^{\mathsf{r'}} = \mathsf{genRef}(\mathsf{tx}_{i-1}^{\mathsf{state'}}, \theta_{\epsilon_{i-1}}) //\theta_{\epsilon_{i-1}}$ from 2pSetup
- 4) Check that $\sigma_{U_i}(\mathsf{tx}_{i-1}^{\mathsf{r'}})$ is a correct signature of U_i for $\mathsf{tx}_{i-1}^{\mathsf{r'}}$
- 5) updateChannel $(\overline{\gamma_{i-1}},\mathsf{tx}_{i-1}^{\mathsf{state}'})$
- 6) If, after t_u time has expired, the message (update-ok) is returned, replace variables $\mathsf{tx}_{i-1}^{\mathsf{state}}$ and $\mathsf{tx}_{i-1}^{\mathsf{r}}$ with $\mathsf{tx}_{i-1}^{\mathsf{state}'}$ and $\mathsf{tx}_{i-1}^{\mathsf{r'}}$, respectively. Return (\top, α_i', T') .

7) Else, return \perp .

 $\underline{U_i}$: Upon (update-ok), replace variables $\mathsf{tx}_{i-1}^{\mathsf{state}}$, $\mathsf{tx}_{i-1}^{\mathsf{r}}$ and $\mathsf{tx}_{i-1}^{\mathsf{p}}$ with $\mathsf{tx}_{i-1}^{\mathsf{state}'}$, $\mathsf{tx}_{i-1}^{\mathsf{r}'}$ and $\mathsf{tx}_{i-1}^{\mathsf{p}'} := \mathsf{genPay}(\mathsf{tx}_{i-1}^{\mathsf{state}'})$, respectively.

Fig. 17: Protocol for 2-party channel update.

then \mathcal{F}_{VC} takes care of updating the channel, reducing the collateral to U_n 's final balance in the VC plus its according fee. If it is dishonest, it instructs S to simulate the view of the adversary. If the simulator is invoked by the adversary to continue the closing with a legitimate request, the IF continues

Interface of $\mathcal{F}_{Channel}(T,k)$ [8]

- upper bound on the maximum number of consecutive off-chain communication rounds between
- number of ways the channel state can be published on the ledger

API: Messages from \mathcal{E} via a dummy user P:

- (sid, CREATE, $\overline{\gamma}$, tid_P) $\stackrel{\tau}{\hookleftarrow}$ P: Let $\overline{\gamma}$ be the attribute tuple $(\overline{\gamma}.id, \overline{\gamma}.users, \overline{\gamma}.cash, \overline{\gamma}.st)$, where γ .id $\in \{0,1\}^*$ is the identifier of the channel, $\overline{\gamma}$.users $\subset \mathcal{P}$ are the users of the channel (and $P \in \overline{\gamma}$.users), $\overline{\gamma}$.cash $\in \mathbb{R}^{\geq 0}$ is the total money in the channel and $\overline{\gamma}$.st is the initial state of the channel. tidP defines P's input for the funding transaction of the channel. When invoked, this function asks $\overline{\gamma}$.otherParty to create a new channel.
- (sid, UPDATE, id, $\vec{\theta}$) $\stackrel{\tau}{\hookleftarrow}$ P: Let $\overline{\gamma}$ be the channel where $\overline{\gamma}$.id = id. When invoked by $P \in \overline{\gamma}$ users and both parties agree, the channel $\overline{\gamma}$ (if it exists) is updated to the new state $\vec{\theta}$. If the parties disagree or at least one party is dishonest, the update can fail or the channel can be forcefully closed to either the old or the new state. Regardless of the outcome, we say that t_u is the upper bound that an update takes. In the successful case, (sid, UPDATED, id, $\vec{\theta}$) $\stackrel{\leq \tau + t_u}{\longleftrightarrow}$ $\overline{\gamma}$.users is output.
- $(sid, CLOSE, id) \leftarrow P$: (SIG, Chose, id) $\leftarrow F$. Will close the channel $\overline{\gamma}$, where $\overline{\gamma}$.id = id, either peacefully or forcefully. After at most t_c in round $\leq \tau + t_c$, a transaction tx with the current state $\overline{\gamma}$.st as output (tx.output := $\overline{\gamma}$.st) appears on \mathcal{L} (the public ledger of \mathcal{G}_{Ledger}).
- (sid, PRE-CREATE, $\overline{\gamma}$, tx^f , i, t_{ofl}) $\stackrel{\tau}{\hookleftarrow} P$: Does the same as CREATE, with the following difference. Instead of the an input for the funding transaction, the funding transaction tx^{\dagger} along with an index i, defining which output of tx^f is used to fund the channel. The parameter t_ofl defines the maximum number of rounds it takes to put tx^f on-chain. If successfully invoked by both users of the channel, $\mathcal{F}_{Channel}$ returns (sid, PRE-CREATED, $\overline{\gamma}$.id) after at most t_o rounds.
- (sid, PRE-UPDATE, id, $\vec{\theta}$) $\stackrel{\leftarrow}{\leftarrow} P$: Does the same as UPDATE for a pre-created channel, however, in case of a dispute, $\mathcal{F}_{Channel}$ waits for tx^f to appear on the ledger within t_{ofl} rounds. If it does, the channel is closed.
- Additionally, $\mathcal{F}_{Channel}$ checks every round if the tx^f of a precreated channel is put on the ledger. If it is, the pre-created channel is handled just as a normal channel from that time

Fig. 18: Interface of $\mathcal{F}_{Channel}(T,k)$.

with the closure, until the sender is reached.

Emergency-Offload. If the sender of a payment is honest, the IF will expect the Close-VC request to be concluded for that payment in a certain round. If it is not, \mathcal{F}_{VC} instructs \mathcal{S} to offload the VC.

Respond. This phase is executed in every round and in it, \mathcal{F}_{VC} observes if a transaction $\mathsf{tx}^{\mathsf{vc}}$ is posted on the ledger \mathcal{L} , which is used in channels that have an honest user and are registered as pending in the IF. If it is published early enough to refund the collateral, \mathcal{F}_{VC} closes the channels and instructs the simulator to publish the refund transaction. Else, if the lifetime of the VC T has already expired and the neighbor closes the channel, \mathcal{F}_{VC} instructs the simulator to publish the payment transaction.

Ideal Functionality $\mathcal{F}_{VC}(\Delta)$

Parameters:

Upper bound on the time it takes a transaction to appear on \mathcal{L} .

Local variables:

idSet: A set of containing pairs of ids and users (pid, U_i) to prevent duplicate ids to avoid loops in payments.

- Φ : A map, storing for a given key (pid, U_0) of an id pid and a user U_0 , a tuple $(\tau_f, \mathsf{tx}^{\mathsf{vc}}, U_n)$, where $\tau_{\rm f}$ is the round in which the payment confirmation is expected from the receiver, the transaction txvc and the receiver U_n . The map is initially empty and read write access is written as $\Phi(\text{pid}, U_0)$. Φ .keyList() returns a set of all keys.
- A set of tuples $(\text{pid}, \overline{\gamma_i}, \vec{\theta_i}, \text{tx}^{\text{vc}}, T, \theta_{\epsilon_i}, R_i)$ for Γ : channels with opened payment construction, containing a payment id pid, the channel $\overline{\gamma_i}$, the state the payment builds upon $\vec{\theta}_i$, the time T, the output used in the refund by $\overline{\gamma_i}$.left and value R_i to reconstruct the secrect key of the stealth address used. It is initially empty.
- A set of tuples (pid, txvc) containing payments, that have been opened and where the receiver is

Time it takes at most to update, close or (pre-)open a channel.

Init (executed at initialization in round t_{init} .)

(sid, init) upon (sid, init-ok, $t_{\rm u}$, $t_{\rm c}$, $t_{\rm o}$) $\stackrel{t_{\rm init}}{\longleftrightarrow} \mathcal{S}$ set $t_{\rm u}$, $t_{\rm c}$, $t_{\rm o}$ accordingly.

Open-VC

Let τ be the current round. **Setup**:

- 1) Upon (sid, pid, SETUP, channelList, $\mathsf{tx}^\mathsf{in}, \alpha, T, \overline{\gamma_0}) \overset{\tau}{\leftarrow} U_0$, if $(\mathtt{pid}, U_0) \in \mathsf{idSet}$ go idle. $\mathsf{idSet} := \mathsf{idSet} \cup \{(\mathtt{pid}, U_0)\}$ 2) Let $x := \mathsf{checkChannels}(\mathsf{channelList}, U_0)$. If $x = \bot$, go idle. Else, let $U_n := x$. If $\overline{\gamma_0}$ is not the full channel between U_0 and his right neighbor $U_1 := \overline{\gamma_0}$.right (corresponding to the channel skeleton γ_0 in channelList), go idle. Let nodeList be a list of all the users on the path sorted from U_0 to U_n .

 3) Let $n := |\mathsf{channelList}|$. If $\mathsf{checkT}(n, T) = \bot$ go idle
- 3) Let n := |channelList|. If $\hat{\text{checkT}}(n, T) = \bot$, go idle.
- 4) If checkTxIn(tx^{in} , n, U_0 , α) = \bot , go idle.
- 5) $(tx^{vc}, onions, rMap, rList, stealthMap) := createMaps(<math>U_0$, nodeList, tx^{in} , α).
- Send (sid,pid,pre-create-vc, $\overline{\gamma_{vc}}$,tx vc ,T) $\stackrel{\tau}{\hookrightarrow}$ \mathcal{S} and wait 1 round.
- Send (ssid_C, PRE-CREATE, $\overline{\gamma_{vc}}$, tx^{vc}, 0, T τ) $\stackrel{\tau+1}{\longleftrightarrow}$
- $\overbrace{\mathcal{F}_{Channel}}^{\mathcal{F}_{Channel}} \text{ If not } (\texttt{ssid}_{C}, \texttt{PRE-CREATED}, \overline{\gamma_{\text{vc}}}. \mathsf{id}) \xleftarrow{\tau+1+t_{\text{o}}} \mathcal{F}_{Channel}, \mathsf{go}$
- idle.

 9) Set $\alpha_0 := \alpha + \text{fee} \cdot (n-1)$.

 10) Set $\Phi(\text{pid}, U_0) := (\tau_{\text{f}} := \tau + n \cdot (2 + t_{\text{u}}) + 2 + t_{\text{o}}, \text{tx}^{\text{vc}}, U_n)$.

 11) If U_1 honest, execute $\text{Open}(\text{pid}, \text{nodeList}, \text{tx}^{\text{vc}}, \text{onions}, \text{rMap},$
 - rList, stealthMap, $\alpha_0, T, \overline{\gamma_0}$).
- $\begin{array}{ccc} \operatorname{lthiviap}, \alpha_0, \underline{\quad}, & \\ \operatorname{let} & \operatorname{onion}_1 \\ & \underline{\quad} & \underline{\quad} \end{array}$ and $\theta_{\epsilon_0} := \text{stealthMap}(U_0)$. Send $(\text{sid}, \text{pid}, \text{open}, \text{tx}^{\text{vc}}, \text{rList}, \text{onion}_1, \alpha_0, T, \bot, \overline{\gamma_0}, \bot, \theta_{\epsilon_0})$

Continue: //Continue after a dishonest user

- (sid, pid, continue, nodeList, tx^{vc}, onions, rMap,
- rList, stealthMap, $\alpha_{i-1}, T, \overline{\gamma_{i-1}}) \overset{\tau}{\hookleftarrow} \mathcal{S}$ 2) **Open**(pid, nodeList, tx^{vc}, onions, rMap, rList, stealthMap, $\alpha_{i-1}, T, \overline{\gamma_{i-1}}$).

Check: //Sim. can check that id was not yet used

- 1) Upon (sid, pid, check-id, $\mathsf{tx}^{\mathsf{vc}}, \theta_{\epsilon_i}, R_i, U_{i-1}, U_i, U_{i+1},$ $\alpha_i, T) \stackrel{\tau}{\hookleftarrow} \mathcal{S}$
- $\begin{array}{cccc} \mathsf{idSet}, & \mathsf{let} & \mathsf{idSet} & := \\ \mathsf{and} & \mathsf{send} & \mathsf{the} & \mathsf{message} \end{array}$ 2) If $(\operatorname{pid}, U_i) \notin \operatorname{idSet} \cup \{(\operatorname{pid}, U)\}$ $(\mathrm{sid}, \mathrm{pid}, \mathrm{OPEN}, \mathsf{tx}^{\mathsf{vc}}, \overset{\bullet}{\theta_{\epsilon_i}}, R_i, U_{i-1}, U_{i+1}, \alpha_{i-1}, T)$
- 3) If (sid, pid, OPEN-ACCEPT, $\overline{\gamma_i}$) $\stackrel{\tau}{\hookleftarrow} U_i$, (sid, pid, ok, $\overline{\gamma_i}$) $\stackrel{\tau}{\hookrightarrow} \mathcal{S}$.

VC-Open: //Mark VC as opened

1) Upon (sid,pid,vc-open,tx $^{\text{vc}}$) $\stackrel{\tau}{\hookleftarrow}$ \mathcal{S} , let $\Psi:=\Psi\cup$ $\{(pid, tx^{vc})\}.$

Register: //Sim. can register a channel

- 1) Upon (sid,pid,register, $\overline{\gamma_i}$, $\vec{\theta_i}$,tx $^{\text{vc}}$,T, θ_{ϵ_i} ,R) $\stackrel{\tau}{\leftarrow}$ \mathcal{S}
- 2) $\Gamma := \Gamma \cup \{(\text{pid}, \overline{\gamma_i}, \vec{\theta_i}, \text{tx}^{\text{vc}}, T, \theta_{\epsilon_i}, R)\}$

Open(pid, nodeList, tx^{vc} , onions, rMap, rList, stealthMap, α_{i-1} , $T, \overline{\gamma_{i-1}}$): Let τ be the current round and $U_i := \overline{\gamma_{i-1}}$ right

1) If $(pid, U_i) \in idSet$, go idle.

- 2) idSet := idSet \cup {(pid, U_i)} 3) If an entry after U_i in nodeList exists and is \bot , go idle.
- 4) If $U_i = U_n$ (i.e., last entry in nodeList), set $U_{i+1} := \top$. Else, get U_{i+1} from nodeList (the entry after U_i).
- 5) $R_i := \mathsf{rMap}(U_i)$ and $\theta_{\epsilon_i} := \mathsf{stealthMap}(U_i)$
- 6) $\vec{\theta}_{i-1} := \text{genStateOutputs}(\overline{\gamma_{i-1}}, \alpha_{i-1}, T)$. If $\vec{\theta}_{i-1} = \bot$, go idle. Else, wait 1 round.
- 7) (sid, pid, OPEN, $\mathsf{tx}^{\mathsf{vc}}, \theta_{\epsilon_i}, R_i, U_{i-1}, U_{i+1}, \alpha_{i-1}, T) \stackrel{\tau+1}{\longleftrightarrow} U_i$
- 8) If not (sid,pid,OPEN-ACCEPT, $\overline{\gamma_i}$) $\stackrel{\tau+1}{\longleftrightarrow}$ U_i , go idle Else, wait 1 round.
- 9) $(\operatorname{ssid}_C, \operatorname{UPDATE}, \overline{\gamma_{i-1}}.\operatorname{id}, \overrightarrow{\theta_{i-1}}) \xrightarrow{\tau+2} \mathcal{F}_{Channel}$ 10) $(\operatorname{ssid}_C, \operatorname{UPDATED}, \overline{\gamma_{i-1}}.\operatorname{id}) \xleftarrow{\tau+2+t_u} \mathcal{F}_{Channel}$, else go idle.
- 11) $\Gamma := \Gamma \cup (\operatorname{pid}, \overline{\gamma_i}, \overrightarrow{\theta_i}, \operatorname{tx^{vc}}, T, \theta_{\epsilon_i}, R_i)$ 12) If $U_i = U_n$:
- - $\Psi := \Psi \cup \{(\text{pid}, \mathsf{tx}^{\mathsf{vc}})\}$

 - $\begin{array}{l} \bullet \ \ (\texttt{sid},\texttt{pid},\texttt{VC-OPENED},\mathsf{tx}^{\mathsf{vc}},T,\alpha_{i-1}) \xleftarrow{\tau+2+t_{\mathsf{u}}} U_{i} \\ \bullet \ \ \text{If} \ \ U_{0} \ \ \text{is dishonest}, \ \ \text{send} \ \ (\texttt{sid},\texttt{pid},\texttt{finalize},\mathsf{tx}^{\mathsf{vc}}) \end{array}$
- 13) Else:
 - (sid, pid, OPENED) $\stackrel{\tau+2+t_{\mathsf{u}}}{\longleftrightarrow} U_i$
 - If U_{i+1} honest, execute **Open**(pid, nodeList, tx^{vc}, onions, rMap, rList, stealthMap, α_{i-1} – fee, $\overline{\gamma_i}$)
 - ullet Else, send (sid, pid, open, $\mathsf{tx}^{\mathsf{vc}}, \mathsf{rList}, \mathsf{onion}_{i+1}, \alpha_{i-1}$ - $\mathsf{fee}, T, \overline{\gamma_{i-1}}, \overline{\gamma_{i}}, \theta_{\epsilon_{i-1}}, \theta_{\epsilon_{i}}) \quad \overset{\tau}{\hookrightarrow} \quad \mathcal{S}, \ \, \mathsf{where} \ \, \mathsf{onion}_{i+1} \ \, := \\$ onions (U_{i+1}) and $\theta_{\epsilon_{i-1}} := \text{stealthMap}U_{i-1}$

Finalize-Open (executed at every round)

For every (pid, U_0) $\in \Phi$.keyList() do the following:

- 1) Let $(\tau_{\rm f}, {\sf tx^{\rm vc}}, U_n) = \Phi({\sf pid}, U_0)$. If for the current round τ it holds that $\tau = \tau_f$, do the following.
- 2) If U_n honest, check if $(\text{pid}, \mathsf{tx}^{\mathsf{vc}}) \in \Psi$. If yes, let $\Psi := \Psi \setminus$ $\{(pid, tx^{vc})\}\$ and go idle.

- 3) If U_n dishonest and (sid, pid, confirmed, $\mathsf{tx}_x^{\mathsf{er}}, \sigma_{U_n}(\mathsf{tx}_x^{\mathsf{er}}))$ $\stackrel{\tau_{\mathsf{f}}}{\longleftrightarrow} \mathcal{S}$, such that $\mathsf{tx}_x^{\mathsf{er}} = \mathsf{tx}^{\mathsf{vc}}$ and $\sigma_{U_n}(\mathsf{tx}_x^{\mathsf{er}})$ is U_n 's valid signature of $\mathsf{tx}^{\mathsf{vc}}$, go idle.
- 4) Send (sid,pid,offload,tx $^{\text{vc}},U_0$) $\stackrel{\tau_{\text{f}}}{\hookrightarrow} \mathcal{S}$ and remove key and value for key (pid, U_0) from Φ . tx $^{\text{vc}}$ must be on $\mathcal L$ in round $\tau' \leq \tau_f + \Delta$. Otherwise, output (sid, ERROR) $\stackrel{t_1}{\hookrightarrow} U_0$.

Update-VC

While VC is open, the sending and the receiving endpoint can update the VC using PRE-UPDATE of $\mathcal{F}_{Channel}$ just as they would a ledger channel.

Close-VC

Let τ be the current round.

1) Upon (sid, pid, SHUTDOWN, α'_{n-1}) $\stackrel{\tau}{\hookleftarrow}$ U_n , for parameter pid, fetch entry (pid, $\overline{\gamma_{n-1}}$, $\vec{\theta_i}$, $\mathsf{tx^{vc}}$, T, θ_{ϵ_i} , R_i) from Γ , s.t. Fig. 1. Fight = U_n . If there is no such entry, go idle. 2) Let $U_{n-1} := \overline{\gamma_{n-1}}$. left. 3) If U_n is not the endpoint in VC pid, go idle. 4) If U_{n-1} honest, execute $\mathbf{Close}(\mathrm{pid}, \overline{\gamma_{n-1}}, \alpha'_{n-1})$

- 5) Else, send (sid, pid, close, $\alpha'_{n-1}, \overline{\gamma_{n-1}}) \stackrel{\prime}{\hookrightarrow} \mathcal{S}$

Continue-Close: //Continue after a dishonest user

- 1) Upon (sid, pid, continue-close, $\overline{\gamma_{i-1}}, \alpha'_{i-1}$) $\stackrel{\tau}{\hookrightarrow} \mathcal{S}$
- 2) Close(pid, $\overline{\gamma_{i-1}}, \alpha'_{i-1}$).

Close(pid, $\overline{\gamma_i}, \alpha_i'$): Let τ be the current round and $U_i := \overline{\gamma_i}$.left

- 1) For the parameters pid and $\overline{\gamma_i}$, fetch entry (pid, $\overline{\gamma_i}$, $\overrightarrow{\theta_i}$, $\operatorname{tx^{vc}}, T, \theta_{\epsilon_i}, R_i$) from Γ . If there is no entry where the parameters pid and $\overline{\gamma_i}$ match, go idle.
- 2) If $\overline{\gamma_i}$.st $\neq \vec{\theta_i}$, go idle.
- 3) Let $\alpha_i := \vec{\theta_i}[0]$.cash. If not $0 \le \alpha_i' \le \alpha_i$, go idle.
- 4) $\vec{\theta}_i' := \text{genNewState}(\overline{\gamma_i}, \alpha_i', T)$. If $\vec{\theta}_i' = \bot$, go idle. Else, wait
- 5) (sid, pid, CLOSE, α_i') $\stackrel{\tau+1}{\longleftrightarrow} U_i$
- 6) If not (sid,pid,CLOSE-ACCEPT) $\stackrel{\tau+1}{\longleftrightarrow} U_i$, go idle.
- 7) $(\mathtt{ssid}_C, \mathtt{UPDATE}, \overline{\gamma_i}.\mathsf{id}, \vec{\theta_i'}) \overset{\tau+1}{\longleftrightarrow} \mathcal{F}_{Channel}$
- 8) If not (ssid_C, UPDATED, $\overline{\gamma_i}$.id) $\stackrel{\tau+1+t_u}{\longleftarrow} \mathcal{F}_{Channel}$, go idle.
- 9) $\Gamma := \Gamma \setminus (\operatorname{pid}, \overline{\gamma_i}, \vec{\theta_i}, \operatorname{tx}^{\operatorname{vc}}, T, \theta_{\epsilon_i}, R_i)$
- $\begin{array}{ll} \text{10)} & \Gamma := \Gamma \cup (\text{pid}, \overline{\gamma_i}, \vec{\theta_i'}, \mathsf{tx^{vc}}, T, \theta_{\epsilon_i}, R_i) \\ \text{11)} & \text{If } U_i = U_0 \text{:} \end{array}$
- - (sid,pid,VC-CLOSED) $\stackrel{\tau+1+t_0}{\longleftrightarrow} U_i$
 - Remove key and value for key (pid, U_0) from Φ .
- 12) Else:
 - Retrieve $\overline{\gamma_{i-1}}$ from Γ matching pid and s.t. $\overline{\gamma_{i-1}}$ right $=U_i$
 - (sid, pid, CLOSED) $\stackrel{\tau+1+t_u}{\longleftrightarrow} U_i$
 - If U_{i-1} honest, execute Close(pid, α'_i + fee, $\overline{\gamma_{i-1}}$)
 - Else, send (sid, pid, close, α'_i + fee, $\overline{\gamma_{i-1}}$) $\stackrel{\tau}{\hookrightarrow} \mathcal{S}$.

Replace: //Update the state currently saved by the IF

- 1) Upon (sid, pid, replace, $\overline{\gamma_i}$, $\overrightarrow{\theta_i'}$) $\stackrel{\tau}{\leftarrow}$ \mathcal{S} , let $U_i := \overline{\gamma_i}$.left 2) For parameters pid and $\overline{\gamma_i}$, fetch entry $(\operatorname{pid},\overline{\gamma_i},\vec{\theta_i},\operatorname{tx^{vc}},T,\theta_{\epsilon_i},R)\in\Gamma$
- 3) $\Gamma := \Gamma \setminus \{(\text{pid}, \overline{\gamma_i}, \vec{\theta_i}, \text{tx}^{\text{vc}}, T, \theta_{\epsilon_i}, R)\}$
- 4) $\Gamma := \Gamma \cup \{(\text{pid}, \overline{\gamma_i}, \vec{\theta}_i', \text{tx}^{\text{vc}}, T, \theta_{\epsilon_i}, R)\}$
- 5) If $U_i = U_0$, remove key and value for key (pid, U_0) from Φ .

Emergency-Offload (executed at every round)

Let τ be the current round. For every $(pid, U_0) \in \Phi.keyList()$ do the following:

1) For pid and a channel $\overline{\gamma_0}$ where $\overline{\gamma_0}$.left = U_0 , fetch entry $\begin{array}{ll} (\mathrm{pid},\overline{\gamma_0},\vec{\theta}_0,\mathsf{tx}^{\mathrm{vc}},T,\theta_{\epsilon_0},R_0)\in\Gamma \\ 2) \ \ \mathrm{If} \ \tau< T-t_{\mathrm{c}}-3\Delta, \ \mathrm{continue} \ \ \mathrm{with} \ \mathrm{next} \ \ \mathrm{loop} \ \ \mathrm{iteration}. \\ 3) \ \ \mathrm{Else}, \ \ \mathrm{let} \ \ (\tau_{\mathrm{f}},\mathsf{tx}^{\mathrm{vc}},U_n) \ \ = \ \ \Phi(\mathrm{pid},U_0). \end{array}$

 $(\text{sid}, \text{pid}, \text{offload}, \mathsf{tx}^{\mathsf{vc}}, U_0) \stackrel{\tau}{\hookrightarrow} \mathcal{S}. \ \mathsf{tx}^{\mathsf{vc}} \ \mathsf{must} \ \mathsf{be} \ \mathsf{on}$ \mathcal{L} in round $\tau' \leq \tau + \Delta$. Otherwise, output (sid, ERROR) $\overset{t_1}{\hookrightarrow}$

 U_0 . 4) Remove key and value for key (pid, U_0) from Φ .

Respond (executed at the end of every round)

Let t be the current round. For every element $(\text{pid}, \overline{\gamma_i}, \vec{\theta_i}, \text{tx}^{\text{vc}}, T, \theta_{\epsilon_i}, R_i) \in \Gamma$, check if $\overline{\gamma_i}.\text{st} = \vec{\theta_i}$ and tx^{vc} is on \mathcal{L} . If yes, do the following:

Revoke: If γ_i left honest and $t < T - t_{\rm c} - 2\Delta$ do the following.

• Set $\Gamma := \Gamma \setminus \{(\text{pid}, \overline{\gamma_i}, \vec{\theta_i}, \text{tx}^{\text{vc}}, T, \theta_{\epsilon_i}, R_i)\}.$

(sid, pid, post-refund, $\overline{\gamma_i}$, θ_{ϵ_i} , R_i) $\stackrel{t' < T - \Delta}{\longrightarrow} \mathcal{S}$ • At time t'' < T, check whether a transaction tx' appears on $\mathcal L$ with tx' .input $= [\theta_{\epsilon_i}, tx.\mathsf{output}[0]]$ and $\mathsf{tx}'.\mathsf{output} = [(\mathsf{tx.output}[0].\mathsf{cash} + \theta_{\epsilon_i}.\mathsf{cash}, \mathsf{OneSig}(U_i))]$. If it appears, send $(\text{sid}, \text{pid}, \text{REVOKED}) \stackrel{t''}{\hookrightarrow} \overline{\gamma_i}. \text{left. If not, send } (\text{sid}, \text{ERROR})$

Force-Pay: Else, if a transaction tx with tx.output = $\overline{\gamma_i}$.st is onchain and tx.output[0] is unspent (i.e., there is no transaction on \mathcal{L} , that uses is as input), $t \geq T$ and U_{i+1} is honest, do the following.

• Set $\Gamma := \Gamma \setminus \{(\text{pid}, \overline{\gamma_i}, \vec{\theta_i}, \mathsf{tx^{vc}}, T, \theta_{\epsilon_i}, R_i)\}.$

• Send (sid, pid, post-pay, $\overline{\gamma_i}$) $\stackrel{t}{\hookrightarrow} \mathcal{S}$ • In round $t+\Delta$ transaction tx' with tx'.input = [tx.output[0]] and tx'.output = (tx.output[0].cash, OneSig(U_{i+1})) must have appeared on \mathcal{L} . If yes, (sid, pid, FORCE-PAY) $\stackrel{t+\Delta}{\longleftrightarrow} \overline{\gamma_i}$.right. Otherwise, (sid, ERROR) $\stackrel{t+\Delta}{\longleftrightarrow} \gamma_i$.users.

4. Protocol

In this section we give the formal protocol Π along with a short description of it. We note that for simplicity, we assume that users do not update or close the channels involved with virtual channels³ Also, a user knows if it is an endpoint (sender/receiver) or an intermediary of a VC as well as its direct neighbors on the path. Following, the simulator simulating an honest user knows that also.

The protocol is similar to the simplified pseudo-code presented in Section V. The main differences lie in having VC ids that allow handling multiple different VCs, the notion of time and the environment \mathcal{E} . Briefly, the protocol starts with \mathcal{E} invoking U_0 to set up the initial objects and pre-create the VC with U_n . Then U_0 asks its neighbor U_1 to exchange the necessary transactions and update their channel to hold the collateral. This is continued until the receiver U_n is reached. In the finalize phase, U_n sends a confirmation to U_0 , indicating

that the VC is open. In the Update VC phase, the channel can be used. The Close VC phase updates the collateral from right to left to hold U_n 's final balance in the VC. The Respond phase is there, for users to react to txvc being posted on the ledger, and triggers either a refund or claim of the collateral. We point to the similarities of Open VC, Finalize and Respond with the formal protocol description in [9].

Protocol Π

Let fee $\in \mathbb{N}$ be a system parameter known to every user.

Local variables of U_i (all initially empty):

pidSet : A set storing every payment id pid that a

user has participated in to prevent duplicates.

paySet : A map storing tuples (pid, τ_f , U_n) where pid is an id, τ_f is the round in which a confirmation is expected from the receiver U_n

for the payments that have been opened by this user.

local:

A map, storing for a given pid U_i 's local copy of tx^{vc} and T in a tuple (tx^{vc}, T) .

left : A map, storing for a given pid a tuple $(\overline{\gamma_{i-1}}, \theta_{i-1}, \mathsf{tx}_{i-1}^{\mathsf{r}})$ containing channel with its left neighbor U_{i-1} , the state and the transaction $\mathsf{tx}_{i-1}^\mathsf{r}$ for U_i 's left channel in the

payment pid.

A map, sotring for a given pid a tuple right: $(\overline{\gamma_i}, \vec{\theta_i}, \mathsf{tx}_i^\mathsf{r}, \mathsf{sk}_{\widetilde{U_i}})$ containing the channel with its right neighbor, the state, the transaction tx_i^r and the key necessary for signing the refund transaction in the payment pid.

rightSig: A map, storing for a given pid the signature

for tx_i^r of the right neighbor $\sigma_{U_{i+1}}(tx_i^r)$ in

the payment pid.

Open VC

Setup: In every round, every node $U_0 \in \mathcal{P}$ does the following. We denote τ_0 as the current round.

 U_0 upon (sid, pid, SETUP, channelList, $\mathsf{tx}^\mathsf{in}, \alpha, T, \overline{\gamma_0}) \overset{\tau_0}{\longleftrightarrow} \mathcal{E}$

1) If pid ∈ pidSet, abort. Add pid to pidSet.

- 2) Let $x := \text{checkChannels}(\text{channelList}, U_0)$. If $x = \bot$, abort. Else, let $U_n := x$. If $\overline{\gamma_0}$ is not the full channel between U_0 and his right neighbor $U_1 := \overline{\gamma_0}$ right (corresponding to the channel skeleton γ_0 in channel List), go idle. Let node List be a list of all the users on the path sorted from U_1 to U_2 . a list of all the users on the path sorted from U_0 to U_n .
- 3) Let $n := |\mathsf{channelList}|$. If $\mathsf{checkT}(n,T) = \bot$, abort.

- 4) If checkTxIn(txⁱⁿ, n, U_0, α) = \bot , abort 5) (tx^{vc}, onions, rMap, rList, stealthMap) := createMaps(U_0 , nodeList, tx^{in} , α).
- 6) $(\mathsf{tx}^{\mathsf{vc}}, \mathsf{rList}, \mathsf{onion}_0) := \mathsf{genTxVc}(U_0, \mathsf{channelList}, \mathsf{tx}^{\mathsf{in}})$ 7) $\mathsf{paySet} := \mathsf{paySet} \cup \{(\mathsf{pid}, \tau_\mathsf{f} := \tau + n \cdot (2 + t_\mathsf{u}) + 2 + t_\mathsf{o}, U_n)\}$ $(\mathsf{sk}_{\widetilde{U_0}}, \theta_{\epsilon_0}, R_0, U_1, \mathsf{onion}_1)$

checkTxVc $(U_0,U_0.a,U_0.b,\mathsf{tx^{vc}},\mathsf{rList},\mathsf{onion}_0)$ Set local(pid) := $(\mathsf{tx^{vc}},T)$.

- Send (sid, pid, pre-create-vc, $\overline{\gamma_{vc}}$, tx^{vc} , T) $\stackrel{\tau_0}{\hookrightarrow} U_n$, wait
- 11) Send (ssid_C, PRE-CREATE, $\overline{\gamma_{vc}}$, tx^{vc}, 0, $T \tau_0$) $\xrightarrow{\tau_0+1}$
- 12) If not (ssid_C, PRE-CREATED, $\overline{\gamma_{vc}}$.id) $\stackrel{\tau_0+1+t_o}{\longleftrightarrow} \mathcal{F}_{Channel}$, go idle.

 13) Set $\alpha_0 := \alpha + \text{fee} \cdot (n-1)$ and compute:
- - $\vec{\theta}_0 := \text{genStateOutputs}(\overline{\gamma_0}, \alpha_0, T)$
 - $\mathsf{tx}_0^\mathsf{r} := \mathsf{genRefTx}(\vec{\theta_0}, \theta_{\epsilon_0}, U_0)$

³In reality, they can take part in multiple VCs, update, close or use their channels in some other fashion while a VC is open. For this, they recreate the output used for the collateral and tx_i, but we omit this for readability.

- 14) Set right(pid) := $(\overline{\gamma_0}, \vec{\theta_0}, \mathsf{tx}_0^\mathsf{r}, \mathsf{sk}_{\widetilde{U_0}})$.
- (sid, pid, open-reg, tx^{vc} , rList, onion₁, $\vec{\theta}_0$, tx_0^r)

 U_n upon (sid, pid, pre-create-vc, $\overline{\gamma_{vc}}$, tx^{vc} , T) $\stackrel{\tau}{\leftarrow} U_0$

- 1) (ssid_C, PRE-CREATE, $\overline{\gamma_{vc}}$, tx^{vc}, 0, $T-\tau$) $\stackrel{\tau}{\hookrightarrow} \mathcal{F}_{Channel}$
- 2) If not (ssid_C, PRE-CREATED, $\overline{\gamma_{vc}}$.id) $\xleftarrow{\tau+t_o}$ $\mathcal{F}_{Channel}$, mark

Open: In every round, every node $U_{i+1} \in \mathcal{P}$ does the following. We denote τ_x as the current round.

U_{i+1} upon

(sid, pid, open-req, $\mathsf{tx}^{\mathsf{vc}}$, rList , onion_{i+1} , $\vec{\theta_i}$, $\mathsf{tx}_i^{\mathsf{r}}$) $\stackrel{\tau_x}{\longleftarrow} U_i$

- 1) Perform the following checks:
 - Verify that pid ∉ pidSet. Add pid to pidSet
 - Let $x := \text{checkTxVc}(U_{i+1}, U_{i+1}.a, U_{i+1}.b, \mathsf{tx^{vc}}, \mathsf{rList},$ $\begin{array}{ll} \text{onion}_{i+1}). & & \\ \text{Check} & \text{that} & x \neq \bot, \text{ but } & \text{instead} & x \\ (\mathsf{sk}_{\widetilde{U_{i+1}}}, \theta_{\epsilon_{i+1}}, R_{i+1}, U_{i+2}, \mathsf{onion}_{i+2}). \end{array}$
 - Set $\alpha_i = \vec{\theta_i}[0]$.cash and extract T from $\vec{\theta}_{i-1}[0].\phi$ (the parameter of AbsTime()).
 - Check that there exists a channel between $U_{\underline{i}}$ and U_{i+1} and call this channel $\overline{\gamma_i}$. Verify that $\vec{\theta_i}$ genStateOutputs $(\overline{\gamma_i}, \alpha_i, T)$
 - Check that $\mathsf{tx}_i^\mathsf{r} := \mathsf{genRefTx}(\vec{\theta_i}, \theta_{\epsilon_x}, U_i)$, where θ_{ϵ_x} is an output of tx^{vc} , s.t. $\bar{\theta}_{\epsilon_x} \neq \theta_{\epsilon_{i+1}}$.
- 2) If one or more of the previous checks fail, abort. Otherwise, send (sid, pid, OPEN, $\mathsf{tx}^{\mathsf{vc}}, \theta_{\epsilon_{i+1}}, R_i, U_i, U_{i+2}, \alpha_i, T) \overset{\tau_x}{\longleftrightarrow} \mathcal{E}.$
- 3) If (sid, pid, OPEN-ACCEPT, $\overline{\gamma_{i+1}}$) $\stackrel{\tau_x}{\longleftrightarrow}$ \mathcal{E} , generate $\sigma_{U_{i+1}}(\mathsf{tx}_i^{\mathsf{r}})$. Otherwise stop.
- 4) Set local(pid) := (tx_i^{er}, T) , left(pid) := $(\overline{\gamma_i}, \vec{\theta_i}, tx_i^r)$ and $(\text{sid}, \text{pid}, \text{open-ok}, \sigma_{U_{i+1}}(\mathsf{tx}_i^\mathsf{r})) \overset{\tau_x}{\hookrightarrow} U_i.$

 U_i upon (sid, pid, open-ok, $\sigma_{U_{i+1}}(\mathsf{tx}_i^\mathsf{r})) \stackrel{\tau_i+2}{\longleftrightarrow} U_{i+1}$

(The round τ_i given U_i and pid is defined in Setup or in Open step (6), the round when the update is successful.)

5) Check that $\sigma_{U_{i+1}}(\mathsf{tx}_i^\mathsf{r})$ is a valid signature for tx_i^r . If yes, set $\mathsf{rightSig}(\mathsf{pid}) := \sigma_{U_{i+1}}(\mathsf{tx}_i^\mathsf{r}) \text{ and } (\mathsf{ssid}_C, \mathsf{UPDATE}, \overline{\gamma_i}.\mathsf{id}, \overline{\theta_i})$ $\stackrel{\tau_i+2}{\longleftrightarrow} \mathcal{F}_{Channel}.$

 $U_{i+1} \text{ upon } (\texttt{ssid}_C, \texttt{UPDATED}, \overline{\gamma_i}.\mathsf{id}, \vec{\theta_i}) \xleftarrow{\tau_x + 1 + t_u} \mathcal{F}_{Channel}$

- 6) Define $au_{(i+1)}:= au_x+1+t_u$. 7) If U_{i+1} is not the receiver, using the values of step 1:

 - $\begin{array}{l} \bullet \ \ \operatorname{Send} \ (\operatorname{sid},\operatorname{pid},\operatorname{OPENED}) \stackrel{\tau_{i+1}}{\longleftrightarrow} \mathcal{E}. \\ \bullet \ \ (\operatorname{sk}_{\widetilde{U_{i+1}}},\theta_{\epsilon_{i+1}},R_{i+1},U_{i+2},\operatorname{onion}_{i+2}) \end{array}$ $\operatorname{checkTxVc}(U_{i+1}, U_{i+1}.a, U_{i+1}.b, \operatorname{tx}_i^{\operatorname{er}}, \operatorname{rList}, \operatorname{onion}_{i+1})$
 - $\vec{\theta}_{i+1} := \text{genStateOutputs}(\overline{\gamma_{i+1}}, \alpha_i \text{fee}, T)$
 - $\operatorname{tx}_{i+1}^{\mathsf{r}} := \operatorname{genRefTx}(\vec{\theta_{i+1}}, \theta_{\epsilon_{i+1}}, U_{i+1})$
 - Set right(pid) := $(\overline{\gamma_{i+1}}, \vec{\theta}_{i+1}, \mathsf{tx}^{\mathsf{r}}_{i+1}, \mathsf{sk}_{\widetilde{U_{i+1}}})$
 - Send the message (sid, pid, open-req, $\mathsf{tx}^{\mathsf{vc}}$, rList, onion_{i+2}, $\vec{\theta}_{i+1}$, $\mathsf{tx}^{\mathsf{r}}_{i+1}$) $\stackrel{\tau_{i+1}}{\longleftrightarrow} U_{i+2}$.
- 8) If U_{i+1} is the receiver:
 - $msg := GetRoutingInfo(onion_{i+1}, U_{i+1})$

ullet Create the signature $\sigma_{U_n}(\mathsf{tx}_i^\mathsf{er})$ as confirmation and send $(\text{sid}, \text{pid}, \text{finalize}, \mathsf{tx}^{\mathsf{vc}}, \sigma_{U_n}(\mathsf{tx}^{\mathsf{vc}})) \overset{\tau_{i+1}}{\longleftrightarrow} U_0$. Send the message (sid, pid, VC-OPENED, $\mathsf{tx}^{\mathsf{vc}}, T, \alpha_i \stackrel{\tau_{i+1}}{\longleftrightarrow} \mathcal{E}$.

Finalize

 U_0 in every round τ

For every entry (pid, τ_f , U_n) \in paySet do the following if $\tau = \tau_f$:

- Upon receiving (sid, pid, finalize, tx^{vc}, σ_{Un}(tx^{vc})) ← U_n, continue if σ_{Un}(tx^{vc}) is a valid signature for tx^{vc}. Otherwise, go to step (3).
 Let (x, T) = local(pid). If x = tx^{vc}, go idle. Otherwise, continue with the next step.
 Sign tx^{vc} yielding σ_{U0}(tx^{vc}) and set tx^{vc} := (tx^{vc}, (σ_{U0}(tx^{vc}))).
- Send $(ssid_L, POST, \overline{tx^{vc}})$ $\stackrel{\tau}{\hookrightarrow}$ \mathcal{G}_{Ledger} and remove (pid, τ_f , U_n) from paySet.

Update VC

While VC is open, the sending and the receiving endpoint can update the VC using PRE-UPDATE of $\mathcal{F}_{Channel}$ just as they would a ledger channel.

Close VC

Shutdown: In every round, every node $U_n \in \mathcal{P}$ does the following. We denote τ_0 as the current round.

 U_n upon (sid, pid, SHUTDOWN, α'_{n-1}) $\stackrel{ au_n}{\longleftarrow} \mathcal{E}$

- 1) If pid $\not\in$ pidSet, abort. 2) If U_n is not the receiving endpoint in the VC, abort.
- 3) Retrieve $(\overline{\gamma_{n-1}}, \vec{\theta_{n-1}}, \mathsf{tx}^\mathsf{r}_{n-1}) := \mathsf{left}(\mathsf{pid})$
- 4) Extract $\theta_{\epsilon_{n-1}} \in \mathsf{tx}_{n-1}^{\mathsf{r}}.\mathsf{input}$
- 5) Extract T from $\vec{\theta}_{n-1}[0].\phi$
- 6) Let $\alpha_i := \vec{\theta}_{n-1}[0]$.cash. If not $0 \le \alpha_i' \le \alpha_i$, abort. Compute:

 - $$\begin{split} \bullet & \ \vec{\theta}'_{n-1} := \texttt{genNewState}(\overline{\gamma_{n-1}}, \alpha'_{n-1}, T) \\ \bullet & \ \texttt{tx}'_{n-1} := \texttt{genRefTx}(\vec{\theta}'_{n-1}, \theta_{\epsilon_{n-1}}, U_{n-1}) \end{split}$$
- 7) Create the signature $\sigma_{U_n}(\mathsf{tx}_{n-1}^{\mathsf{r}'})$
- 8) Send (sid, pid, close-req, $\vec{\theta}'_{n-1}$, tx''_{n-1} , $\sigma_{U_n}(\mathsf{tx}''_{n-1})$) $\overset{\tau_0}{\longleftrightarrow}$

Close: In every round, every node $U_i \in \mathcal{P}$ does the following. We denote τ_x as the current round.

 U_i upon (sid, pid, close-req, $\vec{\theta}_i'$, $\mathsf{tx}_i^{\mathsf{r}'}$, $\sigma_{U_{i+1}}(\mathsf{tx}_i^{\mathsf{r}'})$) $\stackrel{\tau_x}{\longleftrightarrow} U_{i+1}$

- 1) If pid ∉ pidSet, abort.
- 2) Retrieve $(\overline{\gamma_i}, \vec{\theta_i}, \mathsf{tx}_i^\mathsf{r}, \mathsf{sk}_{\widetilde{U_i}}) := \mathsf{right}(\mathsf{pid})$
- 3) If $\overline{\gamma_i}$ right $\neq U_{i+1}$, abort. If $\vec{\theta_i}[0] \notin \mathsf{tx}_i^\mathsf{r}$ input, abort. 4) Extract $\theta_{\epsilon_i} \in \mathsf{tx}_i^\mathsf{r}$ input

- 5) Extract T from $\vec{\theta_i}[0].\phi$ and $\alpha_i := \vec{\theta_i}[0].\text{cash}$ 6) Extract T' from $\vec{\theta_i}[0].\phi$ and $\alpha_i' := \vec{\theta_i}[0].\text{cash}$ 7) If $T' \neq T$, abort. If not $0 \leq \alpha_i' \leq \alpha_i$, abort.
 8) If $\vec{\theta_i}' \neq \text{genNewState}(\overline{\gamma_i}, \alpha_i', T)$, abort.
 9) If $\text{tx}_i' \neq \text{genRefTx}(\vec{\theta_i}, \theta_{\epsilon_i}, U_i)$, abort.

- 10) If $\sigma_{U_{i+1}}(\mathsf{tx}_i^{\mathsf{r}'})$ is not a valid signature for $\mathsf{tx}_i^{\mathsf{r}'}$, abort.
- 11) Send (sid, pid, CLOSE, α_i') $\stackrel{\tau_x}{\longleftrightarrow} \mathcal{E}$
- 12) If not (sid, pid, CLOSE-ACCEPT) $\stackrel{\tau_x}{\longleftrightarrow} \mathcal{E}$, abort.
- 13) (ssid_C, UPDATE, $\overline{\gamma_i}$.id, $\overrightarrow{\theta_i'}$) $\stackrel{\tau_x}{\hookrightarrow} \mathcal{F}_{Channel}$.

U_{i+1} upon (ssid_C, UPDATED, $\overline{\gamma_i}$.id, $\vec{\theta_i'}$) $\stackrel{\tau_i+1+t_u}{\longleftrightarrow} \mathcal{F}_{Channel}$

14) Set left(pid) := $(\overline{\gamma_i}, \vec{\theta_i'}, \mathsf{tx}_i^{\mathsf{r}'})$

U_i upon (ssid_C, UPDATED, $\overline{\gamma_i}$.id, $\vec{\theta_i'}$) $\stackrel{\tau_x + t_u}{\longleftarrow} \mathcal{F}_{Channel}$

- 15) Let $\tau_i := \tau_x + t_u$
- 16) Set rightSig(pid) := $\sigma_{U_{i+1}}(\mathsf{tx}_i^{\mathsf{r}'})$ and set right(pid) := $(\overline{\gamma_i}, \overline{\theta}_i', \operatorname{tx}_i'', \operatorname{sk}_{\widetilde{U_i}}).$ 17) If U_i is not the sending endpoint:
- - Retrieve $(\overline{\gamma_{i-1}}, \vec{\theta}_{i-1}, \mathsf{tx}^{\mathsf{r}}_{i-1}) := \mathsf{left}(\mathsf{pid})$
 - Extract $\theta_{\epsilon_{i-1}} \in \mathsf{tx}_{i-1}^\mathsf{r}$.input
 - $$\begin{split} \bullet & \ \vec{\theta}_{i-1}' := \texttt{genNewState}(\overline{\gamma_{i-1}}, \alpha_i' + \texttt{fee}, T) \\ \bullet & \ \texttt{tx}_{i-1}' := \texttt{genRefTx}(\vec{\theta}_{i-1}', \theta_{\epsilon_{i-1}}, U_{i-1}) \end{split}$$

 - Create the signature $\sigma_{U_i}(\mathsf{tx}_{i-1}^{\mathsf{r}'})$
 - Send (sid, pid, close-req, $\vec{\theta}'_{i-1}$, tx''_{i-1} , $\sigma_{U_i}(\mathsf{tx}''_{i-1})$) $\stackrel{\tau_i}{\hookrightarrow} U_{i-1}$.
 - (sid, pid, CLOSED) $\stackrel{\tau_i}{\hookrightarrow} \mathcal{E}$
- 18) If U_i is the sending endpoint:
 - (sid, pid, VC-CLOSED) $\stackrel{\tau_i}{\hookrightarrow} \mathcal{E}$

Emergency-Offload

U_0 in every round τ

For every entry $(pid, \tau_f, U_n) \in paySet$ do the following:

- 1) Let $(\mathsf{tx}^{\mathsf{vc}}, T) := \mathsf{local}(\mathsf{pid})$. 2) If $\tau < T t_{\mathsf{c}} 3\Delta$, continue with next loop iteration. 3) Remove $(\mathsf{pid}, \tau_{\mathsf{f}}, U_n)$ from paySet.
- 4) Sign $\mathsf{tx}^{\mathsf{vc}}$ yielding $\sigma_{U_0}(\mathsf{tx}^{\mathsf{vc}})$ and set $\overline{\mathsf{tx}^{\mathsf{vc}}} := (\mathsf{tx}^{\mathsf{vc}}, (\sigma_{U_0}(\mathsf{tx}^{\mathsf{vc}})))$. Send (ssid_L, POST, $\overline{\mathsf{tx^{vc}}}$) $\overset{\tau}{\hookrightarrow} \mathcal{G}_{Ledger}$.

Respond

U_i at the end of every round

Let t be the current round. Do the following:

- 1) For every pid in right.keyList(), let $(\overline{\gamma_i}, \theta_i, \mathsf{tx}_i^\mathsf{r}, \mathsf{sk}_{\widetilde{iL}}) :=$ right(pid), let $(tx^{vc}, T) := local(pid)$ and do the following. If $t < T - t_c - 2\Delta$, $\mathsf{tx^{vc}}$ is on the ledger $\mathcal L$ and $\overline{\gamma_i}.\mathsf{st} = \vec{\theta_i}$, do
 - Remove the entry for pid from right, send $(ssid_C, CLOSE, \overline{\gamma_i}.id) \stackrel{\iota}{\hookrightarrow} \mathcal{F}_{Channel}.$
 - If a transaction tx with tx.output $= \vec{\theta_i}$ is on \mathcal{L} in round
 - Sign tx_i^r to yield $\sigma_{U_i}(\operatorname{tx}_i^r)$ and use $\operatorname{sk}_{\widetilde{U_i}}$ to sign tx_i^r to yield
 - ullet Set $\overline{\mathsf{tx}_i^\mathsf{r}} := (\mathsf{tx}_i^\mathsf{r}, (\sigma_{U_i}(\mathsf{tx}_i^\mathsf{r}), \mathsf{rightSig}(\mathsf{pid}), \sigma_{\widetilde{U_i}}(\mathsf{tx}_i^\mathsf{r})))$ and
 - $(\mathtt{ssid}_L,\mathtt{POST},\overline{\mathsf{tx}_i^r}) \overset{\iota_{1}+\Delta}{\longleftrightarrow} \mathcal{G}_{Ledger}.$ When it appears on $\mathcal L$ in round $t_2 < T$, send (sid, pid, REVOKED) $\stackrel{t_2}{\hookrightarrow} \mathcal{E}$
- 2) For every pid in left.keyList(), let $(\overline{\gamma_{i-1}}, \vec{\theta}_{i-1}, \mathsf{tx}^\mathsf{r}_{i-1}) := \mathsf{left}(\mathsf{pid})$, let $(\mathsf{tx}^\mathsf{vc}, T) := \mathsf{local}(\mathsf{pid})$ and do the following. If $t \geq T$ and a transaction tx with tx.output $= \vec{\theta}_{i-1}$ is on the ledger \mathcal{L} , but not $\mathsf{tx}_{i-1}^\mathsf{r}$, do the following:
 - Remove the entry for pid from left and create $tx_{i-1}^p :=$ genPayTx $(\overline{\gamma_{i-1}}.st, U_i)$. Sign tx_{i-1}^p yielding $\sigma_{U_i}(tx_{i-1}^p)$.

- $:= (\mathsf{tx}_{i-1}^\mathsf{p}, \sigma_{U_i}(\mathsf{tx}_{i-1}^\mathsf{p}))$ and send $(\operatorname{ssid}_L, \operatorname{POST}, \overline{\operatorname{tx}_{i-1}^{\operatorname{p}}}) \overset{t}{\hookrightarrow} \mathcal{G}_{Ledger}.$ • If it appears on $\mathcal L$ in round $t_1 \leq t + \Delta$, send
- $(\text{sid}, \text{pid}, \text{FORCE-PAY}) \stackrel{t_1}{\hookrightarrow} \mathcal{E}$

5. Simulation

In this section we provide the code for the simulator S, which can simulate the protocol in the ideal world, and give the proof that the protocol (see Appendix F.4) UC-realizes the ideal functionality \mathcal{F}_{VC} shown in Appendix F.3.

Simulator

Local variables:

A map, storing the channel $\overline{\gamma_{i-1}}$ and output $\theta_{\epsilon_{i-1}}$ for a given keypair consisting of a payment id pid and a user U_i , or (\perp, \perp) if U_i is the sending endpoint.

A map, storing the transaction tx_i^r for a given right keypair consisting of a payment id pid and a user U_i .

rightSig A map, storing the signature of the right neighbor for the transaction stored in right for a given keypair consisting of a payment id pid and a user U_i .

Simulator for init phase

(sid, init) Upon \mathcal{F}_{VC} send $(\text{sid}, \text{init-ok}, t_{\mathsf{u}}, t_{\mathsf{c}}, t_{\mathsf{o}}) \stackrel{t_{\mathsf{init}}}{\longleftrightarrow} \mathcal{F}_{VC}.$

Simulator for Open-VC phase

Pre-create VC

- 1) Upon (sid, pid, pre-create-vc, $\overline{\gamma_{vc}}$, tx^{vc} , T) $\stackrel{\tau}{\hookleftarrow}$ U_0 if U_0 dishonest, go to step (3).
- 2) Upon (sid,pid,pre-create-vc, $\overline{\gamma_{\text{vc}}}$,tx $^{\text{vc}}$,T) $\stackrel{\tau}{\hookleftarrow}$ \mathcal{F}_{VC} if U_0 honest, do the following. If U_n honest go to step (3). If U_n dishonest, send (sid, pid, pre-create-vc, $\overline{\gamma_{\rm vc}}$, ${\sf tx^{\rm vc}}, T) \stackrel{\tau}{\hookrightarrow} U_n$ and go idle.
- 3) $(ssid_C, PRE-CREATE, \overline{\gamma_{vc}}, tx^{vc}, 0, T-\tau) \stackrel{\tau}{\hookrightarrow} \mathcal{F}_{Channel}.$
- 4) If not (ssid_C, PRE-CREATED, $\overline{\gamma_{vc}}$.id) $\stackrel{\tau+t_o}{\longleftrightarrow} \mathcal{F}_{Channel}$, mark VC as unusable.

a) Case U_i is honest, U_{i+1} dishonest

- 1) Upon receiving (sid, pid, open, tx^{vc} , rList, onion_{i+1}, α_i , T,
- 3) $\theta_i := \text{genStateOutputs}(\overline{\gamma_i}, \alpha_i, T)$
- 4) $tx_i^r := genRefTx(\vec{\theta_i}, \theta_{\epsilon_i}, U_i)$
- 5) (sid,pid,open-req,tx^{vc},rList,onion_{i+1}, $\vec{\theta_i}$,tx^r_i) $\stackrel{\tau}{\hookrightarrow}$ U_{i+1} 6) Upon (sid,pid,open-ok, $\sigma_{U_{i+1}}$ (tx^r_i)) $\stackrel{\tau}{\longleftrightarrow}$ U_{i+1} , check
- that $\sigma_{U_{i+1}}(\mathsf{tx}_i^r)$ is a valid signature for tx_i^r . If not, go idle.

 7) Set rightSig(pid, U_i) := $\sigma_{U_{i+1}}(\mathsf{tx}_i^r)$, right(pid, U_i) := tx_i^r
- 8) Send (ssid_C, UPDATE, $\overline{\gamma_i}$.id, $\vec{\theta_i}$) $\stackrel{\tau+2}{\longleftrightarrow} \mathcal{F}_{Channel}$.

- 9) If not (ssid_C, UPDATED, $\overline{\gamma_i}$.id, $\vec{\theta_i}$) $\stackrel{\tau+2+t_u}{\longleftrightarrow}$ $\mathcal{F}_{Channel}$, go
- 10) Set left(pid, U_i) := $(\overline{\gamma_{i-1}}, \theta_{\epsilon_{i-1}})$
- 11) Send(sid, pid, register, $\overline{\gamma_i}$, $\vec{\theta_i}$, $\mathsf{tx^{vc}}$, T, θ_{ϵ_i} , R) $\overset{\tau}{\hookrightarrow}$ \mathcal{F}_{VC} .

b) Case U_i is honest, U_{i-1} dishonest

- 1) Upon (sid, pid, open-reg, tx^{vc} , rList, onion_i, $\vec{\theta}_{i-1}$, tx_{i-1}^{r})
 - Let $\alpha_{i-1} := \vec{\theta}_{i-1}[0]$.cash and extract T from $\vec{\theta}_{i-1}[0].\phi$ (the parameter of AbsTime()). Let $\overline{\gamma_{i-1}}$ be the channel between U_{i-1} and U_i
- 2) Let $x:= \operatorname{checkTxVc}(U_i,U_i.a,U_i.b,\operatorname{tx^{vc}},\operatorname{rList},\operatorname{onion}_i).$ Check that $x\neq \bot$, but instead $x=(\operatorname{sk}_{\widetilde{U_i}},\theta_{\epsilon_i},R_i,U_{i+1},\operatorname{onion}_{i+1}).$ Otherwise, go idle.
- 3) Check that there exists a channel between and U_{i+1} and call this channel $\overline{\gamma_i}$. Verify = genStateOutputs $(\overline{\gamma_{i-1}}, \alpha_{i-1}, T)$ $\mathsf{tx}_i^\mathsf{r} := \mathsf{genRefTx}(\theta_{i-1}, \theta_{\epsilon_{i-1}}, U_i), \text{ where } \theta_{\epsilon_{i-1}} \in$ and $\theta_{\epsilon_{i-1}} \neq \theta_{\epsilon_i}$.
- 4) (sid, pid, check-id, $\mathsf{tx^{vc}}, \theta_{\epsilon_i}, R_i, U_{i-1}, U_i, U_{i+1}, \alpha_i, T$) $\stackrel{\prime}{\hookrightarrow} \mathcal{F}_{VC}$
- 5) If not (sid, pid, ok, $\overline{\gamma_i}$) $\stackrel{\tau}{\hookleftarrow}$ \mathcal{F}_{VC} , go idle. Let $U_{i+1} :=$
- 6) Sign $\mathsf{tx}_{i-1}^\mathsf{r}$ on behalf of U_i yielding $\sigma_{U_i}(\mathsf{tx}_{i-1}^\mathsf{r})$ and
- $(\operatorname{sid},\operatorname{pid},\operatorname{open-ok},\sigma_{U_i}(\operatorname{tx}_{i-1}^r)) \overset{\tau}{\hookrightarrow} U_{i-1}.$ 7) Upon $(\operatorname{ssid}_C,\operatorname{UPDATED},\overline{\gamma_{i-1}}.\operatorname{id},\vec{\theta}_{i-1}) \overset{\tau+1+t_u}{\longleftrightarrow} \mathcal{F}_{Channel},$ $(\text{sid}, \text{pid}, \text{register}, \overline{\gamma_{i-1}}, \vec{\theta}_{i-1}, \mathsf{tx^{vc}}, T, \bot, \bot) \stackrel{\tau}{\hookrightarrow} \mathcal{F}_{VC}.$ Otherwise, go idle.
- So Set left(pid, U_i) := $(\overline{\gamma_{i-1}}, \theta_{\epsilon_{i-1}})$. 9) If $U_i = U_n$ (if $(\mathsf{sk}_{\widetilde{U_i}}, \theta_{\epsilon_i}, R_i, U_{i+1}, \mathsf{onion}_{i+1})$ $(\top, \top, \top, \top, \top)$ holds), and U_0 is honest, d se $(\text{sid}, \text{pid}, \text{vc-open}, \text{tx}^{\text{vc}}) \xrightarrow{\tau+1+t_u} \xrightarrow{\tau+1+t_u}$ \mathcal{F}_{VC} . If U_0 is dishonest, create signature $\sigma_{U_n}(\mathsf{tx^{vc}})$ on behalf of U_n and send (sid,pid,finalize,tx $^{\text{vc}}$, σ_{U_n} (tx $^{\text{vc}}$)) $\stackrel{\tau^{+1+t_u}}{\longleftarrow} U_0$. In both cases, send via \mathcal{F}_{VC} to the dummy user U_n the message (sid, pid, VC-OPENED, $\mathsf{tx}^{\mathsf{vc}}, T, \alpha_{i-1}$) $\overset{\tau^{+1+t_u}}{\longleftrightarrow} U_n$. Go Idle. 10) Send via \mathcal{F}_{VC} to the dummy user U_i the message
- $(\text{sid}, \text{pid}, \text{OPENED}) \xrightarrow{\tau+1+t_{\mathsf{u}}} U_i.$
- 11) If U_{i+1} honest, call process(sid, pid, tx^{vc} , $\overline{\gamma_{i-1}}$, $\overline{\gamma_i}$, R_i , onion_i, α_i , T).
- 12) If U_{i+1} dishonest, go to step Simulator U_i honest, U_{i+1} dishonest step 1 with parameters (pid, tx^{vc} , rList, onion_{i+1}, α_{i-1} fee, $T, \overline{\gamma_{i-1}}, \overline{\gamma_i}, \theta_{\epsilon_{i-1}}, \theta_{\epsilon_i}$).

process(sid, pid, $\mathsf{tx}^{\mathsf{vc}}, \overline{\gamma_{i-1}}, \overline{\gamma_i}, R_i, \mathsf{onion}_i, \alpha_{i-1}, T)$

Let τ be the current round.

- 1) Initialize nodeList := $\{U_i\}$ and onions, rMap, stealthMap as empty maps.
- 2) $(U_{i+1}, \mathsf{msg}_i, \mathsf{onion}_{i+1}) := \mathsf{GetRoutingInfo}(\mathsf{onion}_i)$
- 3) stealthMap $(U_i) := \theta_{\epsilon_i}$
- 4) $\mathsf{rMap}(U_i) := R_i$ 5) While U_i and U_{i+1} honest:
 - checkTxVc($U_{i+1}, U_{i+1}.a, U_{i+1}.b, \mathsf{tx}^{\mathsf{vc}}, \mathsf{rList},$ x onion $_{i+1}$):
 - \circ If $x = \bot$, append U_{i+1} and then \bot to nodeList and break
 - If $x = (\top, \top, \top, \top, \top)$, append U_{i+1} to nodeList and
 - break the loop. \circ Else, if $x=(\operatorname{sk}_{\widetilde{U_{i+1}}},\theta_{\epsilon_{i+1}},U_{i+2},\operatorname{onion}_{i+2}),$ do the
 - Append U_{i+1} to nodeList
 - onions $(U_{i+2}) := \text{onion}_{i+2}$
 - $rMap(U_{i+1}) := R_{i+1}$

- stealthMap $(U_{i+1}) := \theta_{\epsilon_{i+1}}$
- If U_{i+2} is dishonest, append U_{i+2} to nodeList and break the
- Set i := i + 1 (i.e., continue loop for U_{i+1} and U_{i+2})
- 6) Send (sid, pid, continue, nodeList, tx^{vc}, onions, rMap, rList, stealthMap, $\alpha_{i-1}, T, \overline{\gamma_{i-1}}) \stackrel{\tau}{\hookrightarrow} \mathcal{F}_{VC}$

^aFor simplicity, assume that the U_n (and in the case it is honest, the simulator) knows the sender. As the payment is usually tied to the exchange of some goods, this is a reasonable assumption. Note that in practice, this is not necessary, as the sender can be embedded in the routing information

Simulator for finalize and emergency-offload phase

a) Publishing tx^{vc}

Upon receiving a message (sid, pid, offload, $\mathsf{tx}^\mathsf{vc}, U_0$) $\overset{\leftarrow}{\leftarrow}$ \mathcal{F}_{VC} and U_0 honest, sign tx^vc on behalf of U_0 yielding $\sigma_{U_0}(\mathsf{tx}^\mathsf{vc})$. Set $\overline{\mathsf{tx^{vc}}} := (\mathsf{tx^{vc}}, \sigma_{U_0}(\mathsf{tx^{vc}}))$ and send $(\mathsf{ssid}_L, \mathsf{POST}, \overline{\mathsf{tx^{vc}}}) \hookrightarrow {}^{\mathsf{T}}$ \mathcal{G}_{Ledger} .

b) Case U_n honest, U_0 dishonest

Upon message (sid,pid,finalize,tx^{vc}) $\stackrel{\tau}{\longleftrightarrow}$ \mathcal{F}_{VC} , sign tx^{vc} on behalf of U_n yielding $\sigma_{U_n}(\mathsf{tx}^{\mathsf{vc}})$. Send $(\text{sid}, \text{pid}, \text{finalize}, \text{tx}^{\text{vc}}, \sigma_{U_n}(\text{tx}^{\text{vc}})) \stackrel{\tau}{\hookrightarrow} U_0.$

c) Case U_n dishonest, U_0 honest

Upon message (sid, pid, finalize, tx^{vc} , $\sigma_{U_n}(tx^{vc})$) $\stackrel{\tau}{\hookleftarrow}$ U_n , send (sid, pid, confirmed, $\mathsf{tx}^{\mathsf{vc}}, \sigma_{U_n}(\mathsf{tx}^{\mathsf{vc}})) \stackrel{\tau}{\hookrightarrow} \mathcal{F}_{VC}$.

Simulator for Close-VC phase

a) Case U_i is honest, U_{i-1} dishonest

- 1) Upon (sid, pid, close, $\alpha'_{i-1}, \overline{\gamma_{i-1}}) \stackrel{\leftarrow}{\leftarrow} \mathcal{F}_{VC}$ or upon being called by the simulator $\mathcal S$ itself in round τ with parameters $\begin{array}{l} (\mathrm{pid},\alpha_{i-1}^{\prime},\overline{\gamma_{i-1}}).\\ 2) \ \ \mathrm{Retrieve} \ (\overline{\gamma_{i-1}},\underline{\theta_{\epsilon_{i-1}}}) := \mathrm{left}(\mathrm{pid},U_i). \end{array}$

- 3) Extract T from $\overline{\gamma_{i-1}}$.st[0]. 4) Let $U_i := \overline{\gamma_i}$.left and $U_{i+1} := \overline{\gamma_i}$.right.
- 5) $\vec{\theta}'_{i-1} := \operatorname{genNewState}(\overline{\gamma_{i-1}}, \alpha'_i, T)$
- 6) $\mathsf{tx}_i^\mathsf{r} := \mathsf{genRefTx}(\vec{\theta}_{i-1}', \theta_{\epsilon_{i-1}}, U_{i-1})$
- 7) Create the signature $\sigma_{U_i}(\mathsf{tx}_{i-1}^{r'})$ on U_i 's behalf.
- 8) Send (sid, pid, close-req, $\vec{\theta}'_{i-1}$, tx''_{i-1} , $\sigma_{U_i}(\mathsf{tx}''_{i-1})$) $\overset{\tau}{\hookrightarrow}$
- 9) If $(\operatorname{ssid}_C, \operatorname{UPDATED}, \overline{\gamma_{i-1}}.\operatorname{id}, \vec{\theta}'_{i-1}) \xleftarrow{\tau+1+t_u} \mathcal{F}_{Channel}$, send $(\operatorname{sid}, \operatorname{pid}, \operatorname{replace}, \overline{\gamma_{i-1}}, \vec{\theta}'_{i-1}) \xleftarrow{\tau+1+t_u} \mathcal{F}_{VC}$.

b) Case U_i is honest, U_{i+1} dishonest

- 1) Upon (sid,pid,close-req, $\vec{\theta_i}$,tx $_i^{r'}$, $\sigma_{U_{i+1}}$ (tx $_i^{r'}$)) $\stackrel{\tau}{\leftarrow} U_{i+1}$, let $\overline{\gamma_i}$ the channel between U_i and U_{i+1} .
- 2) Let $tx_i^r := right(pid, U_i)$. If no such entry exists, go idle.
- 3) Let $\vec{\theta}_i := \overline{\gamma_i}$ st and check that $\vec{\theta}_i[0] \in \mathsf{tx}_i^\mathsf{r}$ input. If not, go idle.
- 4) Extract $\theta_{\epsilon_i} \in \mathsf{tx}_i^\mathsf{r}$.input
- 5) Extract T from $\theta_i[0].\phi$ and $\alpha_i := \theta_i[0].\mathsf{cash}$
- 6) Extract T' from $\vec{\theta}_i'[0].\phi$ and $\alpha_i' := \vec{\theta}_i'[0].\text{cash}$ 7) If $T' \neq T$, abort. If not $0 \leq \alpha_i' \leq \alpha_i$, abort.
 8) If $\vec{\theta}_i' \neq \text{genNewState}(\overline{\gamma_i}, \alpha_i', T)$, abort.
 9) If $\text{tx}_i^r \neq \text{genRefTx}(\vec{\theta}_i', \theta_{\epsilon_i}, U_i)$, abort.

10) If $\sigma_{U_{i+1}}(\mathsf{tx}_i^{\mathsf{r}'})$ is not a valid signature for $\mathsf{tx}_i^{\mathsf{r}'}$, abort.

- 11) Via \mathcal{F}_{VC} to the dummy user U_i send (sid, pid, CLOSE, α_i') $\overset{\tau}{\hookrightarrow} U_i$ and expect the answer (sid, pid, CLOSE-ACCEPT) $\overset{\tau}{\hookleftarrow}$ U_i , otherwise go idle.
- 12) Send (ssid_C, UPDATE, $\overline{\gamma_i}$.id, $\vec{\theta_i'}$) $\stackrel{\tau}{\hookrightarrow} \mathcal{F}_{Channel}$.
- 13) Expect (ssid_C, UPDATED, $\overline{\gamma_i}$.id, $\overline{\theta_i'}$) $\stackrel{\tau+t_u}{\longleftrightarrow}$ $\mathcal{F}_{Channel}$, else go
- 14) Send (sid, pid, replace, $\overline{\gamma_i}$, $\overrightarrow{\theta_i'}$) $\stackrel{\tau}{\hookrightarrow} \mathcal{F}_{VC}$.

15) Set right(pid, U_i) := $\mathsf{tx}_i^{\mathsf{r}'}$

16) Retrieve $(\overline{\gamma_{i-1}}, \theta_{\epsilon_{i-1}}) := \text{left}(\text{pid}, U_i)$. 17) If $U_i = U_0$, send via \mathcal{F}_{VC} to the dummy user U_i the message $(\text{sid}, \text{pid}, \text{VC-CLOSED}) \xrightarrow{\tau + t_0} U_i$. Go idle. 18) Send via \mathcal{F}_{VC} to the dummy user U_i the message

 $(\text{sid}, \text{pid}, \text{CLOSED}) \xrightarrow{\tau + t_{u}} U_{i}.$

19) If U_{i-1} honest, send (sid, pid, continue-close, $\overline{\gamma_{i-1}}$,

 $\alpha_i' + \text{fee}) \xrightarrow{\tau + t_u} \mathcal{F}_{VC}$ 20) If dishonest, go to step Simulator U_i honest, U_{i+1} dishonest step 1 with parameters (pid, α'_i + fee, $\overline{\gamma_{i-1}}$).

Simulator for respond phase

In every round τ , upon receiving the following two messages, react accordingly.

1) Upon (sid, pid, post-refund, $\overline{\gamma_i}$, $\mathsf{tx^{vc}}$, θ_{ϵ_i} , R_i) $\overset{\tau}{\leftarrow}$ \mathcal{F}_{VC} .

• Extract α_i and T from $\overline{\gamma_i}$.st.output[0].

- is honest, create the genRefTx $(\overline{\gamma_i}.st[0], \theta_{\epsilon_i}, U_i).$ If transaction U_{i+1} tx_i^r Else, let $\mathsf{tx}_i^{\mathsf{r}} := \mathsf{right}(\mathsf{pid}, U_i)$
- Extract pictures θ_{ϵ_i} from output θ_{ϵ_i} of $\mathsf{tx^{vc}}$ and let $\mathsf{sk}_{\widetilde{U_i}} :=$ $\mathsf{GenSk}(U_i.a, U_i.b, \mathsf{pk}_{\widetilde{U_i}}, R_i).$
- Generate signatures $\sigma_{U_i}(\mathsf{tx}_i^\mathsf{r})$ and, using $\mathsf{sk}_{\widetilde{U_i}}$, $\sigma_{\widetilde{U_i}}(\mathsf{tx}_i^\mathsf{r})$ on
- behalf of U_i .

 If $U_{i+1} := \overline{\gamma_i}$ right is honest, generate signature $\sigma_{U_{i+1}}(\mathsf{tx}_i^\mathsf{r})$ on behalf of U_{i+1} . Else, let $\sigma_{U_{i+1}}(\mathsf{tx}_i^\mathsf{r}) := \mathsf{rightSig}(\mathsf{pid}, U_i)$
- Set $\overline{\mathsf{tx}_i^\mathsf{r}} := (\mathsf{tx}_i^\mathsf{r}, (\sigma_{U_i}(\mathsf{tx}_i^\mathsf{r}), \sigma_{U_{i+1}}(\mathsf{tx}_i^\mathsf{r}), \sigma_{\widetilde{U_i}}(\mathsf{tx}_i^\mathsf{r}))).$
- Send (ssid_L, POST, $\overline{\mathsf{tx}_i^r}$) $\overset{\tau}{\hookrightarrow} \mathcal{G}_{Ledger}$.
- 2) Upon (sid, pid, post-pay, $\overline{\gamma_i}$) $\stackrel{\tau}{\hookrightarrow} \mathcal{F}_{VC}$
 - Extract α_i and T from $\overline{\gamma_i}$.st.output[0]. Create the transaction $\mathsf{tx}_i^\mathsf{p} := \mathsf{genPayTx}(\overline{\gamma_i}.\mathsf{st}, U_{i+1}).$
 - Generate signatures $\sigma_{U_{i+1}}(\mathsf{tx}_i^\mathsf{p})$ and set tx_i^p $(\mathsf{tx}_i^\mathsf{p}, (\sigma_{U_{i+1}}(\mathsf{tx}_i^\mathsf{p}))).$
 - Send (ssid_L, POST, $\overline{\mathsf{tx}_i^{\mathsf{p}}}$) $\overset{\tau}{\hookrightarrow} \mathcal{G}_{Ledger}$.

Proof.

We proceed to show that for any environment \mathcal{E} an interaction with $\phi_{\mathcal{F}_{VC}}$ (the ideal protocol of ideal functionality \mathcal{F}_{VC}) via the dummy parties and S (ideal world) is indistinguishable from an interaction with Π and an adversary A. More formally, we show that the execution ensembles $EXEC_{F_{VC},S,\mathcal{E}}$ and EXEC_{Π,A,\mathcal{E}} are indistinguishable for the environment \mathcal{E} .

We use the notation $m[\tau]$ to denote that a message m is observed by \mathcal{E} at round τ . We interact with other ideal functionalities. These functionalities might in turn interact with the environment or parties under adversarial control, either by sending messages or by impacting public variables, i.e., the ledger \mathcal{L} . To capture this impact, we define a function obsSet (m, \mathcal{F}, τ) , returning a set of all by \mathcal{E} observable actions which are triggered by calling \mathcal{F} with message m in round τ .

In this proof, we do a case-by-case analysis of each corruption setting. We start with the view of the environment in the real world and follow with the view in the ideal world, simulated by S. Due to the similarities of the Open-VC, the Finalize well as the Respond phase and the Pay, Finalize and Respond phase in [9], parts of the corresponding proofs are taken verbatim from there.

Lemma 1. Let Σ be an EUF-CMA secure signature scheme. Then, the Open-VC phase of Π GUC-emulates the Open-VC phase of functionality \mathcal{F}_{VC} .

Proof:

We compare the execution ensembles for the open phase in the real and the ideal world. In Table VI we match the sequence of the Open-VC phase of the ideal and the real world and point to which code is executed. We divide this phase in setup and open. For readability, we define the following messages:

- $m_0 := (\text{sid}, \text{pid}, \text{pre-create-vc}, \overline{\gamma_{\text{vc}}}, \text{tx}^{\text{vc}}, T)$
- $m_1 := (\text{sid}, \text{pid}, \text{PRE-CREATE}, \overline{\gamma_{vc}}, \text{tx}^{vc}, 0, T \tau)$
- $m_2 := (\text{sid}, \text{pid}, \text{PRE-CREATED}, \overline{\gamma_{\text{vc}}}.\text{id})$
- $m_3 := (\text{sid}, \text{pid}, \text{open-req}, \mathsf{tx}^{\mathsf{vc}}, \mathsf{rList}, \mathsf{onion}_{i+1}, \theta_i, \mathsf{tx}_i^{\mathsf{r}})$
- $m_4 := (\mathrm{sid}, \mathrm{pid}, \mathrm{OPEN}, \mathrm{tx^{vc}}, \theta_{\epsilon_{i+1}}, R_i, U_i, U_{i+2}, \alpha_i, T)$
- $m_5 := (\text{sid}, \text{pid}, \text{OPEN-ACCEPT}, \overline{\gamma_{i+1}})$
- $m_6 := (\operatorname{sid}, \operatorname{pid}, \operatorname{open-ok}, \sigma_{U_{i+1}}(\operatorname{tx}_i^{\mathsf{r}}))$
- $m_7 := (\text{ssid}_C, \text{UPDATE}, \overline{\gamma_i}.\text{id}, \theta_i)$
- $m_8 := (\text{ssid}_C, \text{UPDATED}, \overline{\gamma_i}.\text{id}, \theta_i)$
- $m_9 := (sid, pid, OPENED)$ or, if sent by the receiver, $m_9 := (\text{sid}, \text{pid}, \text{VC-OPENED}, \text{tx}^{\text{vc}}, T, \alpha_i)$

Setup.

Real world: An honest U_0 performs SETUP in τ_0 to set up the initial objects and to pre-create the VC with U_n . In round τ_0 , U_0 sends m_0 to U_n (which $\mathcal E$ sees in round τ_0+1 only if U_n is corrupted) and then, after waiting 1 round, m_1 to $\mathcal{F}_{Channel}$. Note that an honest U_n receiving m_0 in some round τ , sends also a message m_1 to $\mathcal{F}_{Channel}$. If $\mathcal{F}_{Channel}$ received two valid messages m_1 from U_0 and U_n , it returns m_2 . Depending on the corruption setting, the ensemble

- $:= \qquad \{m_0[\tau_0 + 1]\} \quad \cup$ • EXEC $_{\Pi,\mathcal{A},\mathcal{E}}$ obsSet $(m_1, \mathcal{F}_{Channel}, \tau_0 + 1)$ for U_0 honest, U_n corrupted
- EXEC $_{\Pi,\mathcal{A},\mathcal{E}}$:= obsSet $(m_1,\mathcal{F}_{Channel},\tau_0+1)$ \cup obsSet $(m_1, \mathcal{F}_{Channel}, \tau_0 + 1)$ for U_0 honest, U_n honest, where m_1 is sent by each user.
- EXEC $_{\Pi,\mathcal{A},\mathcal{E}} := \mathsf{obsSet}(m_1,\mathcal{F}_{Channel},\tau)$ for U_0 corrupted, U_n honest

Ideal world: For an honest U_0 , \mathcal{F}_{VC} performs SETUP in τ_0 to set up the initial objects and to pre-create the VC. In round τ_0 , \mathcal{F}_{VC} asks \mathcal{S} to send m_0 to a dishonest U_n (who receives it in round $\tau_0 + 1$), or, if U_n is honest send m_1 to $\mathcal{F}_{Channel}$ in $\tau_0 + 1$ on behalf of U_n . In both cases, \mathcal{F}_{VC} sends m_1 to $\mathcal{F}_{Channel}$ in $\tau_0 + 1$. If U_0 is dishonest and U_n honest, S waits for a message m_0 from U_0 in some round τ and sends m_1 to $\mathcal{F}_{Channel}$. If $\mathcal{F}_{Channel}$ received two valid messages m_1 from U_0 and U_n , it returns m_2 . Depending on the corruption setting, the ensemble

• EXEC $_{\mathcal{F}_{VC},\mathcal{S},\mathcal{E}}$ $\{m_0[\tau_0 + 1]\} \cup$:=obsSet $(m_1, \mathcal{F}_{Channel}, \tau_0 + 1)$ for U_0 honest, U_n corrupted

TABLE VI: Explanation of the sequence names used in Lemma 1 and where they can be found in the ideal functionality (IF), Protocol (Prot) or Simulator (Sim).

	Real World		Ideal World		Output	Description
		U_i honest, U_{i+1} corrupted	U_i honest, U_{i+1} honest	U_i corrupted, U_{i+1} honest		
SETUP	Prot.OpenVC.Setup 1-15	IF.OpenVC.Setup 1-6, Sim.OpenVC.PrecreateVC 1-4, IF.OpenVC.Setup 7-10,12, Sim.OpenVC.a 1-5	IF.OpenVC.Setup 1-6, Sim.OpenVC.PrecreateVC 1-4, IF.OpenVC.Setup 7-11	Sim.OpenVC.PrecreateVC 1-4	$m_0,$ $2 \cdot m_1,$ m_3	Pre-Creates VC, performs setup and contacts next user
CREATE_STATE	Prot.OpenVC.Open 6-8	IF.OpenVC.Open 12,13 , Sim.OpenVC.a 1-5	IF.OpenVC.Open 12, 13	Sim.OpenVC.b 8-12	m_9 , m_3	Upon m_8 , sends message m_9 to \mathcal{E} . Then, ceates the objects to send in m_3 and sends it to next user (or finalize).
CHECK_STATE	Prot.OpenVC.Open 1-4	n/a	IF.OpenVC.Open 1-8	Sim.OpenVC.b 1-4 IF.Check Sim.OpenVC.b 5-7 IF.Register	$m_4, \\ m_6$	Checks if objects in m_3 are correct, sends m_4 to $\mathcal E$ and on m_5 , sends m_6 to U_i
CHECK_SIG	Prot.OpenVC.Open 5	Sim.OpenVC.a 6-11	IF.OpenVC.Open 9-11	n/a	m_7	Checks if signature of tx, is correct

- EXEC $_{\mathcal{F}_{VC},\mathcal{S},\mathcal{E}} := \mathsf{obsSet}(m_1,\mathcal{F}_{Channel},\tau_0+1) \cup \mathsf{obsSet}(m_1,\mathcal{F}_{Channel},\tau_0+1)$ for U_0 honest, U_n honest, where m_1 is sent for each user.
- EXEC $_{\mathcal{F}_{VC},\mathcal{S},\mathcal{E}}:=\mathsf{obsSet}(m_1,\mathcal{F}_{Channel},\tau)$ for U_0 corrupted, U_n honest

Open. 1. U_i honest, U_{i+1} corrupted.

Real world: After U_i performs either SETUP or CREATE_STATE, it sends m_3 to U_{i+1} in the current round τ . The environment $\mathcal E$ controls $\mathcal A$ and therefore U_{i+1} and will see m_3 in round $\tau+1$. Iff U_{i+1} replies with a correct message m_6 in $\tau+2$, U_i will perform CHECK_SIG and call $\mathcal F_{Channel}$ with message m_7 in the same round. The ensemble is $\mathrm{EXEC}_{\Pi,\mathcal A,\mathcal E}:=\{m_3[\tau+1]\}\cup \mathrm{obsSet}(m_7,\mathcal F_{Channel},\tau+2)$

Ideal world: After \mathcal{F}_{VC} performs either SETUP or simulator performs CREATE_STATE, the simulator sends m_3 to U_{i+1} in the current round τ . \mathcal{E} will see m_3 in round $\tau+1$. Iff U_{i+1} replies with a correct message m_6 in $\tau+2$, the simulator will perform CHECK_SIG and call $\mathcal{F}_{Channel}$ with message m_7 in the same round. The ensemble is $\text{EXEC}_{\mathcal{F}_{VC},\mathcal{S},\mathcal{E}} := \{m_3[\tau+1]\} \cup \text{obsSet}(m_7,\mathcal{F}_{Channel},\tau+2)$

2. U_i honest, U_{i+1} honest.

Real world: After U_i performs either SETUP or CREATE_STATE, it sends m_3 to U_{i+1} in the current round τ . U_{i+1} performs CHECK_STATE and sends m_4 to \mathcal{E} in round $\tau+1$. Iff \mathcal{E} replies with m_5 , U_{i+1} , U_{i+1} replies with m_6 . U_i receives this in round $\tau+2$, performs CHECK_SIG and sends m_7 to $\mathcal{F}_{Channel}$. U_{i+1} expects the message m_8 in round $\tau+2+t_{\rm u}$ and will then send m_9 to \mathcal{E} . Afterwards it continues with either CREATE_STATE or FINALIZE. The ensemble is EXEC $_{\Pi,A,\mathcal{E}}$:= $\{m_4[\tau+1], m_9[\tau+2+t_{\rm u}]\} \cup {\rm obsSet}(m_7, \mathcal{F}_{Channel}, \tau+2)$

Ideal world: After \mathcal{F}_{VC} performs either SETUP or is invoked by itself (in step Open.13) or by the simulator (in step process.6) in the current round τ , \mathcal{F}_{VC} perform the procedure Open. This behaves exactly like CREATE_STATE, CHECK_STATE and CHECK_SIG. However, since every object is created by \mathcal{F}_{VC} , the checks are omitted. The procedure Open outputs the messages m_4 in round $\tau+1$ and iff \mathcal{E} replies with m_5 , calls $\mathcal{F}_{Channel}$ with m_7 in $\tau+2$. Finally, if m_8 is received in round $\tau+2+t_{\rm u}$, outputs m_9 to \mathcal{E} . The ensemble is $\mathrm{EXEC}_{\mathcal{F}_{VC},\mathcal{S},\mathcal{E}}:=\{m_4[\tau+1],m_9[\tau+2+t_{\rm u}]\}\cup \mathrm{obsSet}(m_7,\mathcal{F}_{Channel},\tau+2)$

3. U_i corrupted, U_{i+1} honest.

Real world: After U_{i+1} receives the message m_3 from U_i , it performs CHECK_STATE and sends m_4 to $\mathcal E$ in the current round τ . Iff $\mathcal E$ replies with m_5 , U_{i+1} sends m_6 to U_i . If U_{i+1} receives the message m_8 from $\mathcal F_{Channel}$ in round $\tau+1+t_{\rm u}$, it sends m_9 to $\mathcal E$. The ensemble is ${\rm EXEC}_{\Pi,\mathcal A,\mathcal E}:=\{m_4[\tau],m_6[\tau+1],m_9[\tau+1+t_{\rm u}]\}$

Ideal world: After the simulator receives m_3 from U_i , it performs CHECK_STATE together with \mathcal{F}_{VC} and \mathcal{F}_{VC} sends m_4 to \mathcal{E} . Iff \mathcal{E} replies with m_5 , \mathcal{F}_{VC} asks the simulator to send m_6 to U_i . All of this happens in the current round τ . If the simulator receives m_8 in round $\tau + 1 + t_u$, it sends m_9 to \mathcal{E} . The ensemble is $\text{EXEC}_{\mathcal{F}_{VC},\mathcal{S},\mathcal{E}} := \{m_4[\tau], m_6[\tau+1], m_9[\tau+1+t_u]\}$

Note that we do not care about the case were both U_i and U_{i+1} are corrupted, because the environment is communicating with itself, which is trivially the same in the ideal and the real world. We see that for the setup and open phase in all three corruption cases, the execution ensembles of the ideal and the real world are identical, thereby proving Lemma 1.

Lemma 2. Let Σ be a EUF-CMA secure signature scheme. Then, the Finalize phase of protocol Π GUC-emulates the Finalize phase of functionality \mathcal{F}_{VC} .

Proof: Again, we consider the execution ensembles of the interaction between users U_n and U_0 for three different cases. We match the sequences and where they are used in the ideal and real world in Table VII. We define the following messages.

- $m_{10} := (\text{sid}, \text{pid}, \text{finalize}, \text{tx}^{\text{vc}}, \sigma_{U_n}(\text{tx}^{\text{vc}}))$
- $m_{11} := (ssid_L, POST, \overline{tx^{vc}})$

1. U_n honest, U_0 corrupted.

Real world: After performing FINALIZE in the current round τ , U_n sends m_{10} to U_0 , which $\mathcal E$ sees in $\tau+1$. The ensemble is $\mathrm{EXEC}_{\Pi,\mathcal A,\mathcal E}:=\{m_{10}[\tau+1]\}$

Ideal world: After either \mathcal{F}_{VC} or the simulator performs FINALIZE in the current round τ , the simulator sends m_{10} to U_0 , which \mathcal{E} sees in $\tau+1$. The ensemble is $\text{EXEC}_{\mathcal{F}_{VC}}$, $\mathcal{S},\mathcal{E}} := \{m_{10}[\tau+1]\}$

2. U_n honest, U_0 honest.

30

TABLE VII: Explanation of the sequence names used in Lemma 2 and where they can be found.

	Real World	Ideal World				Description
		U_n honest, U_0 corrupted	U_n honest, U_0 honest	U_n corrupted, U_0 honest		
FINALIZE	Prot.OpenVC.Open 8	IF.OpenVC.12 and Sim.Finalize.b or Sim.OpenVC.b 9	IF.OpenVC.12 or Sim.OpenVC.b 9, IF.VCOpen	n/a	m_{10}	Sends finalize message to U_0
CHECK_FINALIZE	Prot.Finalize 1-3	n/a	IF.Finalize 1,2,4 Sim.Finalize.a	Sim.Finalize.c IF.Finalize 1,3,4 Sim.Finalize.a	m_{11}	Checks if tx^{vc} is the same, if not, publishes it to ledger with m_{11} .

Real world: After performing FINALIZE in the current round τ , U_n sends m_{10} to U_0 . In the meantime, user U_0 performs CHECK_FINALIZE and should it not receive a correct message m_{10} in the correct round, will send m_{11} to \mathcal{G}_{Ledger} in round τ' . The ensemble is $\mathrm{EXEC}_{\Pi,\mathcal{A},\mathcal{E}}:=\mathrm{obsSet}(m_{11},\mathcal{G}_{Ledger},\tau')$

Ideal world: Either \mathcal{F}_{VC} or the simulator performs FINALIZE in the current round τ . In the meantime, functionality \mathcal{F}_{VC} performs CHECK_FINALIZE and will, if the checks in FINALIZE failed or it was performed in a incorrect round τ' , \mathcal{F}_{VC} will instruct the simulator to send m_{11} to \mathcal{G}_{Ledger} in rounds τ' . The ensemble is $\text{EXEC}_{\mathcal{F}_{VC}}$, \mathcal{S} , $\mathcal{E}} := \text{obsSet}(m_{11}, \mathcal{G}_{Ledger}, \tau')$

3. U_n corrupted, U_0 honest.

Real world: U_0 performs CHECK_FINALIZE and should it not receive a correct message m_{10} in the correct round, will send m_{11} to \mathcal{G}_{Ledger} in round τ' . The ensemble is $\text{EXEC}_{\Pi,\mathcal{A},\mathcal{E}} := \text{obsSet}(m_{11},\mathcal{G}_{Ledger},\tau')$

Ideal world: The simulator and \mathcal{F}_{VC} perform CHECK_FINALIZE and should the simulator not receive a correct message m_{10} in the correct round, \mathcal{F}_{VC} will instruct the simulator to send m_{11} to \mathcal{G}_{Ledger} in round τ' . The ensemble is $\mathrm{EXEC}_{\mathcal{F}_{VC},\mathcal{S},\mathcal{E}} := \mathrm{obsSet}(m_{11},\mathcal{G}_{Ledger},\tau')$

Lemma 3. Let Σ be a EUF-CMA secure signature scheme. Then, the Update phase of protocol Π GUC-emulates the Update phase of functionality \mathcal{F}_{VC} .

Proof: Trivially, this the update phase is the same, as the pre-update messages are simply forwarded to $\mathcal{F}_{Channel}$ in both the real and the ideal world.

Lemma 4. Let Σ be a EUF-CMA secure signature scheme. Then, the Close phase of protocol Π GUC-emulates the Close phase of functionality \mathcal{F}_{VC} .

Proof:

Again, we consider the execution ensembles of the interaction between users U_{i+1} and U_i for three different cases. We match the sequences and where they are used in the ideal and real world in Table VIII. We define the following messages.

- $m_{12} := (\mathtt{sid}, \mathtt{pid}, \mathtt{close-req}, \vec{\theta}'_{i-1}, \mathsf{tx}''_{i-1}, \sigma_{U_i}(\mathsf{tx}''_{i-1}))$
- $m_{13} := (\text{sid}, \text{pid}, \text{CLOSE}, \alpha_i')$
- $m_{14} := (sid, pid, CLOSE-ACCEPT)$

- ullet $m_{15}:=(exttt{ssid}_C, exttt{UPDATE},\overline{\gamma_i}. exttt{id},ec{ heta_i'})$
- $m_{16} := (\text{ssid}_C, \text{UPDATED}, \overline{\gamma_i}.\text{id}, \overrightarrow{\theta_i'})$
- $m_{17} := (\text{sid}, \text{pid}, \text{CLOSED})$ or, if sent by the sender, $m_{17} := (\text{sid}, \text{pid}, \text{VC-CLOSED})$

1. U_{i+1} honest, U_i corrupted.

Real world: After U_{i+1} performs either SHUTDOWN or alternatively PROCEED_CLOSE, it sends m_{12} to U_i in the current round τ . The environment $\mathcal E$ controls $\mathcal A$ and therefore U_i and will see m_{12} in round $\tau+1$. The ensemble is $\mathrm{EXEC}_{\Pi,\mathcal A,\mathcal E}:=\{m_{12}[\tau+1]\}$

Ideal world: After \mathcal{F}_{VC} performs either SHUTDOWN or simulator performs PROCEED_CLOSE, the simulator sends m_{12} to U_i in the current round τ . \mathcal{E} will see m_{12} in round $\tau+1$. The ensemble is $\mathrm{EXEC}_{\mathcal{F}_{VC},\mathcal{S},\mathcal{E}}:=\{m_{12}[\tau+1]\}$

2. U_{i+1} honest, U_i honest.

Real world: After U_{i+1} performs either SHUTDOWN or alternatively PROCEED_CLOSE, it sends m_{12} to U_i in the current round τ . U_i receives this message in $\tau+1$ and carries out CLOSE, sending m_{13} to $\mathcal E$ in $\tau+1$ and, upon m_{14} in $\tau+1$, sends m_{15} in $\tau+1$ to $\mathcal F_{Channel}$. After a successful update (m_{16} is received), U_i sends m_{17} to $\mathcal E$ in $\tau+1+t_{\rm u}$ and continues with U_{i-1} , if it exists. The ensemble is ${\rm EXEC}_{\Pi,\mathcal A,\mathcal E}:=\{m_{13}[\tau+1],m_{17}[\tau+1+t_{\rm u}]\}\cup {\rm obsSet}(m_{15},\tau+1,\mathcal F_{Channel}).$

Ideal world: After \mathcal{F}_{VC} performs either SHUTDOWN or is invoked by itself (in step Close.12) or by the simulator (in step b.19 and then IF.Continue-Close) in the current round τ , \mathcal{F}_{VC} perform the procedure Close. This behaves exactly like CLOSE and PROCEED_CLOSE. However, since every object is created by \mathcal{F}_{VC} , the checks are omitted. The procedure Close outputs the messages m_{13} in round $\tau+1$ and iff \mathcal{E} replies with m_{14} , calls $\mathcal{F}_{Channel}$ with m_{15} in $\tau+1$. Finally, if m_{16} is received in round $\tau+1+t_{\rm u}$, outputs m_{17} to \mathcal{E} and continues for U_{i-1} , if it exists. The ensemble is $\mathrm{EXEC}_{\mathcal{F}_{VC}}$, $\mathcal{S}_{\mathcal{E}}$:= $\{m_{13}[\tau+1], m_{17}[\tau+1+t_{\rm u}]\} \cup \mathrm{obsSet}(m_{15}, \tau+1, \mathcal{F}_{Channel})$

3. U_{i+1} corrupted, U_i honest.

Real world: After U_i receives the message m_{12} from U_{i+1} in round τ , it performs CLOSE and sends m_{13} to $\mathcal E$ in τ . Iff $\mathcal E$ replies with m_{14} in the same round, U_i sends m_{15} to $\mathcal F_{Channel}$ in τ . After receiving m_{16} in $\tau + t_{\rm u}$, performs PROCEED_CLOSE, sending m_{17} to $\mathcal E$ and continues with U_{i-1} , if it exists. The ensemble is ${\rm EXEC}_{\Pi,\mathcal A,\mathcal E}:=\{m_{13}[\tau],m_{17}[\tau+t_{\rm u}]\}\cup {\rm obsSet}(m_{15},\tau,\mathcal F_{Channel}).$

Ideal world: After the S receives m_{12} from U_{i+1} in round τ , performs the steps CLOSE, sending m_{13} to $\mathcal E$ in τ . Iff $\mathcal E$ replies with m_{14} in the same round, $\mathcal S$ sends m_{15}

TABLE VIII: Explanation of the sequence names used in Lemma 4 and where they can be found.

	Real World		Ideal World		Output	Description
		U_{i+1} honest, U_i corrupted	U_{i+1} honest, U_i honest	U_{i+1} corrupted, U_i honest		
SHUTDOWN	Prot.CloseVC.Shutdown 1-8	IF.CloseVC.Start 1-3,5, Sim.CloseVC.a 1-8	IF.CloseVC.Start 1-4	n/a	m_{12}	Shutdown starts with U_n , creates objects, contacts next user
CLOSE	Prot.Close VC.Close 1-14	n/a	IF.CloseVC.Close 1-10	Sim.CloseVC.b 1-12	$m_{13}, \\ m_{15}$	Checks if objects in m_{12} are correct, sends m_{13} to \mathcal{E} and on m_{14} , sends m_{15} to $\mathcal{F}_{Channel}$
PROCEED_CLOSE	Prot.Close VC.Close 15-18	IF.CloseVC.Close 11,12, Sim.CloseVC.a	IF.CloseVC.Close 11,12	Sim.CloseVC.b 13,14, IF.CloseVC.Replace, Sim.CloseVC.B 14-20	m_{17}	On m_{16} , sends m_{17} to \mathcal{E} and continues with next user (if exists).

to $\mathcal{F}_{Channel}$ in τ . After receiving m_{16} in $\tau + t_{\rm u}$, \mathcal{S} performs PROCEED_CLOSE together with \mathcal{F}_{VC} , sending m_{17} to \mathcal{E} and continues for U_{i-1} , if it exists. The ensemble is ${\tt EXEC}_{\mathcal{F}_{VC}}, \mathcal{S}, \mathcal{E} := \{m_{13}[\tau], m_{17}[\tau + t_{\rm u}]\} \cup {\tt obsSet}(m_{15}, \tau, \mathcal{F}_{Channel})$.

Lemma 5. Let Σ be a EUF-CMA secure signature scheme. Then, the Emergency-Offload phase of protocol Π GUC-emulates the Emergency-Offload phase of functionality \mathcal{F}_{VC} .

Proof:

Again, we consider the execution ensembles, but now only for an honest U_0 . We use message $m_{11} := (\text{ssid}_L, \text{POST}, \overline{\text{tx}^{\text{vc}}})$ from before.

Real world: An honest U_0 checks every round and each of its VCs (with a certain pid), if the VC has already been closed, see Prot.EmergencyOffload 1-4. If it has not within a certain round τ , U_0 sends m_{11} to \mathcal{G}_{Ledger} in τ . The ensemble is $\text{EXEC}_{\Pi,\mathcal{A},\mathcal{E}} := \text{obsSet}(m_{11},\mathcal{G}_{Ledger},\tau)$.

Ideal world: \mathcal{F}_{VC} checks every round and every VC (with a certain pid), if the VC has already been closed. If it has not within a certain round τ , \mathcal{F}_{VC} instructs \mathcal{S} to send m_{11} to \mathcal{G}_{Ledger} , see IF.EmergencyOffload 1-4 and Sim.Finalize.a. The ensemble is $EXEC_{\mathcal{F}_{VC}}$, \mathcal{S} , \mathcal{E} := obsSet $(m_{11}, \mathcal{G}_{Ledger}, \tau)$.

Lemma 6. Let Σ be a EUF-CMA secure signature scheme. Then, the Respond phase of protocol Π GUC-emulates the Respond phase of functionality \mathcal{F}_{VC} .

Proof: Again, we consider the execution ensembles. This time only for the case were a user U_i is honest, however we distinguish between the case of revoke and force-pay. We match the sequences and where they are used in the ideal and real world in Table IX. We define the following messages.

- $m_{18} := (\operatorname{ssid}_C, \operatorname{CLOSE}, \overline{\gamma_i}.\operatorname{id})$
- $m_{19} := (\text{ssid}_L, \text{POST}, \overline{\mathsf{tx}_i^r})$
- $m_{20} := (\text{sid}, \text{pid}, \text{REVOKED})$
- $m_{21} := (\operatorname{ssid}_L, \operatorname{POST}, \operatorname{tx}_{i-1}^{\operatorname{p}})$
- $m_{22} := (sid, pid, FORCE-PAY)$

U_i honest, revoke.

Real world: In every round τ , U_i performs RESPOND, which provides a decision on whether or not to do the following.

If yes, U_i performs REVOKE, which results in message m_{18} to $\mathcal{F}_{Channel}$ in round τ . If the channel that is sent in m_{18} is closed, U_i sends m_{19} to \mathcal{G}_{Ledger} in round $\tau + t_c + \Delta$. Finally, if the transaction sent in m_{19} appears on \mathcal{L} in $\tau + t_c + 2\Delta$, U_i sends m_{20} to \mathcal{E} . The ensemble is $\text{EXEC}_{\Pi,\mathcal{A},\mathcal{E}} := \{m_{20}[\tau + t_c + 2\Delta]\} \cup \text{obsSet}(m_{18},\mathcal{F}_{Channel},\tau) \cup \text{obsSet}(m_{19},\mathcal{G}_{Ledger},\tau + t_c + \Delta)$

Ideal world: In every round τ , \mathcal{F}_{VC} performs RESPOND, which provides a decision on whether or not to do the following. If yes, \mathcal{F}_{VC} instructs the simulator to perform REVOKE, which results in the message m_{18} to $\mathcal{F}_{Channel}$ in round τ . If the channel that is sent in m_{18} is closed, the simulator sends m_{19} to \mathcal{G}_{Ledger} in round $\tau + t_{\rm c} + \Delta$. Finally, if the transaction sent in m_{19} appears on \mathcal{L} , \mathcal{F}_{VC} sends m_{20} to \mathcal{E} . The ensemble is ${\rm EXEC}_{\mathcal{F}_{VC},\mathcal{S},\mathcal{E}} := \{m_{20}[\tau + t_{\rm c} + 2\Delta]\} \cup {\rm obsSet}(m_{18},\mathcal{F}_{Channel},\tau) \cup {\rm obsSet}(m_{19},\mathcal{G}_{Ledger},\tau + t_{\rm c} + \Delta)$

U_i honest, force-pay.

Real world: In every round τ , U_i performs RESPOND, which provides a decision on whether or not to do the following. If yes, U_i performs FORCE_PAY, which results in the messages m_{21} to \mathcal{G}_{Ledger} in round τ and, if the transaction sent in m_{21} appears on \mathcal{L} , the message m_{22} to \mathcal{E} in round $\tau + \Delta$. The ensemble is $\mathrm{EXEC}_{\Pi,\mathcal{A},\mathcal{E}} := \{m_{22}[\tau + \Delta]\} \cup \mathrm{obsSet}(m_{21},\mathcal{G}_{Ledger},\tau)$

Ideal world: In every round τ , \mathcal{F}_{VC} performs RESPOND, which provides a decision on whether or not to do the following. If yes, \mathcal{F}_{VC} instructs the simulator to perform FORCE_PAY, which results in the messages m_{21} to \mathcal{G}_{Ledger} in round τ and, if the transaction sent in m_{21} appears on \mathcal{L} , the message m_{22} to \mathcal{E} in round $\tau + \Delta$. The ensemble is $\mathrm{EXEC}_{\mathcal{F}_{VC},\mathcal{S},\mathcal{E}} := \{m_{22}[\tau + \Delta]\} \cup \mathrm{obsSet}(m_{21},\mathcal{G}_{Ledger},\tau)$

Thereom 1. (again) Let Σ be an EUF-CMA secure signature scheme. Then, for functionalities \mathcal{G}_{Ledger} , \mathcal{G}_{clock} , \mathcal{F}_{GDC} , $\mathcal{F}_{Channel}$ and for any ledger delay $\Delta \in \mathbb{N}$, the protocol Π UC-realizes the ideal functionality \mathcal{F}_{VC} .

This theorem follows directly from Lemma 1, 2, 3, 4, 5 and Lemma 6.

6. Discussion on security and privacy goals

We state our security and privacy goals informally in Section V-A. In this section we formally define these goals

TABLE IX: Explanation of the sequence names used in Lemma 6 and where they can be found.

	Real World	Ideal World	Output	Description
		U_i honest		
RESPOND	Prot.Respond	IF.Respond	n/a	Checks every round if response in order.
REVOKE	Prot.Respond.1	IF.Respond.Revoke Sim.Respond.1	$m_{18}, \\ m_{19}, \\ m_{20}$	Carries out the revokation.
FORCE_PAY	Prot.Respond.2	IF.Respond.Revoke Sim.Respond.2	$m_{21}, \\ m_{22}$	Carries out the force-pay.

as cryptographic games on top of the ideal functionality \mathcal{F}_{VC} described in Appendix F.3 and then show that \mathcal{F}_{VC} fulfills each goal. Due to the same assumptions and similarities in some of the security and privacy goals, parts of this section are taken verbatim from [9].

1) Assumptions: For the theorems in this section, we have the following assumptions: (i) stealth addresses achieve unlinkability and (ii) the used routing scheme (i.e., Sphinx extended with a per-hop payload) is a secure onion routing process.

Unlinkability of stealth addresses. Consider the following game. The challenger computes two pair of stealth addresses (A_0, B_0) and (A_1, B_1) . Moreover, the challenger picks a bit b and computes $P_b, R_b \leftarrow \mathsf{GenPk}(A_b, B_b)$. Finally, the challenger sends the tuples (A_0, B_0) , (A_1, B_1) and P_b, R_b to the adversary.

Additionally, the adversary has access to an oracle that upon being queried, it returns P_h^* , R_h^* to the adversary.

We say that the adversary wins the game if it correctly guesses the bit b chosen by the challenger.

Definition 2 (Unlinkability of Stealth Addresses). We say that a stealth addresses scheme achieves unlinkability if for all PPT adversary \mathcal{A} , the adversary wins the aforementioned game with probability at most $1/2+\epsilon$, where ϵ denotes a negligible value.

Secure onion routing process. We say that an onion routing process is secure, if it realizes the ideal functionality defined in [13]. Sphinx [16], for instance, is a realization of this. We use it in Donner, extended with a per-hop payload (see also Section V-B).

2) Balance security: Given a path channelList := $\gamma_0, \dots, \gamma_{n-1}$ and given a user U such that γ_i .right = U and γ_{i+1} .left = U, we say that the balance of U in the path is **PathBalance** $(U) := \gamma_i$.balance $(U) + \gamma_{i+1}$.balance(U). Intuitively then, we say that a virtual channel (VC) protocol achieves balance security if the **PathBalance**(U) for each honest intermediary U does not decrease..

Formally, consider the following game. The adversary selects a channelList, a transaction tx^in , a virtual channel capacity α and a channel lifetime T such that the output tx^in .output[0] holds at least $\alpha + n \cdot \epsilon$ coins, where n is the length of the path defined in channelList. The adversary sends the tuple (channelList, tx^in , α , T) to the challenger.

The challenger sets sid and pid to two random identifiers. Then, the challenger simulates opening a VC from the OpenVC phase on input (sid, pid, SETUP, channelList,

 $\operatorname{tx^{in}}$, α , T, $\overline{\gamma_0}$). Every time a corrupted user U_i needs to be contacted, the challenger forwards the query to the attacker and waits for the corresponding answer, thereby giving the attacker the opportunity to stop opening and trigger the offload and thereby refunding the collateral or let them be successful. If the opening was successful, an attacker can instruct the simulator to either perform updates, honestly close the VC or do nothing. In the case of an honest closure, the queries to corrupted users are forwarded to the attacker, who again can let the closure be successful or force an offload.

We say that the adversary wins the game if there exists an honest intermediate user U, such that $\mathbf{PathBalance}(U)$ is lower after the VC execution.

Definition 3 (Balance security). We say that a VC protocol achieves balance security if for every PPT adversary \mathcal{A} , the adversary wins the aforementioned game with negligible probability.

Theorem 2 (Donner achieves balance security). *Donner virtual channel executions achieve balance security as defined in Definition 3.*

Proof: Assume that an adversary exists, can win the balance security game. This means, that after the balance security game, there exists an honest intermediate user U, such **PathBalance**(U) is lower after the VC execution.

An intermediary U_i potentially has coins locked up in the state stored in $\mathcal{F}_{Channel}$ with its left neighbor U_{i-1} and its right neighbor U_{i+1} . Depending on if and where an adversary potentially disrupts the VC execution there are amount locked up differs. We analyze below all different cases and show that no honest intermediary U_i exists, such that **PathBalance** (U_i) is lower after the execution.

- 1. The adversary disrupts the VC execution before it reaches U_i . In this case, U_i has no coins locked up and therefore the balance does not change.
- 2. The adversary disrupts the VC execution after U_i and U_{i-1} have updated their channel for opening. In this case, U_{i-1} has a non-negative amount of coins locked up with U_i . Regardless of the outcome, the balance of U_i can only increase or stay the same, since the locked up coins come from U_{i-1} .
- 3. The adversary disrupts the VC execution after U_i and U_{i+1} have updated their channel for opening. In this case, U_{i-1} has a non-negative amount α_{i-1} of coins locked up with U_i . U_i has the same amount (minus a fee) α_i locked up with U_{i+1} .
- 4. The adversary disrupts the VC execution after U_i and

 U_{i+1} have updated their channel for closing. In this case, U_{i-1} has a non-negative amount α_{i-1} of coins locked up with U_i . U_i has the smaller amount α_i' locked up with U_{i+1} .

5. The adversary disrupts the VC execution after U_i and U_{i+1} have updated their channel for closing. In this case, U_{i-1} has a non-negative amount α'_{i-1} of coins locked up with U_i . U_i has the same amount (minus a fee) α'_i locked up with U_{i+1} .

To sum up, in all cases the money that U_i locks up U_{i+1} is always either the same or less than what U_{i-1} locks up with U_i . Now in each of these five cases, there are two possible things that can happen. Either $\mathsf{tx^{vc}}$ is posted before $T - 3\Delta - t_c$ or it is not. In the former case, \mathcal{F}_{VC} ensures with the Respond phase, that U_i is refunding itself, thereby keeping a neutral path balance. In the case that $\mathsf{tx^{vc}}$ is not posted before $T - 3\Delta - t_c$, U_i always gets the collateral from U_{i-1} via the Respond phase of \mathcal{F}_{VC} , keeping either a neutral or positive path balance.

3) Endpoint security: Intuitively, a VC protocol achieves endpoint security, if the endpoints can either enforce their VC balance on-chain, or, they are compensated with an amount that is at least as large as their VC balance within an agreed upon time. More concretely in our construction, we ensure that the sender can always enforce its VC balance on-chain. For the receiver, we ensure that either the sender puts the VC funding on-chain (allowing the receiver to enforce its balance) or, it gets the full capacity of the VC after the life time T. We extend our definition of $\mathbf{PathBalance}(U)$ for the sender U_0 and the receiver U_n . For each endpoint, this is the balance that it holds in the VC, if the VC is offloaded or 0, if the VC is not offloaded, plus its respective balance in its channel with its direct neighbor on the path.

Formally, consider the following game. The adversary selects a channelList, a transaction $\mathsf{tx}^\mathsf{in},$ a virtual channel capacity α and a channel lifetime T, such that the output of $\mathsf{tx}^\mathsf{in}.\mathsf{output}[0]$ holds at least $\alpha+n\cdot\epsilon$ coins, where n is the length of the path defined in channelList. The adversary sends the tuple (channelList, $\mathsf{tx}^\mathsf{in},\alpha,T)$ to the challenger.

The challenger sets sid and to two pid random identifiers. Then, the challenger simulates opening a VC from the OpenVC phase on input (sid, pid, SETUP, channelList, tx^{in} , α , T, $\overline{\gamma_0}$). time that a corrupted user U_i needs to be contacted, the challenger forwards the query to the attacker and waits for the corresponding answer, thereby giving the attacker the opportunity to stop opening and trigger the offload and thereby refunding the collateral or let them be successful. If the opening was successful, an attacker can instruct the simulator to either perform updates, honestly close the VC or do nothing. In the case of an honest closure, the queries to corrupted users are forwarded to the attacker, who again can let the closure be successful or force an offload.

Define x_{U_0} and x_{U_n} as the latest balance of the sender and receiver in the VC, respectively. We say that the adversary wins the game if for an honest sender $\operatorname{\textbf{PathBalance}}(U_0)$ is lower (by an amount greater than the combined fees $(n-1)\cdot$ fee) after the VC execution or if for an honest receiver, $\operatorname{\textbf{PathBalance}}(U_n)$ is lower after T, compared balance with their respective neighbors before the VC execution plus x_{U_0} or x_{U_n} , respectively.

Definition 4 (Endpoint security). We say a VC protocol achieves endpoint security if for every PPT adversary \mathcal{A} , the adversary wins the aforementioned game with negligible probability.

Theorem 3 (Donner achieves endpoint security). *Donner virtual channel executions achieve endpoint security as defined in Definition 4.*

Proof: For an honest sender, there are two possible scenarios. Either, \mathcal{F}_{VC} has updated (or registered an update via \mathcal{S} in) the channel between U_0 and U_1 to exactly the final balance α_i' (= x_{U_0} minus fees) in the CloseVC phase before the round $T-3\Delta-t_{\rm c}$. Or, if not, \mathcal{F}_{VC} has instructed the simulator to publish ${\sf tx}^{\sf vc}$, allowing the balance to be enforcable on-chain. In both cases, **PathBalance**(U_0) is not lower than its initial balance with U_1 plus x_{U_0} minus the sum of all fees (n-1) · fee.

For an honest receiver, there are also two possible scenarios. Either, the VC was offloaded, allowing U_n to enforce its balance on-chain, or it is not. If VC is not offloaded, U_n either gets the full VC capacity, if the channel with U_{n-1} was not updated in the CloseVC phase or, its actual balance if it was updated in the CloseVC phase. The **PathBalance** (U_n) is therefore not lower.

4) Reliability: Intuitively, we say that a VC protocol achieves reliability, if after successfully opening the VC, no (colluding) malicious intermediaries can force two honest endpoints to close or offload the virtual channel before the lifespan T of the VC expires. Note that in this intuition we write before T, when technically the offloading process has to be initiated some time before, i.e., at time $T-3\Delta-t_{\rm c}$.

Formally, consider the following game. The adversary selects a channelList, a transaction tx^in , a virtual channel capacity α and a channel lifetime T, such that the output of tx^in .output[0] holds at least $\alpha + n \cdot \epsilon$ coins, where n is the length of the path defined in channelList. The adversary sends the tuple (channelList, $\mathsf{tx}^\mathsf{in}, \alpha, T$) to the challenger.

The challenger sets sid and pid to two random identifiers. Then, the challenger simulates opening a VC from the OpenVC phase on input (sid, pid, SETUP, channelList, tx^{in} , α , T, $\overline{\gamma_0}$). Every time that a corrupted user U_i needs to be contacted, the challenger forwards the query to the attacker and waits for the corresponding answer, thereby giving the attacker the opportunity to stop opening and trigger the offload and thereby refunding the collateral or let them be successful. If the opening was successful, an attacker can instruct the simulator to either perform updates, honestly close the VC or do nothing. In the case of an honest closure, the queries to corrupted users are forwarded to the attacker, who again can let the closure be successful or force an offload.

We say that the adversary wins the game if after successfully opening the VC, i.e., the OpenVC and Finalize phases are completed successfully, the VC is offloaded before $T-3\Delta-t_c$.

Definition 5 (Reliability). We say that a VC protocol achieves reliability if for every PPT adversary \mathcal{A} , the adversary wins the aforementioned game with negligible probability.

Theorem 4 (Donner achieves reliability). *Donner virtual channel executions achieve reliability as defined in Definition 5.*

Proof: This follows directly from \mathcal{F}_{VC} . Note that after a successful OpenVC and Finalize phase, the only way for a VC to be offloaded is if the close phase is not reaching the sender until time $T - 3\Delta - t_c$.

5) Endpoint anonymity: A VC protocol achieves endpoint anonymity, if it achieves sender anonymity and receiver anonymity. Intuitively, we say that a VC protocol achieves sender anonymity if an adversary controlling an intermediary node cannot distinguish the case where the sender is its left neighbor in the path from the case where the sender is separated by one (or more) intermediaries. For receiver anonymity, an intermediary has to be unable to distinguish that the right neighbor is the receiver from the case that the intermediary and the receiver are separated by one (or more) intermediaries.

A bit more formally, consider the following game. The adversary controls node U^* and selects two paths channelList₀ and channelList₁ that differ on the number of intermediary nodes between the sender and the adversary. In particular, channelList $_0$ is formed by U_1,U^*,U_2,U_3 whereas the path channelList₁ contains the users U_0, U_1, U^*, U_2 . Note that we force both queries to have the same path length to avoid a trivial distinguishability attack based on path length. Additionally, the adversary picks transaction tx^{in} , a VC capacity α as well as a channel life time T such that the output tx^{in} .output[0] holds at least $\alpha + n \cdot \epsilon$ coins, where n is the length of the path defined in channelList $_b$. Finally, the adversary sends two queries (channelList₀, tx^{in} , α , T) and (channelList₁, tx^{in} , α + fee, T) to the challenger. The challenger sets sid and pid to two random identifiers. Moreover, the challenger picks a bit b at random and simulates the OpenVC phase on input (sid, pid, SETUP, channelList_b, tx^{in} , α , T, $\overline{\gamma_0}$), followed by the Finalize, Update and CloseVC phases. Every time that the corrupted user U^* needs to be contacted, the challenger forwards the query to the attacker and waits for the corresponding answer.

We say that the adversary wins the game if it correctly guesses the bit b chosen by the challenger.

Definition 6 (Sender anonymity). We say that a VC protocol achieves sender anonymity if for every PPT adversary \mathcal{A} , the adversary wins the aforementioned game with probability at most $1/2 + \epsilon$, where ϵ denotes a negligible value.

Theorem 5 (Donner achieves sender anonymity). *Donner virtual channel executions achieve sender anonymity as defined in Definition 6.*

Proof: The message (sid,pid,open,tx^{vc},rList,onion_{i+1}, α_i , T, $\overline{\gamma_{i-1}}$, $\overline{\gamma_i}$, $\theta_{\epsilon_{i-1}}$, θ_{ϵ_i}) that \mathcal{F}_{VC} sends to the simulator in the OpenVC phase, is leaked to the adversary. By looking at $\overline{\gamma_{i-1}}$, $\overline{\gamma_i}$ and opening onion_{i+1}, U^* knows its neighbors U_1 and U_2 . We know that U^* cannot learn any additional information about the path from T, $\overline{\gamma_{i-1}}$ and $\overline{\gamma_i}$. Since the amount to be sent was increased fee for the path channelList₁, the amount α_i for U_i is identical for both cases. This leaves tx^{vc}, rList, $\theta_{\epsilon_{i-1}}$, θ_{ϵ_i} and onion_{i+1}. Let us

assume, that there exists an adversary that can break sender anonymity. There are two possible cases.

- 1. The adversary finds out by looking at tx^vc , rList, $\theta_{\epsilon_{i-1}}$ and θ_{ϵ_i} . By design, the adversary knows that outputs $\theta_{\epsilon_{i-1}}$ belongs to its left neighbor U_1 and θ_{ϵ_i} to itself. We defined that the output, that serves as input for tx^vc , has never been used and is unlinkable to the sender and check this in $\mathsf{checkTxIn}$. Looking at the outputs of tx^vc , the adversary knows to whom all but one output belongs. Since our adversary breaks the sender anonymity, it needs to be able to reconstruct, to whom this final output of tx^vc belongs observing rList. This contradicts our assumption of unlinkable stealth addresses.
- 2. The adversary finds out by looking at $onion_{i+1}$. The adversary controlling U^* is able to open $onion_{i+1}$ revealing U_2 , a message m and $onion_{i+2}$. Since our adversary breaks the sender anonymity, he has to be able to open $onion_{i+2}$ to reveal if U_2 is the receiver or not, thereby learning who is the sender. This contradicts our assumption of secure anonymous communication networks.

These two cases lead to the conclusion, that a PPT adversary that can win the sender anonymity game with a probability non-negligibly better than 1/2, can also break our assumptions of unlinkability of stealth addresses or secure anonymous communication networks. Note that the both receiver anonymity and its proof are analogous to the sender anonymity.

6) Path privacy: Intuitively, we say that a VC protocol achieves path privacy if an adversary controlling an intermediary node does not know what other nodes are part of the path other than its own neighbors.

A bit more formally, consider the following game. The adversary controls node U^* and selects two paths channelList₀ and channelList₁ that differ on the nodes other than the adversary neighbors. In particular, the path channelList₀ is formed by U_0, U_1, U^*, U_2, U_3 whereas the path channelList₁ contains the users $U_0', U_1, U^*, U_2, U_3'$. Note that we force both queries to have the same path length to avoid a trivial distinguishability attack based on path length. Further note that we force that in both paths, the adversary has the same neighbors as otherwise there exists a trivial distinguishability attack based on what neighbors are used in each case.

Additionally, the adversary picks transaction tx^in , a VC capacity α as well as a life time T such that the output $\mathsf{tx}^\mathsf{in}.\mathsf{output}[0]$ holds at least $\alpha+n\cdot\epsilon$ coins. Finally, the adversary sends two queries (channelList $_0,\mathsf{tx}^\mathsf{in},\alpha,T)$ and (channelList $_1,\mathsf{tx}^\mathsf{in},\alpha,T)$ to the challenger.

The challenger sets sid and pid to two random identifiers. Moreover, the challenger picks a bit b at random and simulates the setup and open phases on input (sid, pid, SETUP, channelList $_b$, txⁱⁿ, α , T, $\overline{\gamma_0}$). Every time that the corrupted user U^* needs to be contacted, the challenger forwards the query to the attacker and waits for the corresponding answer.

We say that the adversary wins the game if it correctly guesses the bit b chosen by the challenger.

Definition 7 (Path privacy). We say that a VC protocol achieves path privacy if for every PPT adversary A, the

adversary wins the aforementioned game with probability at most $1/2 + \epsilon$, where ϵ denotes a negligible value.

Theorem 6 (Donner achieves path privacy). *Donner virtual channel executions achieve path privacy as defined in Definition* 7.

Proof: As this proof is analogous to the proof for sender privacy, refer to that proof and reiterate the idea here. Again, the simulator leaks the same message $(sid, pid, open, tx^{vc}, rList, onion_{i+1}, \alpha_i, T, \overline{\gamma_{i-1}}, \overline{\gamma_i}, \theta_{\epsilon_{i-1}}, \theta_{\epsilon_i})$ to the adversary. Again, the adversary can find out the correct bit b by looking at (i) tx^{vc} and rList or (ii) at $onion_{i+1}$. If there exists an adversary that breaks the path privacy of Donner, then it also can be used to break (i) unlinkability of stealth addresses or (ii) secure anonymous communication networks.

7) Value privacy: Intuitively, a VC protocol achieves value privacy, if no intermediaries gains information about the VC payments of two honest endpoints other than the opening and closing balances of each endpoint. In particular, no intermediary learns about number of transactions being exchanged and their amount. Formally, consider the following game. The adversary selects a channelList, a transaction tx^{in} , a virtual channel capacity α and a channel lifetime T such that the output tx^{in} output tx^{in} output tx^{in} holds at least tx^{in} or is the length of the path defined in channelList. The adversary sends the tuple (channelList, tx^{in} , tx^{in

The challenger sets sid and pid to random identifiers and simulates the opening of the virtual channel for the given parameters, forwarding queries that a corrupted intermediary would receive to the adversary. After the VC has been opened successfully, we denote the current round in the simulation as τ the challengers asks the adversary to select two list of payments p_0 and p_1 with a length in range [0, k], containing VC payments between the endpoints and their order. k denotes the maximum number of transactions that are possible within the time period between τ and when the VC needs to be honestly closed. The adversary can select arbitrary payments in an arbitrary direction with an amount between 0 and the balance of the respective sending user at the time the payment is performed. Additionally, performing either list of payments has to result in the same end balance, to avoid trivial distinction by looking at the final balance. That is, U_0 's final balance is $\alpha - \alpha'$ and U_n 's final balance is α' , with $0 \le \alpha' \le \alpha$. The adversary sends p_0 and p_1 to the challenger.

The challenger picks a random bit $b \in \{0,1\}$, and then performs the payments specified in p_b . After the payments, the challenger initiates the honest closing such, that if successful, the closing will be completed 1 round before $T-t_{\rm c}-3\Delta$, forwarding queries to corrupted intermediaries again to the adversary. This gives the chance to the adversary, to let either VC close honestly or force to offload.

We say that an adversary wins the game, if it correctly guesses the bit b chosen by the challenger.

Definition 8 (Value privacy). We say that a VC protocol achieves path value if for every PPT adversary \mathcal{A} , the adversary wins the aforementioned game with probability at most $1/2+\epsilon$, where ϵ denotes a negligible value.

Theorem 7 (Donner achieves path privacy). *Donner virtual channel executions achieve value privacy as defined in Definition* 8.

Proof: This property follows directly from \mathcal{F}_{VC} and $\mathcal{F}_{Channel}$. The only information regarding the VC updates are sent by either VC endpoint to \mathcal{F}_{VC} (in the Update phase) and forwarded to $\mathcal{F}_{Channel}$, other than that, the two simulations of the challenger are identical. The adversary sees only the messages that the challenger forwards to the corrupted intermediaries, which means that the adversary knows neither about the content nor the existence of these VC update messages in both scenarios. Additionally, the functionality $\mathcal{F}_{Channel}$ does not expose the internal state of a channel to anyone but the two users of it, in the case of the VC, the two endpoints.

The adversary has two options, either letting the VC close honestly or, forcing the VC to offload. In the former case, the adversary will see only the final balance α' being forwarded in the close request. In the latter case, the adversary will learn about the final balance in the VC, after it is offloaded and it is closed. It follows, that an adversary cannot guess b correctly with a probability better than $1/2 + \epsilon$, where ϵ denotes a negligible value.